Infrared light emitting diode, top view type SIR-568ST3F

The SIR-568ST3F has the response speed and luminous output necessary for image transmission in audio-visual applications. It can support almost all types of optical transmission through air, including audio and data transmission. The luminous output is 13 mW and the cutoff frequency is 50 MHz.

Applications

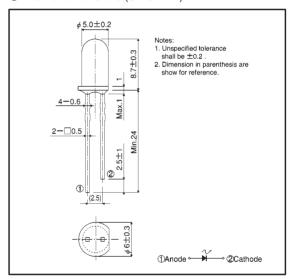
Transmission of images from a video cassette recorder to a television.

Transmission of audio signals between audio devices. High speed data transmission.

Features

- 1) High luminous output 13 mW.
- 2) Fast response is possible 50 MHz cutoff frequency.

External dimensions (Units: mm)



●Absolute maximum ratings (Ta = 25°C)

Parameter	Symbol	Limits	Unit
Forward current	le	100	mA
Reverse voltage	VR	4.0	V
Power dissipation	P□	230	mW
Pulse forward current	IFP*	1.0	Α
Operating temperature	Topr	-25~+85	Ĉ
Storage temperature	Tstg	-40~ + 85	Ĉ

^{*} Pulse width = 0.1 msec, duty ratio 1%

Sensors SIR-568ST3F

●Electrical and optical characteristics (Ta = 25°C)

Paramete	er	Symbol	Min.	Тур.	Max.	Unit	Conditions
Optical output		Po	_	13	_	mW	I==50mA
Emitting strength		lε	18	38	_	mW/sr	I==50mA
Forward voltage		VF	_	1.6	2.1	٧	I==50mA
Reverse current		lR	_	_	10	μΑ	V _R =2V
Peak light emitting wavelength		λp	_	850	_	nm	I=20mA
Spectral line half width		Δλ	_	40	_	nm	I==20mA
Half-viewing angle		<i>θ</i> 1/2	_	±13	_	deg	I==50mA
Response time	Rise time	tr	_	8.0	_	ns	I==50mA
	Fall time	tf	_	6.0	_	ns	I==50mA
Cut-off frequency	•	fc	_	50	_	MHz	I==30mA DC+20mA p-p

Electrical and optical characteristic curves

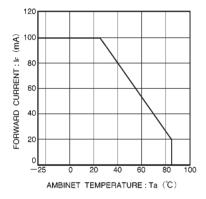


Fig. 1 Forward current falloff

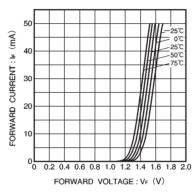


Fig. 2 Forward current vs. forward voltage

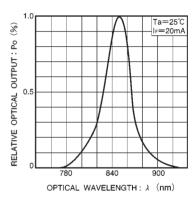


Fig. 3 Wavelength characteristics

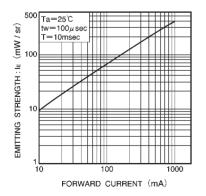


Fig. 4 Emitting strength vs. forward current

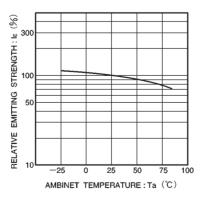


Fig. 5 Relative emitting strength vs. ambient temperature

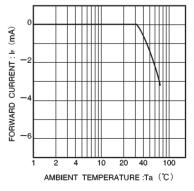


Fig. 6 Frequency characteristics

