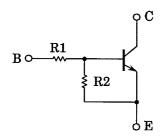
TOSHIBA Transistor Silicon NPN Epitaxial Type (PCT Process)

RN1507,RN1508,RN1509

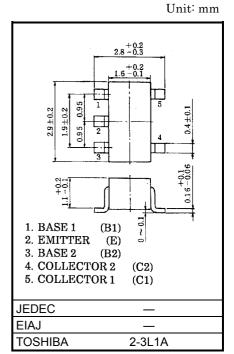
Switching, Inverter Circuit, Interface Circuit And Driver Circuit Applications

- Including two devices in SMV (super mini type with 5 leads)With built-in bias resistors
- Simplify circuit design
- Reduce a quantity of parts and manufacturing process
- Complementary to RN2507~RN2509

Equivalent Circuit and Bias Resister Values



Type No.	R1 (kΩ)	R2 (kΩ)
RN1907	10	47
RN1908	22	47
RN1909	47	22

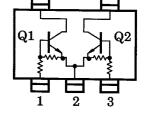


Weight: 0.014g

Equivalent Circuit (Top View)

Maximum Ratings (Ta = 25°C) (Q1, Q2 Common)

Characterist	Symbol	Rating	Unit		
Collector-base voltage	RN1507~1509	V_{CBO}	50	V	
Collector-emitter voltage	10010171309	V_{CEO}	50	٧	
	RN1507		6	V	
Emitter-base voltage	RN1508	V_{EBO}	7		
	RN1509		15		
Collector current		IC	100	mA	
Collector power dissipation	RN1507~1509	P _C *	300	mW	
Junction temperature	KN1307-1309	Tj	150	°C	
Storage temperature range		T _{stg}	-55~150	°C	



^{* :} Total rating

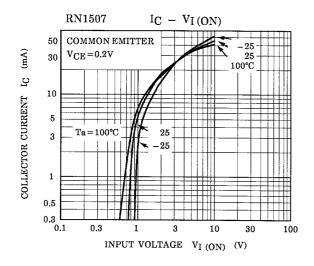


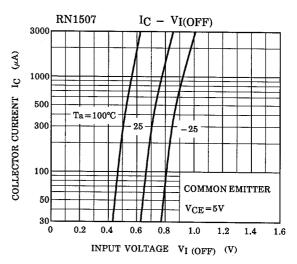
Electrical Characteristics (Ta = 25°C) (Q1, Q2 Common)

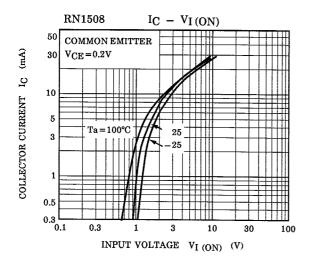
Characteristic		Symbol	Test Circuit	Test Condition	Min	Тур.	Max	Unit
Collector cut-off current	RN1507~1509	I _{CBO}	_	V _{CB} = 50V, I _E = 0	_	_	100	nA
	KN1507~1509	I _{CEO}		V _{CE} = 50V, I _B = 0	_	_	500	nA
	RN1507			V _{EB} = 6V, I _C = 0	0.081	-	0.15	
Emitter cut-off current	RN1508	I _{EBO}	_	V _{EB} = 7V, I _C = 0	0.078	_	0.145	mA
	RN1509			V _{EB} = 15V, I _C = 0	0.167	_	0.311	
	RN1507				80	_	_	
DC current gain	RN1508	h_{FE}	_	$ V_{CE} = 5V, I_{C} = 10mA$	80	_	_	
	RN1509				70	-	-	
Collector-emitter saturation voltage	RN1507~1509	V _{CE (sat)}	_	I _C = 5mA, I _B = 0.25mA	_	0.1	0.3	V
	RN1507				0.7		1.8	
Input voltage (ON)	RN1508	V _{I (ON)}	_	V _{CE} = 0.2V, I _C = 5mA	1.0	_	2.6	V
	RN1509				2.2	-	5.8	
	RN1507				0.5	_	1.0	
Input voltage (OFF)	RN1508	V _{I (OFF)}	_	$V_{CE} = 5V, I_{C} = 0.1mA$	0.6	_	1.16	V
	RN1509				1.5	_	2.6	
Transition frequency	RN1507~1509	f _T	_	V _{CE} = 10V, I _C = 5mA	_	250	_	MHz
Collector Output capacitance	RN1507~1509	C _{ob}	_	V _{CB} = 10V, I _E = 0, f = 1MHz	_	3	6	pF
	RN1507				7	10	13	
Input resistor	RN1508	R1	_		15.4	22	28.6	kΩ
	RN1509				32.9	47	61.1	
Resistor ratio	RN1507				0.191	0.213	0.232	
	RN1508	R1/R2	_		0.421	0.468	0.515	
	RN1509				1.92	2.14	2.35	

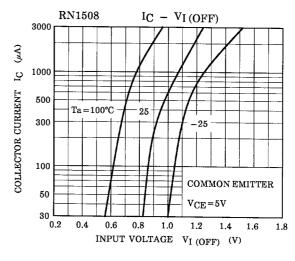
2

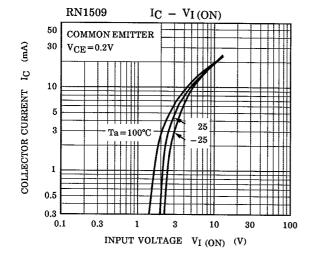
2001-06-07

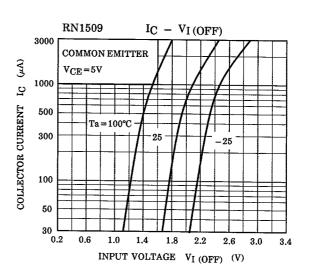




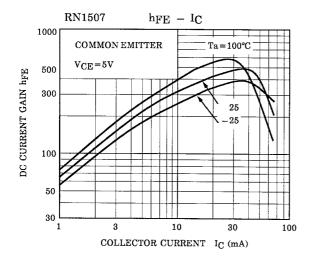


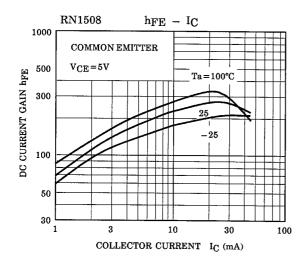


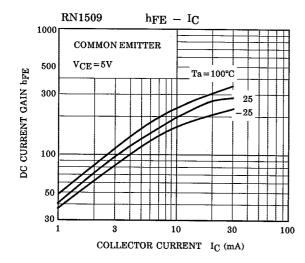




3







Type Name	Marking
RN1507	Type Name XH
RN1508	Type Name XI HHH
RN1509	Type Name X J

2001-06-07

5

RESTRICTIONS ON PRODUCT USE

000707EAA

- TOSHIBA is continually working to improve the quality and reliability of its products. Nevertheless, semiconductor devices in general can malfunction or fail due to their inherent electrical sensitivity and vulnerability to physical stress. It is the responsibility of the buyer, when utilizing TOSHIBA products, to comply with the standards of safety in making a safe design for the entire system, and to avoid situations in which a malfunction or failure of such TOSHIBA products could cause loss of human life, bodily injury or damage to property.
 In developing your designs, please ensure that TOSHIBA products are used within specified operating ranges as set forth in the most recent TOSHIBA products specifications. Also, please keep in mind the precautions and conditions set forth in the "Handling Guide for Semiconductor Devices," or "TOSHIBA Semiconductor Reliability Handbook" etc..
- The TOSHIBA products listed in this document are intended for usage in general electronics applications (computer, personal equipment, office equipment, measuring equipment, industrial robotics, domestic appliances, etc.). These TOSHIBA products are neither intended nor warranted for usage in equipment that requires extraordinarily high quality and/or reliability or a malfunction or failure of which may cause loss of human life or bodily injury ("Unintended Usage"). Unintended Usage include atomic energy control instruments, airplane or spaceship instruments, transportation instruments, traffic signal instruments, combustion control instruments, medical instruments, all types of safety devices, etc.. Unintended Usage of TOSHIBA products listed in this document shall be made at the customer's own risk.
- The information contained herein is presented only as a guide for the applications of our products. No
 responsibility is assumed by TOSHIBA CORPORATION for any infringements of intellectual property or other
 rights of the third parties which may result from its use. No license is granted by implication or otherwise under
 any intellectual property or other rights of TOSHIBA CORPORATION or others.
- The information contained herein is subject to change without notice.