

Schottky Barrier Diode

unit : mm

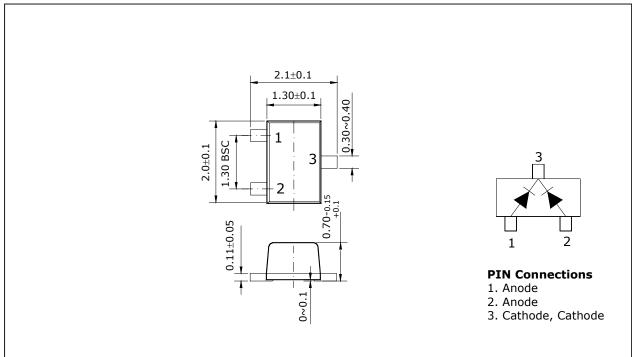
Features

- Low power rectified
- Silicon epitaxial type
- High reliability

Ordering Information

Type No. Marking		Package Code	
SDB310WKUF	DB8	SOT-323F	

Outline Dimensions



Absolute maximum ratings

Absolute maximum ratings			Ta=25 °C	
Characteristic	Symbol	Ratings	Unit	
Reverse voltage	V _R	30	V	
Repetitive peak forward current	I _{FRM} *	0.5	А	
Forward current	I _F	0.2	А	
Non-repetitive peak forward current(10ms)	I _{FSM}	2	А	
Power dissipation	P _D	150	mW	
Junction temperature	Tj	150	°C	
Storage temperature	T _{stg}	-55 ~ 150	°C	

* : $\delta = D/T = 0.33$ (T<1S)

* : Unit ratings. Total rating=Unit rating× 1.5

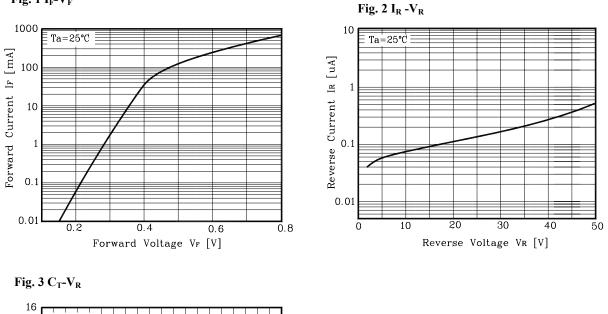
-T

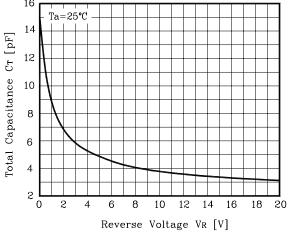
Electrical Characteristics

Electrical Characteristics Ta=25°						Га=25°С
Characteristic	Symbol	Test Condition	Min.	Тур.	Max.	Unit
Forward voltage 1	V _{F(1)}	I _F =10mA	-	-	0.4	V
Forward voltage 2	V _{F(2)}	I _F =30mA	-	-	0.5	V
Reverse current	I _R	V _R =30V	-	-	1	μA
Total capacitance	CT	V _R =1V, f=1MHz	-	-	10	pF
Reverse recovery time	t _{rr}	$I_{\text{F}}\text{=}~I_{\text{R}}\text{=}10\text{mA}\text{,}~I_{\text{RR}}\text{=}~1\text{mA}\text{,}~\text{R}_{\text{L}}\text{=}100\Omega$	-	-	5	ns

Electrical Characteristic Curves







These AUK products are intended for usage in general electronic equipments(Office and communication equipment, measuring equipment, domestic electrification, etc.).

Please make sure that you consult with us before you use these AUK products in equipments which require high quality and/or reliability, and in equipments which could have major impact to the welfare of human life(atomic energy control, airplane, spaceship, traffic signal, combustion central, all types of safety device, etc.).

AUK cannot accept liability to any damage which may occur in case these AUK products were used in the mentioned equipments without prior consultation with AUK.