

Micro Commercial Components

Micro Commercial Components 20736 Marilla Street Chatsworth CA 91311

Phone: (818) 701-4933 Fax: (818) 701-4939

PB305 THRU PB310

Features

- Mounting Hole For #6 Screw
- UL Recognized File # E165989
- Any Mounting Position
- Surge Rating Of 50 Amps
- Low Forward Voltage Drop
- Case Material:Molded Plastic. UL Flammability Classificatio Rating 94-0 and MSL Rating 1
- Lead Free Finish/RoHS Compliant (NOTE 1)("P" Suffix designates RoHS Compliant. See ordering information)

Maximum Ratings

Operating Temperature: -55°C to +125°C
 Storage Temperature: -55°C to +150°C

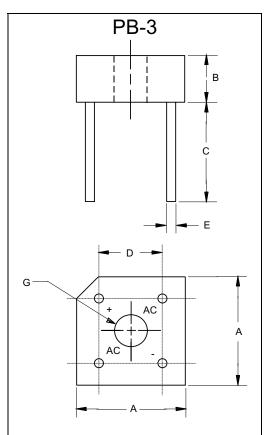
MCC Catalog Number	Device Marking	Maximum Recurrent Peak Reverse Voltage	Maximum RMS Voltage	Maximum DC Blocking Voltage
PB305	PB305	50V	35V	50V
PB31	PB31	100V	70V	100V
PB32	PB32	200V	140V	200V
PB34	PB34	400V	280V	400V
PB36	PB36	600V	420V	600V
PB38	PB38	800V	560V	800V
PB310	PB310	1000V	700V	1000V

Electrical Characteristics @ 25°C Unless Otherwise Specified

Average Forward Current	I _{F(AV)}	3.0A	$T_C = 50^{\circ}C$
Peak Forward Surge Current	I _{FSM}	50A	8.3ms, half sine
Maximum Forward Voltage Drop Per Element	V_{F}	1.2V	I_{FM} = 1.5A per element; T_J = 25°C
Maximum DC Reverse Current At Rated DC Blocking Voltage	I _R	10μA 1 mA	T _J = 25°C T _J = 100°C

Notes: 1. High Temperature Solder Exemption Applied, see EU Directive Annex Notes 7

3 Amp Single Phase Bridge Rectifier 50 to 1000 Volts

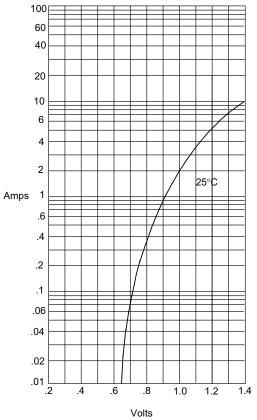


DIMENSIONS						
INCHES		MM				
MIN	MAX	MIN	MAX	NOTE		
.580	.620	14.69	15.71	2PL		
.230	.270	5.84	6.86			
.750		19.00				
.405	.445	10.29	11.31	2PL		
.028	.032	0.71	0.81	4PL/TYP		
.140	.150	3.56	3.81	Ø		
	MIN .580 .230 .750 .405 .028	INCHES MIN MAX .580 .620 .230 .270 .750 .405 .445 .028 .032	INCHES MM MIN .580 .620 14.69 .230 .270 5.84 .750 19.00 .405 .445 10.29 .028 .032 0.71	NCHES		

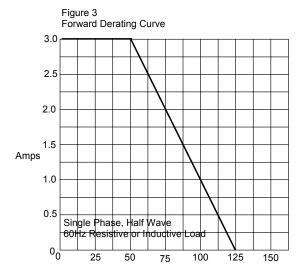


PB305 thru PB310

Figure 1
Typical Forward Characteristics

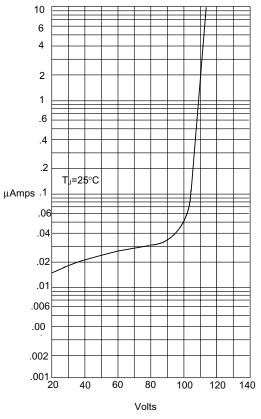


Instantaneous Forward Current - Amperesversus Instantaneous Forward Voltage - Volts



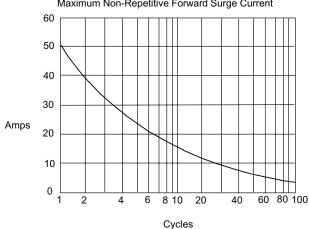
Average Forward Rectified Current - Amperes versus Case Temperature - $^{\circ}\text{C}$

Figure 2 **Micro Commercial Components** Typical Reverse Characteristics



Instantaneous Reverse Leakage Current - MicroAmperesversus Percent Of Rated Peak Reverse Voltage - Volts

Figure 4
Maximum Non-Repetitive Forward Surge Current



Peak Forward Surge Current - Amperesversus Number Of Cycles At 60Hz - Cycles



Ordering Information

Device	Packing
(Part Number)-BP	Bulk;200pcs/Box

IMPORTANT NOTICE

Micro Commercial Components Corp. reserves the right to make changes without further notice to any product herein to make corrections, modifications, enhancements, improvements, or other changes.
Micro Commercial Components Corp. does not assume any liability arising out of the application or use of any product described herein; neither does it convey any license under its patent rights, nor the rights of others. The user of products in such applications shall assume all risks of such use and will agree to hold Micro Commercial Components Corp. and all the companies whose products are represented on our website, harmless against all damages.

APPLICATIONS DISCLAIMER

Products offer by *Micro Commercial Components Corp* . are not intended for use in Medical,

Aerospace or Military Applications.