

BCR08AM-12A

Triac

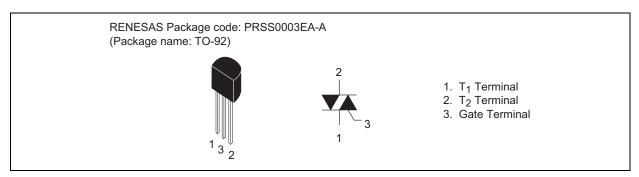
Low Power Use

REJ03G0343-0200 Rev.2.00 Nov 30, 2007

Features

 $I_{T\,(RMS)}$: 0.8 A V_{DRM}: 600 V I_{RGTI} , $I_{RGT III}$: 5 mA Planar Passivation Type

Outline



Applications

Electric fan, air cleaner, and other general purpose control applications

Maximum Ratings

Parameter	Symbol	Voltage class	Unit	
Faianietei	Symbol	12		
Repetitive peak off-state voltage ^{Note1}	V_{DRM}	600	V	
Non-repetitive peak off-state voltage ^{Note1}	V_{DSM}	720	V	

Parameter	Symbol	Ratings	Unit	Conditions
RMS on-state current	I _{T (RMS)}	0.8	A	Commercial frequency, sine full wave 360° conduction, Tc = 56°C
Surge on-state current	I _{TSM}	8	А	60Hz sinewave 1 full cycle, peak value, non-repetitive
I ² t for fusing	l ² t	0.26	A ² s	Value corresponding to 1 cycle of half wave 60Hz, surge on-state current
Peak gate power dissipation	P_{GM}	1	W	
Average gate power dissipation	P _{G (AV)}	0.1	W	
Peak gate voltage	V_{GM}	6	V	
Peak gate current	I_{GM}	0.5	Α	
Junction temperature	Tj	- 40 to +125	°C	
Storage temperature	Tstg	- 40 to +125	°C	
Mass	_	0.23	g	Typical value

Notes: 1. Gate open.

Electrical Characteristics

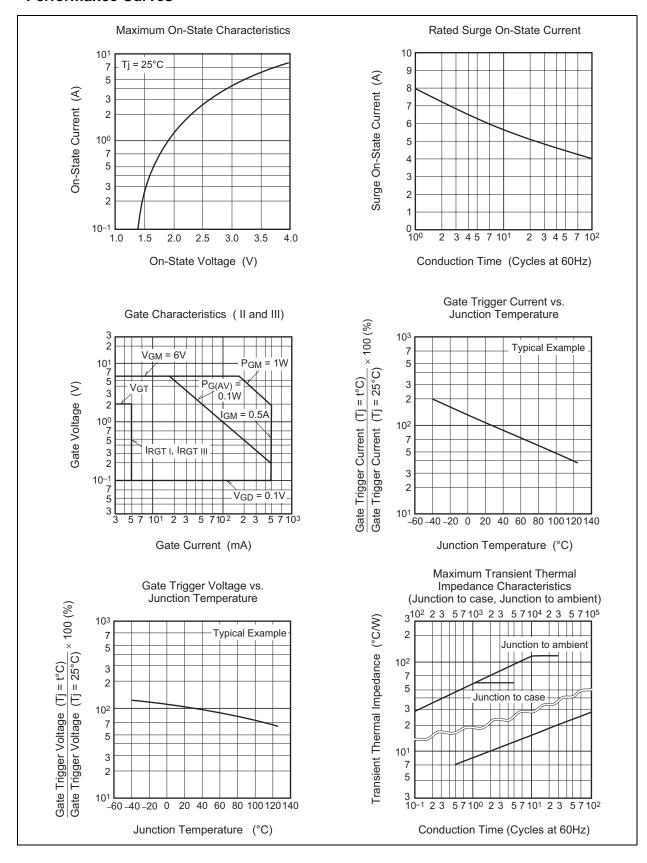
Parameter		Symbol	Min.	Тур.	Max.	Unit	Test conditions
Repetitive peak off-state current		I _{DRM}	_	_	1.0	mA	Tj = 125°C, V _{DRM} applied
On-state voltage		V_{TM}	_	_	2.0	V	Tc = 25°C, I _{TM} = 1.2 A, Instantaneous measurement
Gate trigger voltage ^{Note2}	II	V_{RGT_I}	_	_	2.0	V	$Tj = 25^{\circ}C, V_D = 6 V, R_L = 6 \Omega,$
	III	V_{RGTIII}	_	_	2.0	V	$R_G = 330 \Omega$
Gate trigger current ^{Note2}	II	$I_{RGT_{I}}$	_	_	5	mA	$Tj = 25^{\circ}C, V_D = 6 V, R_L = 6 \Omega,$
	III	I _{RGTIII}	_	_	5	mA	$R_G = 330 \Omega$
Gate non-trigger voltage		V_{GD}	0.1	_	_	V	$Tj = 125^{\circ}C, V_D = 1/2 V_{DRM}$
Thermal resistance		R _{th (j-c)}	_	_	60	°C/W	Junction to case ^{Note3}
Critical-rate of rise of off-stat commutating voltage Note4	е	(dv/dt)c	0.5		_	V/µs	Tj = 125°C

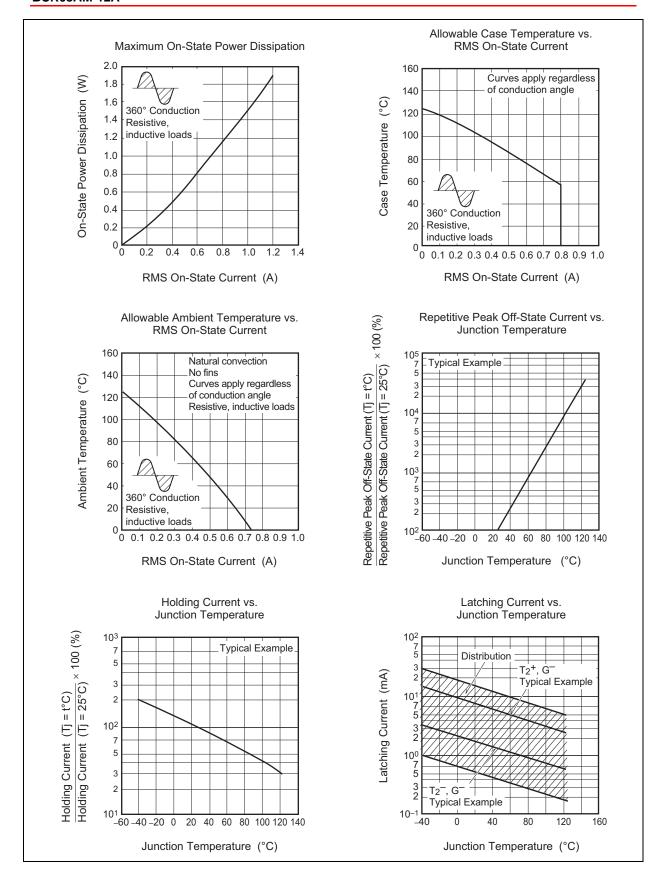
Notes: 2. Measurement using the gate trigger characteristics measurement circuit.

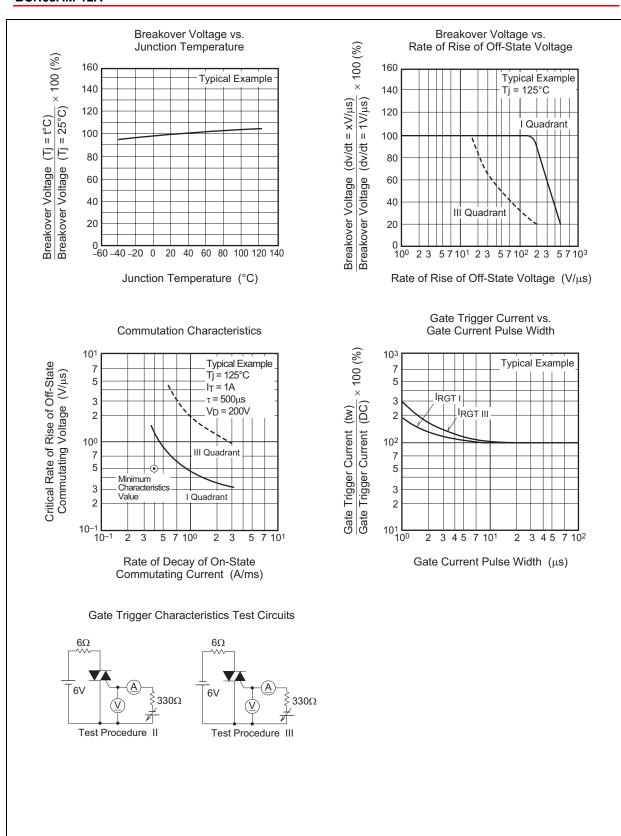
- 3. Case temperature is measured at the T_2 terminal 1.5 mm away from the molded case.
- 4. Test conditions of the critical-rate of rise of off-state commutating voltage is shown in the table below.

Test conditions	Commutating voltage and current waveforms (inductive load)
1. Junction temperature Tj = 125°C	Supply Voltage → Time
2. Rate of decay of on-state commutating current (di/dt)c = - 0.4 A/ms	Main Current (di/dt)c → Time
3. Peak off-state voltage $V_D = 400 \text{ V}$	Main Voltage Time (dv/dt)c

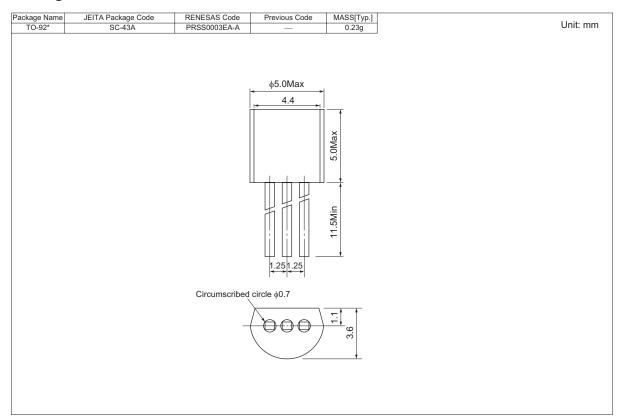
Performance Curves







Package Dimensions



Order Code

Lead form	Standard packing	Quantity	Standard order code	Standard order code example
Straight type	Vinyl sack	500	Type name	BCR08AM-12A
Lead form	Vinyl sack	500	Type name – Lead forming code	BCR08AM-12A-A6
Form A8	Taping	2000	Type name – TB	BCR08AM-12A-TB

Note: Please confirm the specification about the shipping in detail.

Downloaded from Elcodis.com electronic components distributor

Renesas Technology Corp. Sales Strategic Planning Div. Nippon Bldg., 2-6-2, Ohte-machi, Chiyoda-ku, Tokyo 100-0004, Japan

- Renesas Technology Corp. Sales Strategic Planning Div. Nippon Bldg., 2-6-2, Ohte-machi, Chiyoda-ku, Tokyo 100-0004, Japan

 Notes:

 1. This document is provided for reference purposes only so that Penesas customers may select the appropriate Renesas products for their use. Renesas neither makes in the reference purposes only so that Penesas customers may select the appropriate Renesas products for their use. Renesas neither makes are all to the source of the product of the reseas of the information in this document nor grants any license to any intellectual property rights or any other rights of Renesas or any third party with respect to the information in this document nor grants any license to any intellectual property or other rights arising out of the use of any information in this document, including, but not limited to, product data, diagrams, charts, programs, algorithms, and application circuit examples.

 3. You should not use the products or the technology described in this document for the purpose of military applications such as the development of waspons of mass and application circuit examples, is current as of the date this document in included in this document such as product data, diagrams, charts, programs, algorithms, and application circuit examples, is current as of the date this document is issued. Such information however, is subject to change without any prior notice. Before purchasing or using any Renesas products itself in this document, but application in the latest product information with a Renesas sales office. Also, please pay regular and careful attention to additional and different information to the disclosed by Renesas such as hat disclosed through our website, (http://www.tenesas.com/

 4. All information included in this document, but we have a subject to the product of t



RENESAS SALES OFFICES

http://www.renesas.com

Refer to "http://www.renesas.com/en/network" for the latest and detailed information.

Renesas Technology America, Inc.

450 Holger Way, San Jose, CA 95134-1368, U.S.A Tel: <1> (408) 382-7500, Fax: <1> (408) 382-7501

Renesas Technology Europe Limited
Dukes Meadow, Millboard Road, Bourne End, Buckinghamshire, SL8 5FH, U.K.
Tel: <44> (1628) 585-100, Fax: <44> (1628) 585-900

Renesas Technology (Shanghai) Co., Ltd.
Unit 204, 205, AZIACenter, No.1233 Lujiazui Ring Rd, Pudong District, Shanghai, China 200120 Tel: <86> (21) 5877-1818, Fax: <86> (21) 6887-7858/7898

Renesas Technology Hong Kong Ltd.
7th Floor, North Tower, World Finance Centre, Harbour City, Canton Road, Tsimshatsui, Kowloon, Hong Kong Tel: <852> 2265-6688, Fax: <852> 2377-3473

Renesas Technology Taiwan Co., Ltd. 10th Floor, No.99, Fushing North Road, Taipei, Taiwan Tel: <886> (2) 2715-2888, Fax: <886> (2) 3518-3399

Renesas Technology Singapore Pte. Ltd. 1 Harbour Front Avenue, #06-10, Keppel Bay Tower, Singapore 098632 Tel: <65> 6213-0200, Fax: <65> 6278-8001

Renesas Technology Korea Co., Ltd. Kukje Center Bldg. 18th Fl., 191, 2-ka, Hangang-ro, Yongsan-ku, Seoul 140-702, Korea Tel: <82> (2) 796-3115, Fax: <82> (2) 796-2145

Renesas Technology Malaysia Sdn. Bhd
Unit 906, Block B, Menara Amcorp, Amcorp Trade Centre, No.18, Jln Persiaran Barat, 46050 Petaling Jaya, Selangor Darul Ehsan, Malaysia Tel: <603> 7955-9390, Fax: <603> 7955-9510