

#### **Vishay Semiconductors**

# **Small Signal Schottky Diodes**

#### **Features**

- Integrated protection ring against static discharge
- · Low capacitance
- · Low leakage current
- · Low forward voltage drop
- Lead (Pb)-free component
- Component in accordance to RoHS 2002/95/EC and WEEE 2002/96/EC





## **Applications**

- IHF-Detector
- · Protection circuit
- · Small battery charger
- AC-DC / DC-DC converters

#### **Mechanical Data**

Case: MicroMELF Glass case Weight: approx. 12 mg Cathode Band Color: Black Packaging Codes/Options:

TR3 / 10 k per 13" reel (8 mm tape), 10 k/box TR / 2.5 k per 7" reel (8 mm tape), 12.5 k/box

## **Parts Table**

Part	Type differentiation	Ordering code	Remarks	
MCL103A	$V_R = 40 \text{ V}, V_F \text{ at } I_F 20 \text{ mA max. } 370 \text{ mV}$	MCL103A-TR3 or MCL103A-TR	Tape and Reel	
MCL103B	$V_R = 30 \text{ V}, V_F \text{ at } I_F 20 \text{ mA max. } 370 \text{ mV}$	MCL103B-TR3 or MCL103B-TR	Tape and Reel	
MCL103C	$V_R = 20 \text{ V}, V_F \text{ at } I_F 20 \text{ mA max. } 370 \text{ mV}$	MCL103C-TR3 or MCL103C-TR	Tape and Reel	

#### **Absolute Maximum Ratings**

T<sub>amb</sub> = 25 °C, unless otherwise specified

Parameter	Test condition	Part	Symbol	Value	Unit
Reverse voltage		MCL103A	V <sub>R</sub>	40	V
		MCL103B	V <sub>R</sub>	30	V
		MCL103C	V <sub>R</sub>	20	V
Forward continuous current			I <sub>F</sub>	200	mA
Peak forward surge current	t <sub>p</sub> = 300 μs, square pulse		I <sub>FSM</sub>	15	Α
Power dissipation	I = 4 mm, T <sub>L</sub> = constant		P <sub>tot</sub>	400	mW

#### **Thermal Characteristics**

T<sub>amb</sub> = 25 °C, unless otherwise specified

T <sub>amb</sub> = 25 °C, unless otherwise specified						
Parameter	Test condition	Symbol	Value	Unit		
Junction to ambient air	I = 4 mm, T <sub>L</sub> = constant	R <sub>thJA</sub>	250	K/W		
Junction temperature		Tj	125	°C		
Storage temperature range		T <sub>stg</sub>	- 65 to + 150	°C		

Document Number 85632

Rev. 1.5, 07-Mar-06

www.vishay.com

#### **Vishay Semiconductors**

# VISHAY.

#### **Electrical Characteristics**

T<sub>amb</sub> = 25 °C, unless otherwise specified

Parameter	Test condition	Part	Symbol	Min	Тур.	Max	Unit
Reverse Breakdown Voltage	I <sub>R</sub> = 10 μA	MCL103A	V <sub>(BR)R</sub>	40			V
		MCL103B	V <sub>(BR)R</sub>	30			V
		MCL103C	V <sub>(BR)R</sub>	20			V
Leakage current	V <sub>R</sub> = 30 V	MCL103A	I <sub>R</sub>			5	μΑ
	V <sub>R</sub> = 20 V	MCL103B	I <sub>R</sub>			5	μΑ
	V <sub>R</sub> = 10 V	MCL103C	I <sub>R</sub>			5	μΑ
Forward voltage drop	I <sub>F</sub> = 20 mA		V <sub>F</sub>			370	mV
	I <sub>F</sub> = 200 mA		$V_{F}$			600	mV
Diode capacitance	V <sub>R</sub> = 0 V, f = 1 MHz		C <sub>D</sub>		50		pF
Reverse recovery time	$I_F = I_R = 50 \text{ to } 200 \text{ mA},$ recover to 0.1 $I_R$		t <sub>rr</sub>		10		ns

## **Typical Characteristics**

T<sub>amb</sub> = 25 °C, unless otherwise specified

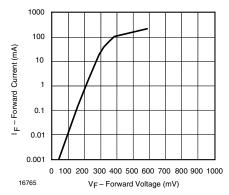


Figure 1. Forward Current vs. Forward Voltage

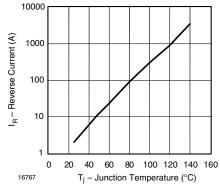


Figure 3. Reverse Current vs. Junction Temperature

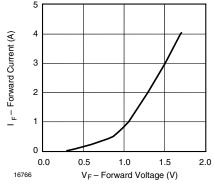


Figure 2. Forward Current vs. Forward Voltage

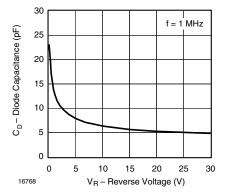


Figure 4. Diode Capacitance vs. Reverse Voltage



## **Vishay Semiconductors**

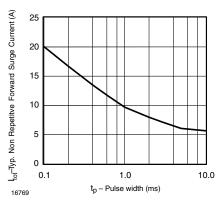
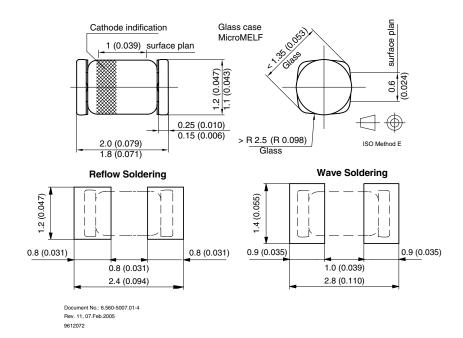


Figure 5. Typ. Non Repetitive Forward Surge Current vs. Pulse width

## Package Dimensions in mm (Inches)



# MCL103A / 103B / 103C

#### **Vishay Semiconductors**



#### **Ozone Depleting Substances Policy Statement**

It is the policy of Vishay Semiconductor GmbH to

- 1. Meet all present and future national and international statutory requirements.
- 2. Regularly and continuously improve the performance of our products, processes, distribution and operating systems with respect to their impact on the health and safety of our employees and the public, as well as their impact on the environment.

It is particular concern to control or eliminate releases of those substances into the atmosphere which are known as ozone depleting substances (ODSs).

The Montreal Protocol (1987) and its London Amendments (1990) intend to severely restrict the use of ODSs and forbid their use within the next ten years. Various national and international initiatives are pressing for an earlier ban on these substances.

Vishay Semiconductor GmbH has been able to use its policy of continuous improvements to eliminate the use of ODSs listed in the following documents.

- 1. Annex A, B and list of transitional substances of the Montreal Protocol and the London Amendments respectively
- 2. Class I and II ozone depleting substances in the Clean Air Act Amendments of 1990 by the Environmental Protection Agency (EPA) in the USA
- 3. Council Decision 88/540/EEC and 91/690/EEC Annex A, B and C (transitional substances) respectively.

Vishay Semiconductor GmbH can certify that our semiconductors are not manufactured with ozone depleting substances and do not contain such substances.

We reserve the right to make changes to improve technical design and may do so without further notice.

Parameters can vary in different applications. All operating parameters must be validated for each customer application by the customer. Should the buyer use Vishay Semiconductors products for any unintended or unauthorized application, the buyer shall indemnify Vishay Semiconductors against all claims, costs, damages, and expenses, arising out of, directly or indirectly, any claim of personal damage, injury or death associated with such unintended or unauthorized use.

Vishay Semiconductor GmbH, P.O.B. 3535, D-74025 Heilbronn, Germany

www.vishay.com Document Number 85632
4 Rev. 1.5, 07-Mar-06

# **Legal Disclaimer Notice**



Vishay

## **Notice**

Specifications of the products displayed herein are subject to change without notice. Vishay Intertechnology, Inc., or anyone on its behalf, assumes no responsibility or liability for any errors or inaccuracies.

Information contained herein is intended to provide a product description only. No license, express or implied, by estoppel or otherwise, to any intellectual property rights is granted by this document. Except as provided in Vishay's terms and conditions of sale for such products, Vishay assumes no liability whatsoever, and disclaims any express or implied warranty, relating to sale and/or use of Vishay products including liability or warranties relating to fitness for a particular purpose, merchantability, or infringement of any patent, copyright, or other intellectual property right.

The products shown herein are not designed for use in medical, life-saving, or life-sustaining applications. Customers using or selling these products for use in such applications do so at their own risk and agree to fully indemnify Vishay for any damages resulting from such improper use or sale.

Document Number: 91000 www.vishay.com
Revision: 08-Apr-05 1