

VCD30-T Series Screw Terminal Dc-Dc Converter

Rev. 01-2009

Features

- ·25-30W isolated output
- ·Efficiency to 85%
- ·2:1 input range
- ·Six sided shield
- ·Remote On/Off Control
- ·Output Trimming



Model	Input	Output	Output	Input (Current		
Number	Voltage	Voltage	Current	No Load	Full Load	Effic.	Case
VCD30-D12-S5-T	9-18VDC	5VDC	5000mA	30mA	2675mA	78%	С
VCD30-D12-S12-T	9-18VDC	12VDC	2500mA	30mA	3050mA	82%	С
VCD30-D12-S15-T	9-18VDC	15VDC	2000mA	30mA	3050mA	82%	С
VCD30-D12-D5-T	9-18VDC	±5VDC	±2500mA	35mA	2675mA	78%	С
VCD30-D12-D12-T	9-18VDC	±12VDC	±1250mA	35mA	3050mA	82%	С
VCD30-D12-D15-T	9-18VDC	±15VDC	±1000mA	35mA	3050mA	82%	С
VCD30-D12-S3R3-T	9-18VDC	3.3VDC	5000mA	30mA	1860mA	74%	С
VCD30-D24-S5-T	18-36VDC	5VDC	5000mA	30mA	1336mA	79%	С
VCD30-D24-S12-T	18-36VDC	12VDC	2500mA	30mA	1525mA	82%	С
VCD30-D24-S15-T	18-36VDC	15VDC	2000mA	30mA	1525mA	82%	С
VCD30-D24-D5-T	18-36VDC	±5VDC	±2500mA	30mA	1336mA	79%	С
VCD30-D24-D12-T	18-36VDC	±12VDC	±1250mA	30mA	1470mA	85%	С
VCD30-D24-D15-T	18-36VDC	±15VDC	±1000mA	30mA	1470mA	85%	С
VCD30-D48-S5-T	36-72VDC	5VDC	5000mA	20mA	660mA	79%	С
VCD30-D48-S12-T	36-72VDC	12VDC	2500mA	20mA	765mA	82%	С
VCD30-D48-S15-T	36-72VDC	15VDC	2000mA	20mA	765mA	82%	С
VCD30-D48-D5-T	36-72VDC	±5VDC	±2500mA	25mA	660mA	79%	С
VCD30-D48-D12-T	36-72VDC	±12VDC	±1250mA	25mA	735mA	85%	С
VCD30-D48-D15-T	36-72VDC	±15VDC	±1000mA	25mA	735mA	85%	С
VCD30-D48-S3R3-T	36-72VDC	3.3VDC	5000mA	20mA	460mA	75%	С



VCD30-T Series Screw Terminal Dc-Dc Converter

Rev. 01-2009

n	n	u	1
•	М	ч	•

Input Voltage Range	12V: 9-18V	
	24V: 18-36V	
	48V: 36-72V	
Input Filter	Pi Type	

Output

Output		
Voltage Accuracy	Single Output	±2.0% max.
	Dual +Output	±2.0% max.
	-Output	±3.0% max.
	Triple, 5V	±2.0% max.
	12V/15V	±5.0% max.
Voltage Balence (D	ual)	±1.0%max
Transient Response	e: Single Output: 25% Step Load Change	<500µS
	Dual Output: FL~1/2L, ±1% Error Band	<500µS
External Trim Adj. I	Range	±10%
Ripple & Noise	20MHz BW	10mV RMS., max
		75mV p-p, max
Temperature Coeffi	cient	±0.02%/°C
Short Circuit Protect	ction	Continuous
Line Regulation ¹	Single/Dual	±0.5% max.
	Triple	±1.0% max.
Load Regulation ²	Single/Dual	±1.0% max.
	Triple	±5.0% max.
-	· · · · · · · · · · · · · · · · · · ·	

General Specifications

see table
500VDC min.
10 ⁹ Ohm min.
300KHz, Typical
Connected to Output common
-25°C to +71°C
100°C max.
Free-Air Convection
-55°C to +105°C
Six Sided Continuous Shield
2x2x0.4 inches
(50.8x50.8x10.2mm)
Black coated copper with non-
conductive base

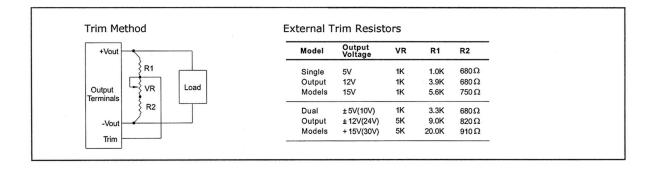
NOTES:

- 1. Measured from High Line to Low Line
- 2. Measured from Full Load to 1/4 Load



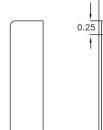
VCD30-T Series Screw Terminal Dc-Dc Converter

Rev. 01-2009



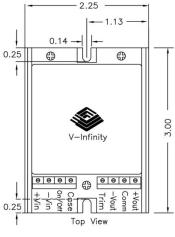
Single Output

Top View




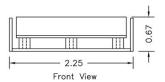
0.63

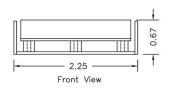
Side View



Dual Output







*DIN rail mounting kit available (part# STK-DIN)

PIN Definitions

+Vin: Input positive terminal -Vin: Input negative terminal

CNT: Remote On/Off control of output voltage. Referenced to -Vin

+Vout: Main output positive terminal -Vout: Output negative terminal

Com: Common node for dual- or triple-output models

Trim: For trimming output voltage on single- or dual-output models

Case: Connected to chassis

V-Infinity reserves the right to make changes to its products or to discontinue any product or service without notice, and to advise customers to verify the most up-to-date product information before placing orders. V-Infinity assumes no liability or responsibility for customer's applications using V-Infinity products other than repair or replacing (at V-I's option) V-Infinity products not meeting V-I's published specifications. Nothing will be covered outside of standard product warranty.