

## FILAMENT REPLACEMENT LEDs - T1<sup>1</sup>/<sub>4</sub>



# 203 SERIES

PACK QUANTITY = 20 PIECES

# FEATURES

- Direct replacement for T1<sup>1</sup>/<sub>4</sub> Bi-Pin
- Flat-topped for enhanced, even illumination of large lens areas
- Improves equipment reliability
- 'Fit & Forget' reliability

# SPECIFICATIONS

Ordering Information & Typical Technical Characteristics (Ta = 25°C) Mean Time Between Failure = 100,000 Hours. Luminous intensity figures refer to the unmodified discrete LED.

PART NUMBER	COLOUR		LENS	VOLTAGE DC Vopr	CURRENT DC lopr	LUMINOUS INTENSITY Iv@20mA	WAVE LENGTH λp	OPERATING TEMP Topr	STORAGE TEMP Tstg	RoHS
				HIC	GH INTE	NSITY				EUGENSSACC
203-301-21-38	Red	0	Water Clear	12	20	900	660	-40 ~ +85^	-40 ~ +85	Yes
203-325-21-38	Yellow		Water Clear	12	20	4300	590	-30 ~ +85^	-40 ~ +120	Yes
203-324-21-38	Green		Water Clear	12	20	7800	525	-30 ~ +85^	-40 ~ +100	Yes
203-934-21-38	Blue	0	Water Clear	12	20	2300	470	-30 ~ +85^	-40 ~ +100	Yes
203-998-21-38	Cool White	$\bigcirc$	Water Clear	12	20	4600	*see below	-30 ~ +85^	-40 ~ +100	Yes
203-301-23-38	Red	•	Water Clear	24-28	20	900	660	-40 ~ +85^	-40 ~ +85	Yes
203-325-23-38	Yellow	$\bigcirc$	Water Clear	24-28	20	4300	590	-30 ~ +85^	-40 ~ +120	Yes
203-324-23-38	Green		Water Clear	24-28	20	7800	525	-30 ~ +85^	-40 ~ +100	Yes
203-934-23-38	Blue	•	Water Clear	24-28	20	2300	470	-30 ~ +85^	-40 ~ +100	Yes
203-998-23-38	Cool White	$\bigcirc$	Water Clear	24-28	20	4600	*see below	-30 ~ +85^	-40 ~ +100	Yes
UNITS				Vdc	mA	mcd	nm	٥C	0C	

 998
 \* Typical emission colour cool white

 x
 0.296
 0.283
 0.330
 0.330

 y
 0.276
 0.305
 0.339
 0.318

Intensities (Iv) and colour shades of white (x,y co-ordinates) may vary between LEDs within a batch.

^ = Products must be derated according to the derating information. Each derating graph refers to specific LEDs. Appropriate LED numbers shown. - Refer to page 3.

## How to Order:

website: www.marl.co.uk • email: sales@marl.co.uk •

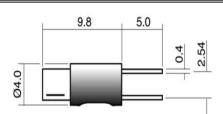
• Telephone +44 (0)1229 582430 • Fax: +44 (0)1229 585155

The information contained in this datasheet does not constitute part of any order or contract and should not be regarded as a representation relating to either products or service. Marl International reserve the right to alter without notice the specification or any conditions of supply for products or service.

© MARL INTERNATIONAL LTD 2007 : DS 091/06 Issue 3)

# -<u>M</u>|A|R|L

## 203 Series



Dimensions in mm (Typical) Not to scale Resistor lead signifies positive termination +ve. Colour dot on product denotes LED colour

TECHNICAL INFORMATION						
Lamp Base Style	Series	Metric Equivalent (mm)	Maximum Power Dissipation (mW)			
Sub-Miniature Bi-Pin T1¼	203	4	500			
DESIGN CONSIDERATIONS						

#### Single-Chip LEDs

All devices feature water clear high intensity LEDs as standard. The single chip LED devices have been modified by the removal of the domed portion of the encapsulation (flat-topped) to provide even illumination of switches and annunciators. Non flat topped versions are also available, please contact the sales department for details.

#### Product Evaluation

Filament Replacement LEDs have been specifically designed to meet the primary objective of providing improved reliability. As this product range is suitable for both new-build and retro-fit, (sometimes in very old systems), a wide range of illuminated push button switches and lamp holders can be encountered. Due to subjectivity, evaluation of the LED type is recommended, (samples of all standard models are available). Care should be taken to correctly simulate operating ambient light conditions to ensure that the correct device has been selected to maximise viewing characteristics such as viewing angle, colour compatibility and on/off contrast ratio.

#### Electro-static Discharge (ESD)

Build up of electro-static discharge occurs in many situations involving people moving and handling products. The range of possible situations is very diverse but voltage levels as high as several thousand volts can and do arise in many individual situations. When an operator charged up to these levels handles a 'static sensitive device', there is a very probable likelihood that the device will be irreversibly damaged. It is essential that precautions are taken at all stages during manufacture and assembly of these products. Although LEDs were never considered to be static sensitive devices, changes in manufacturing technology and materials used to produce higher intensity products over a large range of the wavelength spectrum have changed this. Marl has an approved system of ESD control from goods in, through production and into final packing and despatch. We recommend all users of LED based products follow the guidelines of BS 100015.

#### Power de-rating

The forward voltage/current value of an LED is dependent upon the ambient temperature of the environment in which it is operated. Therefore, care must be taken to operate the LED at the correct voltage/current values, depending upon the ambient temperature. Consequently, a recommendation regarding operating voltages and currents is given in order to address these temperature effects. This recommendation is termed 'de-rating'.

It is usual for forward voltages and currents to be specified for ambient temperature of 25°C. However, because the values of these qualities vary with temperature, Marl should be contacted if the device is to be operated at a temperature significantly higher than 25°C.

SAMPLES AVAILABLE

Marl accept no liability for any product that is operated higher than the stated voltage.

Note: All luminous intensity figures refer to the unmodified discrete LED.

## How to Order:

website: www.marl.co.uk • email: sales@marl.co.uk •

• Telephone +44 (0)1229 582430 • Fax: +44 (0)1229 585155

The information contained in this datasheet does not constitute part of any order or contract and should not be regarded as a representation relating to either products or service. Marl International reserve the right to alter without notice the specification or any conditions of supply for products or service.

© MARL INTERNATIONAL LTD 2007 : DS 091/06 Issue 3)

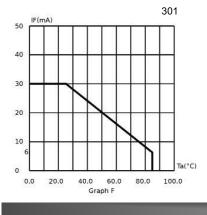


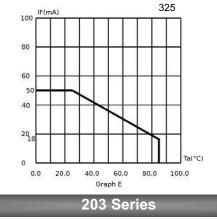
Page 2 of 3

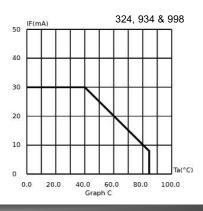
)



# **DERATING INFORMATION**







Part numbers also available in the 203 Series:

PART NO.	COLOUR	VOLTAGE	PART NO.	COLOUR	VOLTAGE	PAF
		(Vdc) Vopr			(Vdc) Vopr	
203-301-20-25	Red	5/6Vdc	203-317-23-38	Green	28Vdc	203
203-301-20-38	Red	5/6Vdc	203-324-04-38	Green	20mA	203
203-301-22	Red	24Vdc	203-324-20-25	Green	5/6Vdc	UNI
203-301-22-38	Red	24Vdc	203-324-20-38	Green	5/6Vdc	The
203-301-23-50	Red	28Vdc	203-324-22-38	Green	24Vdc	
203-301-42-38	Red	15Vdc	203-324-23	Green	28Vdc	the
203-301-42-50	Red	15Vdc	203-324-23-50	Green	28Vdc	pro
203-302-23	Red	28Vdc	203-324-24-38	Green	48Vdc	tha
203-303-21	Red	12Vdc	203-324-42-38	Green	15Vdc	ger
203-303-21-38	Red	12Vdc	203-325-20-38	Yellow	5/6Vdc	dat
203-303-23-38	Red	28Vdc	203-325-21-51	Yellow	12Vdc	furt
203-305-20-38	Red	5/6Vdc	203-325-22-38	Yellow	24Vdc	
203-305-22	Red	24Vdc	203-325-24-38	Yellow	48Vdc	
203-309-20-25	Yellow	5/6Vdc	203-325-42-38	Yellow	15Vdc	
203-309-20-38	Yellow	5/6Vdc	203-934-04-38	Blue	20mA	
203-309-23-38	Yellow	28Vdc	203-934-20-38	Blue	5/6Vdc	
203-312-20-38	Green	5/6Vdc	203-934-22-38	Blue	24Vdc	
203-312-21-38	Green	12Vdc	203-934-23	Blue	28Vdc	
203-312-23-38	Green	28Vdc	203-934-23-50	Blue	28Vdc	
203-313-20-38	Green	5/6Vdc	203-934-24-38	Blue	48Vdc	
203-313-22-38	Green	24Vdc	203-998-04-38	White	20mA	
203-314-22-38	Green	24Vdc	203-998-20-38	White	5/6Vdc	
UNITS			UNITS			

PART NO.	COLOUR	VOLTAGE		
		(Vdc) Vopr		
203-998-22-38	White	24Vdc		
203-998-24-38	White	48Vdc		
UNITS				

The products listed above illustrate all of the options available to order. These products may have custom modifications that alter their operation beyond the generic information contained within this datasheet. Please contact sales for further information.

How to Order:

website: www.marl.co.uk • email: sales@marl.co.uk •

• Telephone +44 (0)1229 582430 • Fax: +44 (0)1229 585155

The information contained in this datasheet does not constitute part of any order or contract and should not be regarded as a representation relating to either products or service. Marl International reserve the right to alter without notice the specification or any conditions of supply for products or service.

© MARL INTERNATIONAL LTD 2007 : DS 091/06 Issue 3



Page 3 of 3