

**Vishay Semiconductors** 

## Small Signal Fast Switching Diode, High Voltage

#### Features

- For surface mounted applications
- · Low profile package
- Ideal for automated placement
- · Glass passivated
- High temperature soldering: 260 °C/ 10 seconds at terminals
- Lead (Pb)-free component
- Component in accordance to RoHS 2002/95/EC and WEEE 2002/96/EC

#### **Mechanical Data**

**Case:** JEDEC DO-219AB (SMF<sup>®</sup>) Plastic case **Polarity:** Band denotes cathode end **Weight:** approx. 15 mg

#### Packaging codes-options:

GS18 / 10 K per 13" reel (8 mm tape), 50 k/box GS08 / 3 K per 7" reel (8 mm tape), 30 k/box

#### **Parts Table**

Part	Ordering code	Marking	Remarks
RS07B	RS07B-GS18 or RS07B-GS08	RB	Tape and Reel
RS07D	RS07D-GS18 or RS07D-GS08	RD	Tape and Reel
RS07G	RS07G-GS18 or RS07G-GS08	RG	Tape and Reel
RS07J	RS07J-GS18 or RS07J-GS08	RJ	Tape and Reel

#### **Absolute Maximum Ratings**

T<sub>amb</sub> = 25 °C, unless otherwise specified

Parameter	Test condition	Part	Symbol	Value	Unit
Maximum repetitive peak reverse voltage		RS07B	V <sub>RRM</sub>	100	V
		RS07D	V <sub>RRM</sub>	200	V
		RS07G	V <sub>RRM</sub>	400	V
		RS07J	V <sub>RRM</sub>	600	V
Maximum RMS voltage		RS07B	V <sub>RMS</sub>	70	V
		RS07D	V <sub>RMS</sub>	140	V
		RS07G	V <sub>RMS</sub>	280	V
		RS07J	V <sub>RMS</sub>	420	V
Maximum DC blocking voltage		RS07B	V <sub>DC</sub>	100	V
		RS07D	V <sub>DC</sub>	200	V
		RS07G	V <sub>DC</sub>	400	V
		RS07J	V <sub>DC</sub>	600	V
Maximum average forward Tarrectified current	tp = 65 °C		I <sub>F(AV)</sub>	1.4	A
Т	A = 45 °C		I <sub>F(AV)</sub>	0.5	А

Document Number 85742 Rev. 1.8, 13-Apr-05 www.vishay.com 1





## Vishay Semiconductors



#### **Thermal Characteristics**

 $T_{amb} = 25$  °C, unless otherwise specified

Parameter	Test condition	Symbol	Value	Unit
Thermal resistance junction to ambient air <sup>1)</sup>		R <sub>thJA</sub>	180	K/W
Operating junction and storage temperature range		T <sub>J</sub> , T <sub>STG</sub>	- 55 to + 150	°C

<sup>1)</sup> Mounted on epoxy glass PCB with 3 x 3 mm, Cu pads ( $\geq$  40  $\mu$ m thick)

#### **Electrical Characteristics**

 $T_{amb} = 25 \ ^{\circ}C$ , unless otherwise specified

Parameter	Test condition	Part	Symbol	Min	Тур.	Max	Unit
Maximum instantaneous forward voltage	0.7 A <sup>2)</sup>		V <sub>F</sub>			1.15	V
Maximum DC reverse current at rated DC blocking voltage	$T_A = 25^{\circ}C$		I <sub>R</sub>			10	μA
	$T_A = 125^{\circ}C$		I <sub>R</sub>			50	μA
Reverse recovery time	I <sub>F</sub> = 0.5 A, I <sub>R</sub> = 1 A, I <sub>rr</sub> = 0.25 A	RS07B	t <sub>rr</sub>			150	ns
		RS07D	t <sub>rr</sub>			150	ns
		RS07G	t <sub>rr</sub>			150	ns
		RS07J	t <sub>rr</sub>			250	ns
Typical capacitance	4 V, 1 MHz		Cj		9		pF

 $^{2)}$  Pulse test, 300  $\mu s$  pulse width 1 % duty cycle

#### Typical Characteristics (Tamb = 25 °C unless otherwise specified)

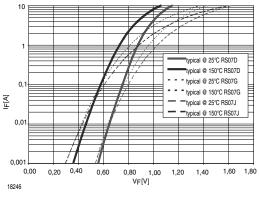


Figure 1. Typical Forward Characteristics

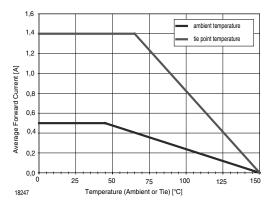


Figure 2. Forward Current Derating Curve



#### **Vishay Semiconductors**

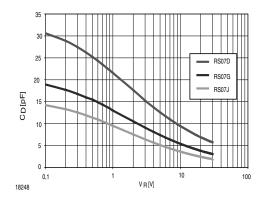


Figure 3. Typ. Diode Capacitance vs. Reverse Voltage

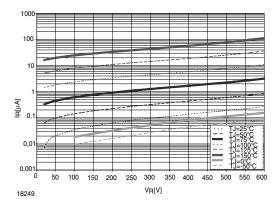


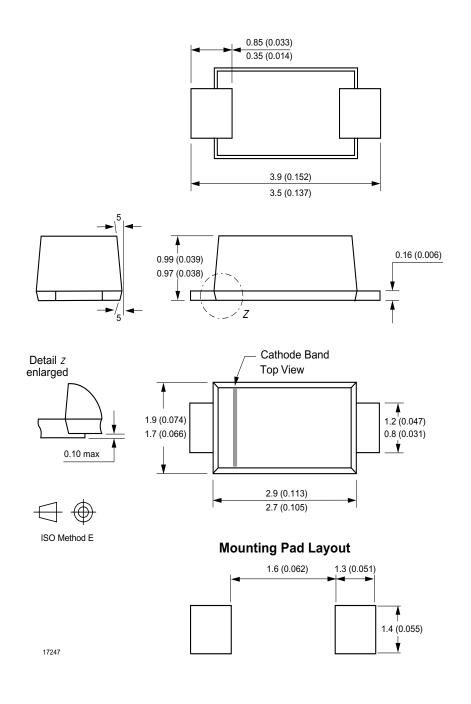
Figure 4. Typical Reverse Characteristics

Document Number 85742 Rev. 1.8, 13-Apr-05

#### **Vishay Semiconductors**

# 'ISHA'I

#### Package Dimensions in mm (Inches)

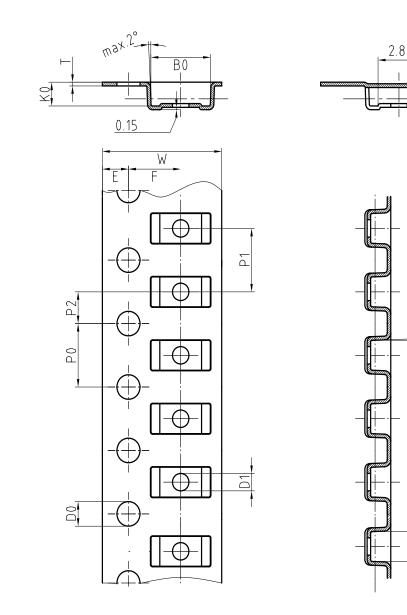




AO

**Vishay Semiconductors** 

#### **Blistertape for SMF**



Mat:	Α0	В0	K0	W	T	P0	P2	P1	D0	D1	E	F
PS	1.9	4.0	1.5	8.0	0.235	4.0	2.0	4.0	1.5	1	1.75	3.5

18513

Document Number 85742 Rev. 1.8, 13-Apr-05

#### **Vishay Semiconductors**



#### **Ozone Depleting Substances Policy Statement**

It is the policy of Vishay Semiconductor GmbH to

- 1. Meet all present and future national and international statutory requirements.
- 2. Regularly and continuously improve the performance of our products, processes, distribution and operating systems with respect to their impact on the health and safety of our employees and the public, as well as their impact on the environment.

It is particular concern to control or eliminate releases of those substances into the atmosphere which are known as ozone depleting substances (ODSs).

The Montreal Protocol (1987) and its London Amendments (1990) intend to severely restrict the use of ODSs and forbid their use within the next ten years. Various national and international initiatives are pressing for an earlier ban on these substances.

Vishay Semiconductor GmbH has been able to use its policy of continuous improvements to eliminate the use of ODSs listed in the following documents.

- 1. Annex A, B and list of transitional substances of the Montreal Protocol and the London Amendments respectively
- 2. Class I and II ozone depleting substances in the Clean Air Act Amendments of 1990 by the Environmental Protection Agency (EPA) in the USA
- 3. Council Decision 88/540/EEC and 91/690/EEC Annex A, B and C (transitional substances) respectively.

Vishay Semiconductor GmbH can certify that our semiconductors are not manufactured with ozone depleting substances and do not contain such substances.

We reserve the right to make changes to improve technical design and may do so without further notice.

Parameters can vary in different applications. All operating parameters must be validated for each customer application by the customer. Should the buyer use Vishay Semiconductors products for any unintended or unauthorized application, the buyer shall indemnify Vishay Semiconductors against all claims, costs, damages, and expenses, arising out of, directly or indirectly, any claim of personal damage, injury or death associated with such unintended or unauthorized use.

Vishay Semiconductor GmbH, P.O.B. 3535, D-74025 Heilbronn, Germany



Vishay

## Notice

Specifications of the products displayed herein are subject to change without notice. Vishay Intertechnology, Inc., or anyone on its behalf, assumes no responsibility or liability for any errors or inaccuracies.

Information contained herein is intended to provide a product description only. No license, express or implied, by estoppel or otherwise, to any intellectual property rights is granted by this document. Except as provided in Vishay's terms and conditions of sale for such products, Vishay assumes no liability whatsoever, and disclaims any express or implied warranty, relating to sale and/or use of Vishay products including liability or warranties relating to fitness for a particular purpose, merchantability, or infringement of any patent, copyright, or other intellectual property right.

The products shown herein are not designed for use in medical, life-saving, or life-sustaining applications. Customers using or selling these products for use in such applications do so at their own risk and agree to fully indemnify Vishay for any damages resulting from such improper use or sale.