SKKE 380



SEMIPACK[®] 3

Rectifier Diode Modules

SKKE 380

V _{RSM}	V _{RRM}	I _{FRMS} = 600 A (maximum value for continuous operation)	
V	V	I _{FAV} = 380 A (sin. 180; T _c = 100 °C)	
1300	1200	SKKE 380/12	
1700	1600	SKKE 380/16	

Symbol	Conditions	Values	Units
I _{FAV}	sin. 180; T _c = 100 °C	380	А
I _{FSM}	T _{vi} = 25 °C; 10 ms	11000	Α
	T _{vi} = 150 °C; 10 ms	10000	А
i²t	T _{vi} = 25 °C; 8,3 10 ms	605000	A²s
	T _{vj} = 150 °C; 8,3 10 ms	500000	A²s
V _F	T _{vi} = 25 °C; I _F = 1000 A	max. 1,25	V
V _(TO)	T _{vi} = 150 °C	max. 0,8	V
r _T	T _{vj} = 150 °C	max. 0,35	mΩ
I _{RD}	T _{vj} = 150 °C; V _{RD} = V _{RRM}	max. 10	mA
R _{th(j-c)}	cont.; per diode = per module	0,11	K/W
	sin. 180; per diode = per module	0,116	K/W
R _{th(c-s)}	per diode = per module	0,04	K/W
T _{vi}		- 40 + 150	°C
T _{stg}		- 40 + 130	°C
V _{isol}	a. c. 50 Hz; r.m.s.; 1 s / 1 min.	3600 / 3000	V~
Ms	to heatsink	5 ± 15 %	Nm
Mt	to terminals	9 ± 15 % ¹⁾	Nm
а		5 * 9,81	m/s²
m	approx.	550	g
Case		A 77b	

Features

- Heat transfer through aluminium nitride ceramic isolated metal baseplate
- Precisious metal pressure contacts for high reliability
- UL recognized, file no. E 63 53

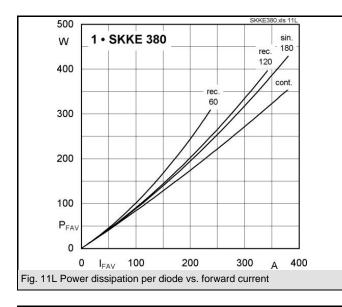
Typical Applications*

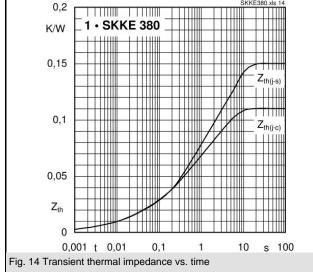
- Line rectifiers for transistorized AC motor controllers
- Field supply for DC motors
- 1) The screws must be lubricated

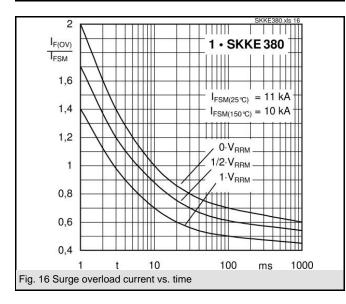


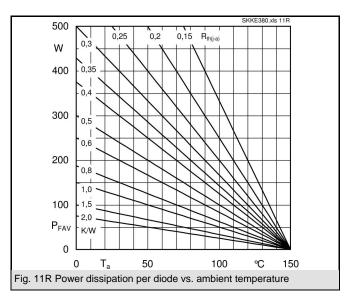
08-01-2010 MAJ

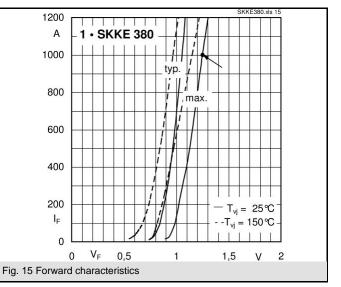
IER, DIODE, I HYRISTOR, MOD



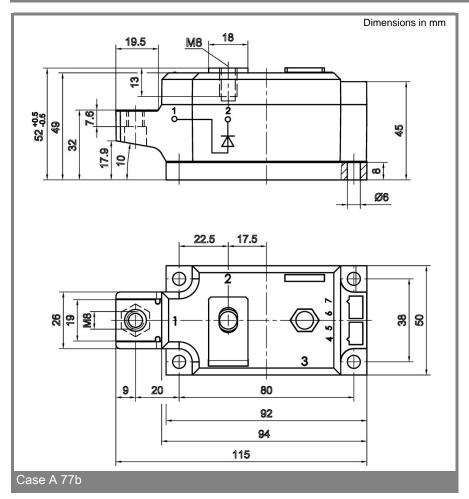








SKKE 380



* The specifications of our components may not be considered as an assurance of component characteristics. Components have to be tested for the respective application. Adjustments may be necessary. The use of SEMIKRON products in life support appliances and systems is subject to prior specification and written approval by SEMIKRON. We therefore strongly recommend prior consultation of our personal.