SKKE 600



SEMIPACK[®] 4

Rectifier Diode Modules

SKKE 600

Features

- Heat transfer through aluminium nitride ceramic isolated metal baseplate
- Precisious metal pressure contacts for high reliability
- UL recognized, file no. E 63 532

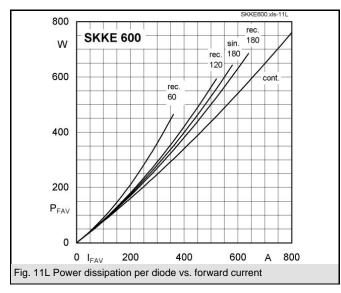
Typical Applications*

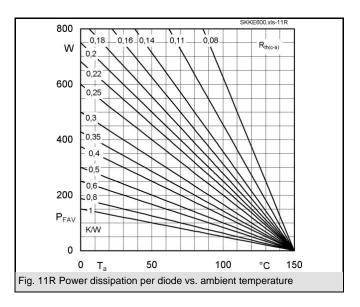
Rectifiers

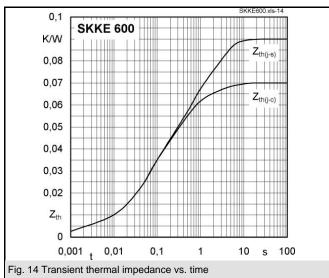
V _{RSM}	V_{RRM}	I _{FRMS} = 930 A (maximum value for continuous operation)	
V	V	I _{FAV} = 600 A (sin. 180; T _c = 100 °C)	
1200	1200	SKKE 600/12	
1600	1600	SKKE 600/16	
2000	2000	SKKE 600/20H4	
2200	2200	SKKE 600/22H4	

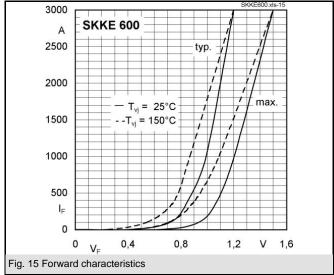
Symbol	Conditions	Values	Units
I _{FAV}	sin. 180; T _c = 100 °C	600	Α
I _{FSM}	T _{vi} = 25 °C; 10 ms	22000	Α
	T _{vi} = 150 °C; 10 ms	18000	Α
i²t	T _{vj} = 25 °C; 8,3 10 ms	2420000	A²s
	T _{vj} = 150 °C; 8,3 10 ms	1805000	A²s
V _F	T _{vi} = 25 °C; I _F = 3000 A	max. 1,5	V
$V_{(TO)}$	T _{vi} = 150 °C	max. 0,75	V
r _T	T _{vj} = 150 °C	max. 0,25	$m\Omega$
I _{RD}	$T_{vj} = 150 ^{\circ}\text{C}; V_{RD} = V_{RRM}$	max. 15	mA
R _{th(j-c)}	cont.; per diode = per module	0,07	K/W
	sin. 180; per diode = per module	0,075	K/W
R _{th(c-s)}	per diode = per module	0,02	K/W
T _{vj}		- 40 + 150	°C
T _{stg}		- 40 + 130	°C
V _{isol}	a. c. 50 Hz; r.m.s.; 1 s / 1 min.	3600 / 3000	V~
V _{isol}	a. c. 50 Hz; r.m.s.; 1 s / 1 min. for SKKEH4	4800 / 4000	V~
M _s	to heatsink	5 ± 15%	Nm
M _t	to terminals	17 ± 15 %	Nm
а		5 * 9,81	m/s²
m	approx.	940	g
Case		A 42	

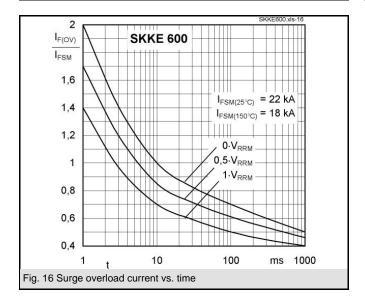


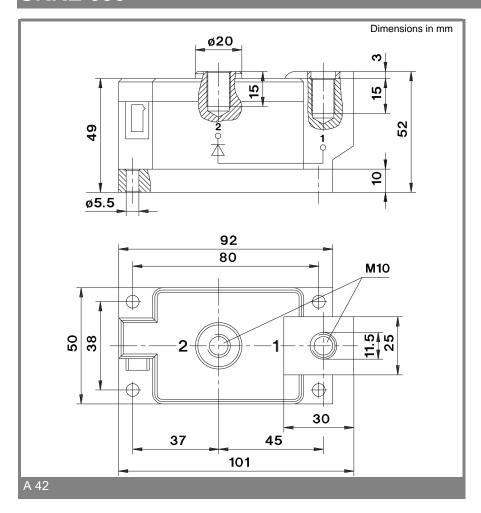












^{*} The specifications of our components may not be considered as an assurance of component characteristics. Components have to be tested for the respective application. Adjustments may be necessary. The use of SEMIKRON products in life support appliances and systems is subject to prior specification and written approval by SEMIKRON. We therefore strongly recommend prior consultation of our staff.