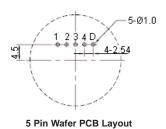
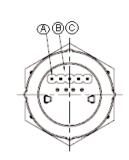


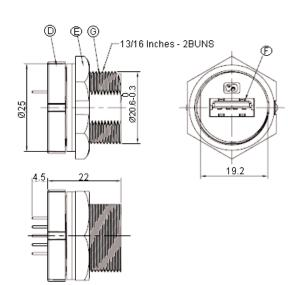
PART NO.

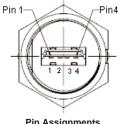
2UB3001-W05100

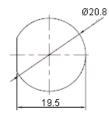
REVISIONS								
ECN#	REV	DESCRIPTION	DRAWN	DATE	CHECKD	DATE	APPRVD	DATE
-	Α	RELEASED	Sidhu	03/02/11	Jagan	03/02/11	Farnell	17/02/11











Pin Assignments Front View

Recommended Panel Cut-Out

the "Group") or are licensed to it. No licence is grainted for the use of it other than for information purposes in connection with the products to wink it relates. No licence and any intellectual property rights is grainted. The information is subject to charge displaced to the property of the prop

TOLERANCES:

UNLESS OTHERWISE
SPECIFIED,
DIMENSIONS ARE
FOR REFERENCE
PURPOSES ONLY.

DRAWN BY:	DATE:
Sidhu	03/02/11
CHECKED BY:	DATE:
Jagan	03/02/11
APPROVED BY:	DATE:
Farnell	17/02/11

Ξ:	DRAWI	ING TITLE:					
1	Waterproof USB 2.0 Jack						
Ē:	SIZE	DWG NO.	N410000004	ELEC	TRONIC FIL	_E	REV
1	A	SIZE DWG NO. A SCALE: NTS	M10002804	2UB3	2UB3001-W0000W		
Ξ: 1	SCAL	E: NTS	U.O.M.: mm	•	SHEET:	1 OF	F 3

Dimensions : Millimetres



PART NO.

2UB3001-W05100

REVISIONS								
ECN#	REV	DESCRIPTION	DRAWN	DATE	CHECKD	DATE	APPRVD	DATE
-	Α	RELEASED	Sidhu	03/02/11	Jagan	03/02/11	Farnell	17/02/11

Specifications:

Waterproof rate : IP67.

IP67 : Immersed in 1M water for 30 minutes.

Electrical Characteristics:

 $\begin{array}{ll} \mbox{Rating} & : \mbox{30V 1A}. \\ \mbox{Maximum Contact resistance} & : \mbox{30m}\Omega \mbox{ (Initial)}. \end{array}$

 $\begin{array}{lll} \mbox{Dielectric with standing voltage} & : 500\mbox{V ac for one minute.} \\ \mbox{Minimum insulation resistance} & : 100\mbox{M}\Omega & \mbox{Measured by 500 V dc.} \\ \mbox{Other general specifications to refer 2UB1518 series specifications.} \end{array}$

Maximum insertion force : 3.5 KGF.
Minimum withdraw force : 0.5 KGF.

To conform to singatron hazardous substance free specifications.

For panel thickness maximum of 4.0mm.

Specifications Table

Description	Material	Plating and Colour
Wafer	5 Pin 2.54 Pitch	Black
PCB	FR-4	Green
O-Ring	EPDM	
Sealing Nut	PPE	Black
Screw Nut		
USB A Jack	P/N:2UB1518-000111	N/A
Housing	PPE	Black

This data sheet and its contents (the "Information") belong to the Premier Farnell Group (the "Group") or are licensed to it. No licence is granted for the use of to their than for information purposes in connection with the products to which it relates. No licence of any intellectual property rights is granted. The information is subject to change without notice and replaces all data sheets previously supplied. The Information supplied is believed to be accurate out the Compt assumes no responsibility for its occuracy or dealered to the accurate out the Compt assumes no responsibility for securacy or data sheet should check for themselves the Information and the suitability of the products for their purpose and not make any assumptions based on information included or omitted. Liability for loss or damage resulting from any reliance on the Information or use of It (including liability resulting from engliquence or where the Group was aware of the possibility of such loss or damage arising is excluded. This will not operate to limit or restrict the Corpus liability for death or personal injury resulting from its negligence.

TOLERANCES:

UNLESS OTHERWISE
SPECIFIED,
DIMENSIONS ARE
FOR REFERENCE
PURPOSES ONLY.

DRAWN BY:	DATE:
Sidhu	03/02/11
CHECKED BY:	DATE:
Jagan	03/02/11
APPROVED BY:	DATE:
Farnell	17/02/11

Ξ:	DRAWI	NG TITLE:					
1	Waterproof USB 2.0 Jack						
ī: 1	SIZE A	DWG NO.	M10002804	ELEC 2UB3	REV A		
:: 1	SCALE: NTS		U.O.M.: mm		SHEET: 2 OF		



PART NO.

2UB3001-W05100

		REVISIONS						
ECN#	REV	DESCRIPTION	DRAWN	DATE	CHECKD	DATE	APPRVD	DATE
-	Α	RELEASED	Sidhu	03/02/11	Jagan	03/02/11	Farnell	17/02/11

Part Number Table

Description	Part Number			
Jack, USB, Panel Mount, IP67	2UB3001-W05100			

http://www.farnell.com

http://www.newark.com

http://www.cpc.co.uk

(the "Group") or are licensed to it. No licence is granted for the use of it other than for information purposes in connection with the products to which it relates. No licence of any intellectual property rights is granted. The Information is subject to change with unforce and replaces aid data sheets previously supplied. The Information supplied is believed to be accurate but the Group assumes no responsibility for its accuracy or completeness, any error in or omission from it not for any use made of it. Uses of this data sheet should check for themselves the information and the suitability of the products for their purpose and not make any assumptions based on information included or control to the propose and the products of the programme and the product of the possibility of such loss or damage artising is excluded. This will not operate to limit or restrict the Group's liability for death or personal injury resulting from 1s negligence.

TOLERANCES:
UNLESS OTHERWISE SPECIFIED, DIMENSIONS ARE FOR REFERENCE PURPOSES ONLY.
I OKI OSES ONEI.

DRAWN BY:	DATE:
Sidhu	03/02/11
CHECKED BY:	DATE:
Jagan	03/02/11
APPROVED BY:	DATE:
Farnell	17/02/11

Waterproof USB 2.0 Jack						
size A	DWG NO.	M10002804	ELEC 2UB3	REV A		
SCALE: NTS		U.O.M.: mm		SHEET: 3 OF	3	