TOSHIBA Photocoupler GaAs Ired & Photo-Thyristor

TLP541G,TLP542G

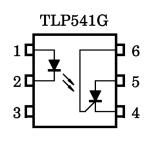
Programmable Controllers AC-Output Module Solid State Relay

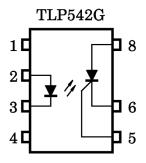
The TOSHIBA TLP541G consists of a photo-thyristor optically coupled to a gallium arsenide infrared emitting diode in a six lead plastic DIP

The TOSHIBA TLP542G consists of a photo-thyristor optically coupled to a gallium arsenide infrared emitting diode in a seven lead plastic DIP package.

- Peak off-state voltage: 400 V (min.)
- Trigger LED current: 7 mA (max.)
- On-state current: 150 mA (max.)
- Isolation voltage: 2500 V_{rms} (min.)
- UL recognized: UL1577, file no. E67349

Pin Configuration (top view)

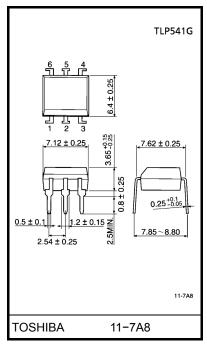




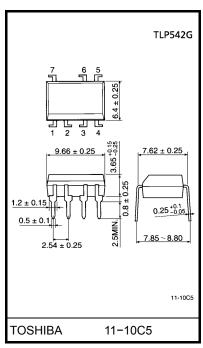
- 1: ANODE
- 2: CATHODE
- 3: N.C.
- 5: ANODE
- 4: CATHODE
- 6: GATE

- 1 : N.C.
- 2: ANODE
- 3: CATHODE
- 4 : N.C.
- 5: GATE
- 6: CATHODE
- 7: ANODE

Unit in mm



Weight: 0.4 g



Weight: 0.53 g



Maximum Ratings (Ta = 25°C)

	Characteristic	Symbol	Rating	Unit	
	Forward current	l _F	70	mA	
	Forward current derating (Ta ≥ 25°C)	ΔI _F / °C	-0.7	mA / °C	
LED	Peak forward current (100 µs pulse, 100 pps)	I _{FP}	1	Α	
	Reverse voltage	V _R	5	V	
	Junction temperature	Tj	125	°C	
	Peak forward voltage ($R_{GK} = 27k\Omega$)	V_{DRM}	400	V	
	Peak reverse voltage ($R_{GK} = 27k\Omega$)	V_{RRM}	400	V	
ō	On-state current	I _{T (RMS)}	150	mA	
Detector	On–state current derating (Ta ≥ 25°C)	ΔI _T / °C	-2.0	mA / °C	
ă	Peak one cycle surge current	I _{TSM}	2	Α	
	Peak reverse gate voltage	V_{GM}	- 5	V	
	Junction temperature	Tj	100	°C	
Storag	Storage temperature range		-55~125	°C	
Opera	Operating temperature range		-30~100	°C	
Lead s	Lead soldering temperature (10 s)		260	°C	
Isolatio	on voltage (AC, 1 min., R.H. ≤ 60%) (Note)	BVS	2500	V _{rms}	

(Note) Device considered a two terminal device: LED side pins shorted together and detector side pins shorted together.

Recommended Operating Conditions

Characteristic	Symbol	Min.	Тур.	Max.	Unit
Supply voltage	V _{AC}	_	_	120	V _{ac}
Forward current	IF	10	16	25	mA
Operating temperature	T _{opr}	-30	_	85	°C
Gate to cathode resistance	R _{GK}	_	27	33	kΩ
Gate to cathode capacity	C _{GK}	_	0.01	0.1	μF

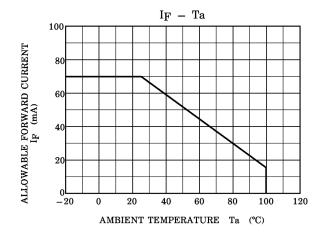


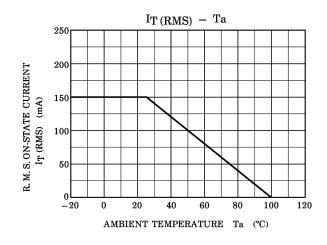
Individual Electrical Characteristics (Ta = 25°C)

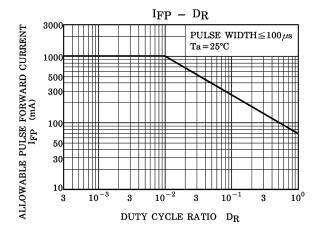
Characteristic		Symbol	Test Condition		Min.	Тур.	Max.	Unit
LED	Forward voltage	V _F	I _F = 10 mA		1.0	1.15	1.3	V
	Reverse current	I _R	V _R = 5 V		_	_	10	μΑ
	Capacitance	C _T	V = 0, f = 1 MHz		_	30	_	pF
Detector	Off-state current	I _{DRM}	Par = 27 kO	Ta = 25°C	_	10	5000	nA
				Ta = 100°C	_	1	100	μΑ
	Reverse current	I _{RRM}	V _{KA} = 400 V	Ta = 25°C	_	10	5000	nA
			$R_{GK} = 27 \text{ k}\Omega$	Ta = 100°C	_	1	100	μΑ
	On-state voltage	V _{TM}	I _{TM} = 100 mA		_	0.9	1.3	V
	Holding current	lн	R _{GK} = 27 kΩ		_	0.2	1	mA
	Off-state dv/dt	dv/dt	V _{AK} = 280 V, R _{GK} = 27 kΩ		5	10	_	V/µs
	Compositorios	0	V = 0, f = 1 MHz A	node to gate	_	20	_	
	Capacitance	Cj	G	ate to cathode	_	350	_	pF

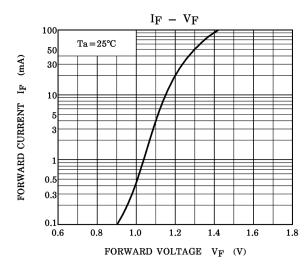
Coupled Characteristics (Ta = 25°C)

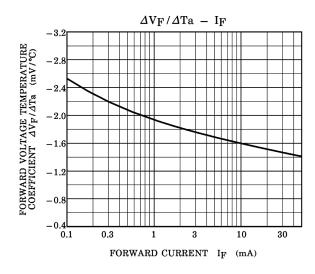
Characteristic	Symbol	Test Condition	Min.	Тур.	Max.	Unit
Trigger LED current	I _{FT}	V_{AK} = 6 V, R_{GK} = 27 k Ω	1	4	7	mA
Turn-on time	t _{on}	I_F = 50 mA, R_{GK} = 27 kΩ	_	10	_	μs
Capacitance (input to output)	CS	V _S = 0, f = 1 MHz	_	0.8	_	pF
Isolation resistance	R _S	V _S = 500 V, R.H. ≤ 60%	_	10 ¹¹	_	Ω
Isolation voltage	BVS	AC, 1 minute	2500	_	_	V _{rms}

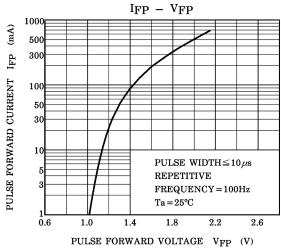


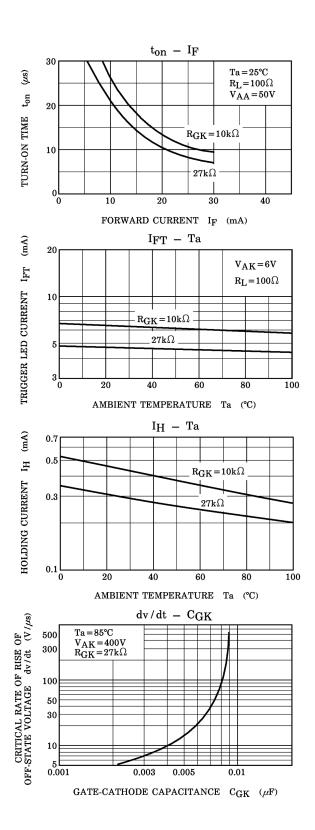


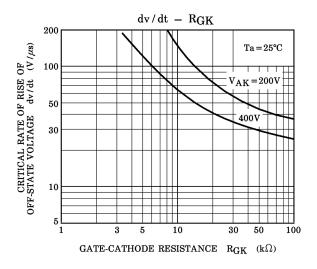


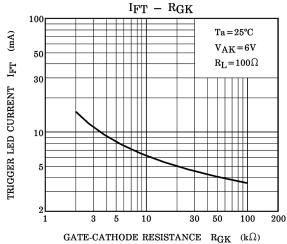


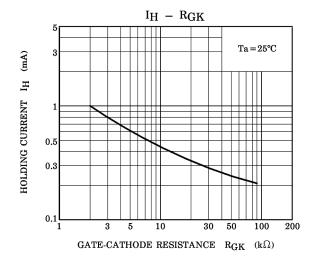












RESTRICTIONS ON PRODUCT USE

20070701-EN

- The information contained herein is subject to change without notice.
- TOSHIBA is continually working to improve the quality and reliability of its products. Nevertheless, semiconductor devices in general can malfunction or fail due to their inherent electrical sensitivity and vulnerability to physical stress. It is the responsibility of the buyer, when utilizing TOSHIBA products, to comply with the standards of safety in making a safe design for the entire system, and to avoid situations in which a malfunction or failure of such TOSHIBA products could cause loss of human life, bodily injury or damage to property.
 In developing your designs, please ensure that TOSHIBA products are used within specified operating ranges as set forth in the most recent TOSHIBA products specifications. Also, please keep in mind the precautions and conditions set forth in the "Handling Guide for Semiconductor Devices," or "TOSHIBA Semiconductor Reliability Handbook" etc.
- The TOSHIBA products listed in this document are intended for usage in general electronics applications (computer, personal equipment, office equipment, measuring equipment, industrial robotics, domestic appliances, etc.). These TOSHIBA products are neither intended nor warranted for usage in equipment that requires extraordinarily high quality and/or reliability or a malfunction or failure of which may cause loss of human life or bodily injury ("Unintended Usage"). Unintended Usage include atomic energy control instruments, airplane or spaceship instruments, transportation instruments, traffic signal instruments, combustion control instruments, medical instruments, all types of safety devices, etc.. Unintended Usage of TOSHIBA products listed in his document shall be made at the customer's own risk.
- The products described in this document shall not be used or embedded to any downstream products of which manufacture, use and/or sale are prohibited under any applicable laws and regulations.
- The information contained herein is presented only as a guide for the applications of our products. No
 responsibility is assumed by TOSHIBA for any infringements of patents or other rights of the third parties which
 may result from its use. No license is granted by implication or otherwise under any patents or other rights of
 TOSHIBA or the third parties.
- GaAs(Gallium Arsenide) is used in this product. The dust or vapor is harmful to the human body. Do not break, cut, crush or dissolve chemically.
- Please contact your sales representative for product-by-product details in this document regarding RoHS
 compatibility. Please use these products in this document in compliance with all applicable laws and regulations
 that regulate the inclusion or use of controlled substances. Toshiba assumes no liability for damage or losses
 occurring as a result of noncompliance with applicable laws and regulations.