
HOA1886 Transmissive Sensor

FEATURES

- Choice of phototransistor or photodarlington
- Ambient light and dust protective filter
- 0.200 in.(5.08 mm) slot width



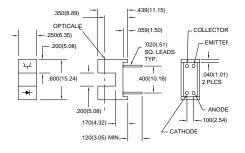
DESCRIPTION

The HOA1886 series consists of an infrared emitting diode facing an NPN silicon phototransistor (HOA1886-013) encased in a black thermoplastic housing with IR transmissive inserts which form the optical windows. This arrangement provides excellent protection against ambient light while eliminating aperture openings which could be clogged by airborne contaminants. Detector switching takes place whenever an opaque object passes through the slot between emitter and detector. The HOA1886 series employs plastic molded components and has a 0.050 in.(1.27 mm) x 0.060 in.(1.52 mm) vertical aperture information see SEP8506/8706, SDP8406, and SDP8106.

Housing material is polycarbonate. Housings are soluble in chlorinated hydrocarbons and ketones. Recommended cleaning agents are methanol and isopropanol.

OUTLINE DIMENSIONS in inches (mm) Tolerance 3 plc decimals ±0.010(0.25) 2 plc decimals ±0.020(0.51)

2 plc decimals ±0.020(0.51)



DIM_056.ds4

334

Honeywell

Honeywell reserves the right to make changes in order to improve design and supply the best products possible.

HOA1886

Transmissive Sensor

ELECTRICAL CHARACTERISTICS (25°C unless otherwise noted)								
PARAMETER	SYMBOL	MIN	TYP	MAX	UNITS	TEST CONDITIONS		
IR EMITTER								
Forward Voltage	VF			1.6	V	l⊧=20 mA		
Reverse Leakage Current	IR			10	μA	V _R =3 V		
DETECTOR Collector-Emitter Breakdown Voltage HOA1886-011, -012 HOA1886-013	V(BR)CEO	30 15			V	I _C =100 μΑ		
Emitter-Collector Breakdown Voltage	V _{(BR)ECO}	5.0			V	I _E =100 μA		
Collector Dark Current HOA1886-011, -012 HOA1886-013	ICEO			100 250	nA	V _{CE} =10 V I⊧=0		
COUPLED CHARACTERISTICS On-State Collector Current HOA1886-011 HOA1886-012 HOA1886-013	Ic(on)	0.3 1.8 4.0			mA	Vce=5 V I⊧=20 mA		
Collector-Emitter Saturation Voltage HOA1886-011 HOA1886-012 HOA1886-013	Vce(sat)			0.4 0.4 1.1	V	Ιε=20 mA Ι _C =40 μΑ Ις=230 μΑ Ις=500 μΑ		
Rise And Fall Time HOA1886-011, -012 HOA1886-013	t _r , t _f		15 75		μs	Vcc=5 V, lc=1 mA RL=1000 Ω RL=100 Ω		

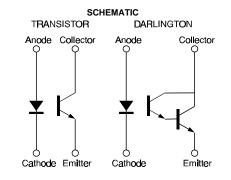
ABSOLUTE MAXIMUM RATINGS

(25°C Free-Air Temperature unless otherwise noted)

Operating Temperature Range	-40°C to 85°C
Storage Temperature Range	-40°C to 85°C
Soldering Temperature (5 sec)	240°C
IR EMITTER	
Power Dissipation	100 mW (1)
Reverse Voltage	3 V
Continuous Forward Current	50 mA
DETECTOR	
Collector-Emitter Voltage	30 V
Emitter-Collector Voltage	5 V
Power Dissipation	100 mW (1)
Notes	

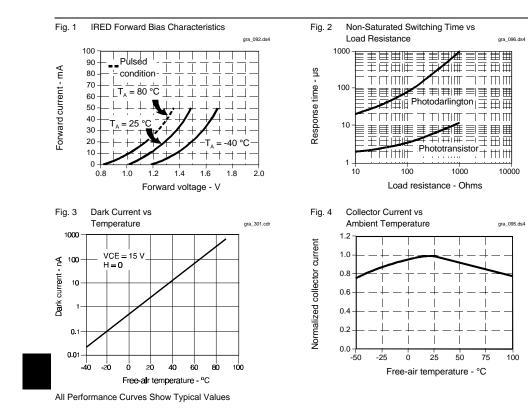


Honeywell reserves the right to make changes in order to improve design and supply the best products possible.



Honeywell

HOA1886 Transmissive Sensor



Honeywell

Honeywell reserves the right to make changes in order to improve design and supply the best products possible.



Honeywell reserves the right to make changes in order to improve design and supply the best products possible.

Honeywell