

Programmable Terminal

NV Series

Compact and Simple, Extremely High Cost Performance



» The Best PT for Package PLCs

» A Lineup of 14 Models That Redefine "Compact"

realizing

The Best PT for Package PLCs — NV

The NV Series of compact Programmable Terminals meet the basic needs for enhanced visibility, simplicity, and cost, and they go even further to provide superior PLC compatibility, easy operation, and cost performance.

Line A Progress Mon

stands for the three benefits

Value Visiblity

Easy design work and superior PLC compatibility

Beautiful, easy-to-understand displays

Variation A lineup of ten 3-inch models for easy selection

Visibility

Beautiful, Easy-to-understand Displays

Instantly know the system status

It is obvious in three color LED backlight

The monochrome models provide three backlight colors to perform status displays. For example, use green for normal operation, orange for user controls, and red for errors so that the operating status can be seen at a glance.

■ NV ■ W-MG Teaching Scr. BUSY

Teaching Scr. BUSY

Easy Visual Recognition

True Type Fonts for Flexible Screen Designs

You can use True Type fonts in a wide range of sizes from 10 to 240 dots to flexibly design beautiful screens.

■ True Type Fonts

best Windows®

MSGoth, MSPGoth, MS Serif Arial Courier New Any size of many Windows Fonts Can be Used

Value

Easy Designing

The slim design of NV-series PTs requires very little installation space.

Vertical Installation

The PT can be installed vertically to enable more applications. This enables more flexible designs.



Global Application

Multi-language Support and Safety Standard Compliance

You can switch parts labels and languages. Record up to sixteen character strings in different languages and change all labels at the same time. Switching the language during operation is also very easy. International safety standards have also been met so that you can easily export equipment or transport equipment overseas.













Handle Devices from Various Manufacturers Global Multivendor Support

You can connect the PT to OMRON or Mitsubishi Electric PLCs or to PLCs from many other global manufacturers. This lets you connect the NV-series PTs without changing the PLC. You can easily use a different PLC manufacturer for each project.



OMRON, Mitsubishi Electric, Keyence, Hitachi, Allen-Bradley, Siemens, etc.

Variation

A Lineup of 14 Models That Form a New Standard for Small PTs

The lineup includes compact and horizontal models from 3.1-inch to 4.6-inch and QVGA models. Select the size and price that are best for each system.



Monochrome STN

A 5-V model is available that can



128 × 64 dots LEDs, 3 colors (green, orange, and red)





NV4W **Monochrome STN**



2 grayscale levels or 8 grayscale levels





Display colors : Monochrome 2 grayscale levels or 8 grayscale levels

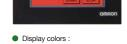
Backlight : LEDs, 3 colors (white, pink, and red)



Monochrome STN







Monochrome , 2 gravscale levels 320 × 240 dots

Backlight :

Backlight : White LED

320 x 240 dots

Easy Connection to External Devices for Easy Maintenance

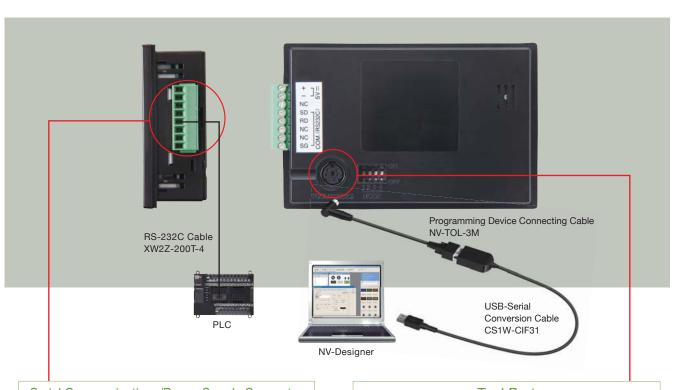


Battery-free Operation

Internal Storage of Required Data in the PT

An NV-series PT can be operated without a battery. No maintenance battery is required.

- Data Backed Up without a Battery
- NV Configuration · Base Screens
 - · Write Address Data
- · Keyboard Screens · Flow Display Data



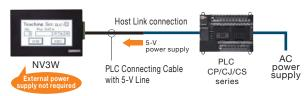
Serial Communications/Power Supply Connector



Supply Power from the PLC NV3W Only

With 5-V NV3W models, 5-V can be supplied from the PLC via the PLC Connecting Cable. This reduces wiring work and eliminates the need for a special power supply for the PT.

■ Supplying 5-V from the PLC

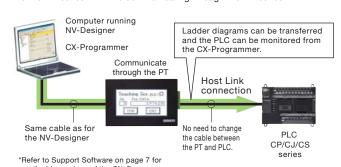


*An XW2Z-200T-4 PLC Connecting Cable is required to supply power from the PLC. *With 24-V PTs, power must be supplied from an external power supply.

Tool Port

Transfer Ladder Programs and PT Screens without Changing the Cable

Ladder programs can be transferred, debugged, or monitored for an OMRON PLC from the CX-Programmer running on a computer connected to the NV-series PT while communicating through the NV-series PT.





NV4W-MR 1 Monochrome STN

Battery-free Operation

Internal Storage of Required Data in the PT

An NV-series PT can be operated without a battery. No maintenance battery is required.

- Data Backed Up without a Battery
- · Base Screens
- NV Configuration Recipes Write Address Data
- · Flow Display Data · Keyboard Screens

This connector supplies 24 VDC.

Optional Battery



Back up PLC memory in the PT with an optional battery.

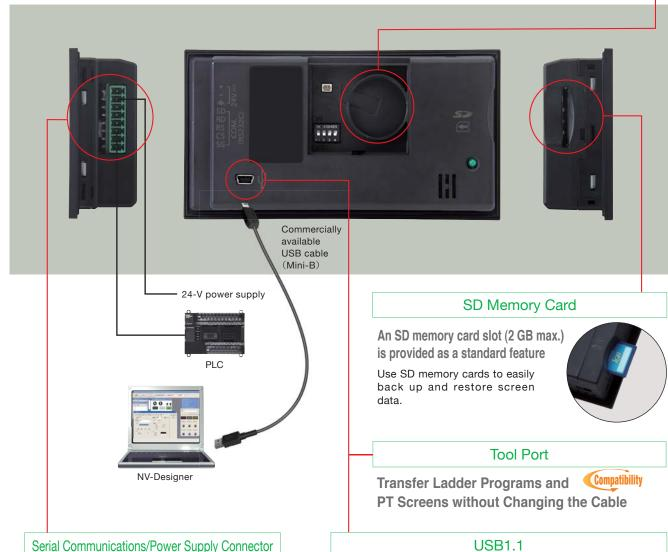
An optional battery can be mounted in an NV4Q PT to back up specified addresses from PLC memory. This allows you, for example, to back up memory areas that are not held in the PLC when using a CP1E PLC without a battery.

■ Data That Can Be Backed Up with a Battery

Up to 24 words of · Internal PT memory

PLC memory Alarm history Clock data Password

CP1E



High-speed Screen Transfers with Commercially Available USB Cable

A USB interface is provided to effectively use computer software environments. Screens that are created on the computer can be quickly transferred to the PT using a commercially available USB cable (Mini-B).







NV3Q-SW 1

Battery-free Operation

Internal Storage of Required Data in the PT

An NV-series PT can be operated without a battery. No maintenance battery is required.

■ Data Backed Up without a Battery

- · NV Configuration
- · Recipes
- · Base Screens
- · Write Address Data
- · Keyboard Screens
- · Flow Display Data

Data required for

operation is backed up

Optional Battery



Back up PLC memory in the PT with an optional battery.

An optional battery can be mounted in an NV3Q PT to back up specified addresses from PLC memory. This allows you, for example, to back up memory areas that are not held in the PLC when using a CP1E PLC without a battery.

Data That Can Be Backed Up with a Battery

- PLC memory
- · Up to 24 words of · Internal PT memory · Alarm history
- · Clock data
- Password



Commercially available USB 24-V power supply cable (TYPE-B) 00 .. NV-Designer Serial Communications/Power Supply Connector Tool Port This connector supplies 24 VDC. Compatibility Transfer Ladder Programs and PT Screens without Changing the Cable

SD Memory Card

An SD memory card slot (2 GB max.)* is provided as a standard feature

Use SD memory cards to easily back up and restore screen data.

*The capacity of the SD memory card is 32 MB to 1 GB for PT system program version

High-speed Screen Transfers with Commercially Available USB Cable

A USB interface is provided to effectively use computer software environments. Screens that are created on the computer can be quickly transferred to the PT using a commercially available USB cable (TYPE-B).

USB1.1

1.0 🗆 .

NV-series

CSM NV-series DS E 2 1

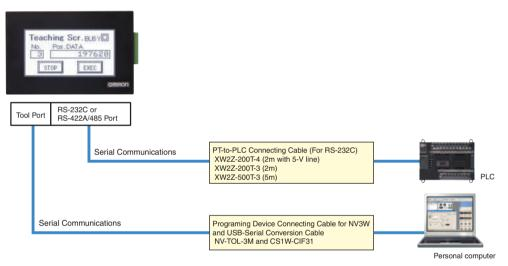
Compact and Simple, Extremely High Cost Performance

- The lineup includes compact and horizontal models from 3.1-inch to 4.6-inch and QVGA models.
- Trur Type Fonts for Flexible Screen Designs.
- · Space-saving Installation.
- Multi-language Support and Safety Standard Compliance.

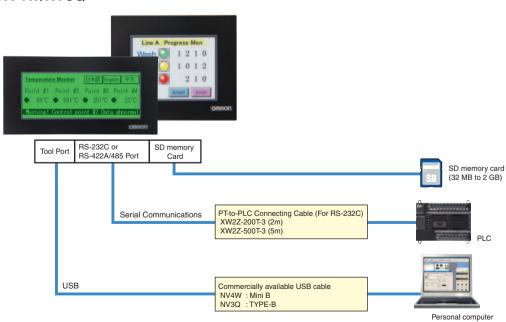


System Configuration

NV3W



NV4W/NV3Q



7

NV-series

Ordering Information

International Standards

- The standards are abbreviated as follows: U: UL, U1: UL (Class I Division 2 Products for Hazardous Locations),
 C: CSA, UC: cULus, UC1: cULus (Class I Division 2 Products for Hazardous Locations), CU: cUL, N: NK, L: Lloyd, and CE: EC Directives.
- Contact your OMRON representative for further details and applicable conditions for these standards.

Programmable Terminals

Product name	Specifications					Madal	Ctondo
	Screen size	Number of dot	Communications	Power supply voltage	Backlight	Model	Standards
		128 × 64 dots	RS-232C	5 VDC	LEDs, 3 colors (green, orange, and red)	NV3W-MG20L	
	3.1-in, STN monochrome		RS-232C	24 VDC		NV3W-MG20	UC, CE
NIVOW	monocmome		RS-422A/485	24 VDC		NV3W-MG40	
NV3W	3.1-in, STN monochrome	128 × 64 dots	RS-232C	5 VDC	LEDs, 3 colors (white, pink, and red)	NV3W-MR20L	
			RS-232C	24 VDC		NV3W-MR20	UC, CE
			RS-422A/485	24 VDC		NV3W-MR40	
	4.6-in, STN monochrome	320 × 120 dots	RS-232C	24 VDC	LEDs, 3 colors (green, orange, and red)	NV4W-MG21 NE	W
			RS-422A/485	24 VDC		NV4W-MG41 <u>NE</u>	W UC, CE
NV4W	4.6-in, STN monochrome	320 × 120 dots	RS-232C	24 VDC	LEDs, 3 colors (white, pink, and red)	NV4W-MR21 NE	
			RS-422A/485	24 VDC		NV4W-MR41 <u>NE</u>	W UC, CE
NV3Q	3.6-in, STN monochrome	320 × 240 dots (QVGA)	RS-232C	24 VDC	LEDs, 3 colors (white, pink, and red)	NV3Q-MR21	
			RS-422A/485	24 VDC		NV3Q-MR41	UC, CE
	3.6-in, STN color	STN 320 × 240 dots (QVGA)	RS-232C	24 VDC	White LED	NV3Q-SW21	110.05
			RS-422A/485	24 VDC		NV3Q-SW41	UC, CE

Programming Devices

Product name	Specifications	Number of licenses	Media	Model	Standards
FA Integrated Tool Package CX-One Lite Ver.4.□	CX-One Lite is a subset of the complete CX-One package that provides only the Support Software required for micro PLC applications. *1 CX-One Lite runs on the following OS. OS: Windows XP (Service Pack 3 or higher), Vista or 7 Note: Except for Windows XP 64-bit version CX-One Lite Ver. 4. includes NV-Designer Ver.1	1 license	CD	CXONE-LT01C-V4 <u>NEW</u>	-
FA Integrated Tool Package CX-One Ver. 4.□	CX-One is a comprehensive software package that integrates the Support Software for OMRON PLCs and components. *2 CX-One runs on the following OS. OS: Windows XP (Service Pack 3 or higher), Vista or 7 Note: Except for Windows XP 64-bit version CX-One Ver. 4.□ includes NV-Designer Ver.1.□.	1 license *3	DVD *4	CXONE-AL01D-V4 <u>NEW</u>	-

Note: NV-Designer version 1.0 or higher is required to use the NV3W and NV3Q.

NV-Designer version 1.1 or higher is required to use the NV4W.

- *1. CX-One Lite Ver.4. provides the following Support Software: Micro PLC Edition CX-Programmer Ver.9., CX-Integrator Ver.2., Switch Box Utility Ver.1., CX-Simulator Ver.1., CX-Drive Ver.2., CX-Designer Ver.3., NV-Designer Ver.1., CX-Thermo Ver.4., CX-Configurator FDT Ver.1., R134).

 *2. For details, repears one shellow for the CX One (0. 40.00 or 50.00 or 50.0
- *3. Multi licenses are available for the CX-One (3, 10, 30 or 50 licenses).
- *4. The CX-One is also available on CD (CXONE-AL C-V4).

Options (Sold separately)

Product name		Specifications	Model	Standards		
PT-to-PLC Connecting Cable		For the NV3W with 5-V power (NV3W-MG20L/MR20L only)	Length: 2m	XW2Z-200T-4 *1		
		For the NV3W, NV4W, and NV3Q	Length: 2m	XW2Z-200T-3	_	
		For the NV3W, NV4W, and NV3Q	Length: 5m	XW2Z-500T-3		
Drogramming		For the NV3W	Length: 3m	NV-TOL-3M	_	
Programming Device Connecting Cable *2	USB-Serial Conversion Cable	For the NV3W Use this Cable together with the NV-TOL-3M to connect to a USB connector on the computer. Note: The enclosed USB driver must be installed.	Length: 0.5m	CS1W-CIF31	N	
Waterproof Packings		For the NV3W, contains 10 packings. One Packing is prestandard feature.	NV3W-RP001	_		
		For the NV4W, contains 10 packings. One Packing is prestandard feature.	NV4W-RP001 <u>NEW</u>	_		
		For the NV3Q, contains 10 packings. One Packing is prostandard feature.	NV3Q-RP001	-		
Battery *3		For the NV4W and NV3Q	NV-BAT01	_		
Display Protective Sheets		For the NV3W, contains 10 sheets	NV3W-KBA04	_		
		For the NV4W, contains 10 sheets	NV4W-KBA04 <u>NEW</u>	_		
		For the NV3Q, contains 10 sheets	NV3Q-KBA04	_		
Attachment		NP3 Series to NV3Q Series		NV3Q-ATT02	_	

^{\$1.} If the XW2Z-200T-4 Cable is used with the NV3W, 5 V can be supplied from the CS/CJ/CP-series PLCs instead of from an external power supply. Refer to the NV-series PT Setup Manual (Cat.No V103) for details.

*2. For NV3Q, use commercially available USB cable (TYPE-B).
For NV4W, use commercially available USB cable (Mini B).

*3. Cannot be used for the NV3W.

NV-series

Specifications

General Specifications

Item	Specifications				
Model	NV3W-M□20/M□40	NV3W-M□20L	NV4W-M□21/M□41	NV3Q-MR□1	NV3Q-SW□1
Rated power supply	24 VDC	5 VDC	24 VDC		
Operating voltage range	21.6 to 26.4 VDC	4.5 to 5.5 VDC	21.6 to 26.4 VDC		
Current consumption	2 W max. (80 mA max.)	1 W max. (200 mA max.)	1.7 W max. (70 mA max.)	2.4 W max. (100 mA max.)	3.6 W max. (150 mA max.)
Ambient operating temperature	0 to 50 °C				
Ambient operating humidity	20% to 85% (with no condensation)				
Ambient storage temperature	-20 to 60 °C				
Ambient storage humidity	10% to 85% (with no condensation)				
Dielectric strength	Between the power supply terminals and the case 500 VAC for 1 min with a cutoff current of 10 mA (at initial state)				
Insulation resistance	Between the power supply terminals and the case 100 MΩ (at 500 VDC) (at initial state)				
Vibration resistance	10 to 55 Hz with 0.75-amplitude for 10 min each in X, Y, and Z directions, 1 sweep per min 5 to 9 Hz, 3.5-mm single amplitude, 9 to 150 Hz, 9.8 m/s², 10 times each in X, Y, and Z directions, 1 sweep per min 10 to 55 Hz with 0.75-amplitude for 10 min each in X, Y, and Z directions, 1 sweep per min 11 to 55 Hz with 0.75-amplitude for 10 min each in X, Y, and Z directions, 1 sweep per min				
Shock resistance	98m/s² 4 times each in X, Y, and Z directions 147m/s² 3 times each in X, Y, and Z directions 147m/s² 3 times each in X, Y, and Z directions 98m/s² 4 times each in X, Y, and Z directions			Y, and Z directions	
Noise immunity	1,000 Vp-p with pulse widths of 50 ns and 1 µs between power supply terminals (via simulator)				
Resistance to environment	For NV3W and NV3Q IP65 (at initial state), For NV4W IP67 (at initial state) Dust proof and drip proof only from the front of the panel (using Waterproof Packing at the contact surface with the panel) Replace the Waterproof Packing each time you reinstall the PT.				
Battery life expectancy	-		Battery life expectancy: 5 yr (at 25 °C) * Battery life expectancy: 5 yr (at 25 °C) *		Battery life expectancy: 3 yr (at 25 °C) *
Safety standards	UL 508 and EC Directives	i	•		
Weight	160 g max. 240 g max.				

^{*}The SRAM (internal RAM) is backed up by the battery. If backing up the data is required, purchase the NV-BAT01 Battery separately.

Performance Specifications

Item		Specifications				
Model		NV3W-MG□□ (L)/MR□□ (L) NV4W-M□21/M□41		NV3Q-MR□1/ SW□1		
Display device		STN monochrome LCD		NV3Q-MR: STN monochrome LCD NV3Q-SW: STN color LCD		
Number of o	lots	$128 \times 64 \text{ dots } (H \times V)$ $320 \times 120 \text{ dots } (H \times V)$		320 × 240 dots (H × V)		
Effective display size		70 × 35 mm (H × V)	109 × 41 mm (H × V)	71 × 53 mm (H × V)		
Service Life		50,000 hours min. *1				
Backlights		NV3W-MG: LED backlights, 3 colors (green, orange, and red) NV3W-MR: LED backlights, 3 colors (white, pink, and red)	NV4W-MG: LED backlights, 3 colors (green, orange, and red) NV4W-MR: LED backlights, 3 colors (white, pink, and red)	NV3Q-MR: LED backlights, 3 colors (white, pink, and red) NV3Q-SW: LED backlight, 1 color (white)		
	Method	Analog resistance membrane				
	Operating force	0.5 N max.	0.8 N max.			
Touch switches	Life expectancy	100 million operations min. (at 25 °C)				
OWNEDNICO	Switches	50 max. per screen *2	100 max. per screen *2			
	Size	8 dots × 8 dots min. *3				
External memory		_	SD memory card (32 MB to 2 GB) *4 Manufacturers for which operation has been confirmed: Panasonic SD standard *5			
Host communic ations		NV3W-M□20(L): RS-232C (not isolated), Transmission distance: 15 m, Connector: 8-pin NV3W-M□40: RS-422A/485 (not isolated), Transmission distance: 500 m, Connector: 8-pin	NV4W-M□21: RS-232C (not isolated), Transmission distance: 15 m, Connector:8-pin NV4W-M□41: RS-422A/485 (not isolated), Transmission distance: 500 m,Connector: 8-pin	NV3Q-□□21: RS-232C (not isolated), Transmission distance: 15 m, Connector: 8-pin NV3Q-□□41: RS-422A/485 (not isolated), Transmission distance: 500 m, Connector: 8-pin		
Support Software communic ations	Tool Port	RS-232C (not isolated) via Mini DIN 5-pin connector	_	_		
	USB port	_	USB 1.1 Mini-B, Transmission distance: 5 m max.	USB 1.1 TYPE-B, Transmission distance: 5 m max.		
Applicable Support Software		NV-Designer version 1.0 or higher (Included with CX-One version 3.2 or in CX-One Lite version 4.0.)	NV-Designer version 1.1 or higher (Included with CX-One version 4.03 or in CX-One Lite version 4.03.)	NV-Designer version 1.0 or higher (Included with CX-One version 3.2 or in CX-One Lite version 4.0.)		

^{*1.} This is the estimated time before brightness is reduced by half at room temperature and humidity. It is not a guaranteed value.

^{*2.} The estimate applies to operation when only custom switches are placed on the screen.

^{*3.} This value does not include 1-dot box of frame line.

^{*4.} The capacity of the SD memory card is 32 MB to 1 GB for PT system program version 1.0 ...

^{*5.} SD memory cards are shipped pre-formatted from the factory, so there is normally no need to format them. If an SD memory card is formatted with the standard formatting utility provided with a personal computer, its file system will not conform to the SD memory card standard. Always use the formatting software provided by SD memory card makers.

Applicable PLCs

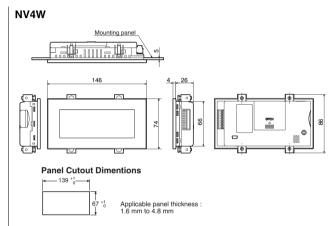
Company	Series
OMRON	CP Series
OMRON	CJ Series
OMRON	CS Series
OMRON	C Series
OMRON	CVM1/CV Series
OMRON	Temperature Controllers EJ1 Series
Yokogawa Electric	FA-M3 Series
Hitachi	EH-150EHV Series
Hitachi	EH150 Series
Hitachi	MICRO-EH Series
Hitachi	Web Controller

Company	Series	
Mitsubishi Electric	FX Series	
Mitsubishi Electric	Q Series	
Mitsubishi Electric	A Series	
Panasonic Electric Works	FP Series	
Toshiba Machine	TC mini Series	
Keyence	KV Series	
Allen-Bradley Models that support DF protocol	MicroLogix	
Allen-Bradley Models that support DF protocol	SLC-500 Series	
Siemens	S7-200 Series	
LG	MASTER-K Series	
Modbus	Models that support RTU protocol	

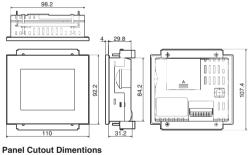
Note: Refer to "NV Series Programmable Terminals Host Connection Manual (Cat.No V105)" which is included in NV-Designer for information on combination use with each PLC Series.

Dimensions (Unit: mm)

NV3W 82 110 **Panel Cutout Dimentions** 105.0 +1 67.0 +1 Applicable panel thickness : 1.6 mm to 4.8 mm



NV3Q





Related Manuals

Cat. No	Model	Name
V103	NV3W, NV4W, NV3Q	NV Series Programmable Terminals Setup Manual
V104	NV3W, NV4W, NV3Q, NV-Designer	NV Series Programmable Terminals Programmig Manual
V105	NV3W, NV4W, NV3Q	NV Series Programmable Terminals Host Connection Manual

Read and Understand this Catalog

Please read and understand this catalog before purchasing the product. Please consult your OMRON representative if you have any questions or comments.

Warranty and Limitations of Liability

WARRANTY

OMRON's exclusive warranty is that the products are free from defects in materials and workmanship for a period of one year (or other period if specified) from date of sale by OMRON.

OMRON MAKES NO WARRANTY OR REPRESENTATION, EXPRESS OR IMPLIED, REGARDING NON-INFRINGEMENT, MERCHANTABILITY, OR FITNESS FOR PARTICULAR PURPOSE OF THE PRODUCTS. ANY BUYER OR USER ACKNOWLEDGES THAT THE BUYER OR USER ALONE HAS DETERMINED THAT THE PRODUCTS WILL SUITABLY MEET THE REQUIREMENTS OF THEIR INTENDED USE. OMRON DISCLAIMS ALL OTHER WARRANTIES, EXPRESS OR IMPLIED.

LIMITATIONS OF LIABILITY

OMRON SHALL NOT BE RESPONSIBLE FOR SPECIAL, INDIRECT, OR CONSEQUENTIAL DAMAGES, LOSS OF PROFITS OR COMMERCIAL LOSS IN ANY WAY CONNECTED WITH THE PRODUCTS, WHETHER SUCH CLAIM IS BASED ON CONTRACT, WARRANTY, NEGLIGENCE, OR STRICT LIABILITY.

In no event shall the responsibility of OMRON for any act exceed the individual price of the product on which liability is asserted. IN NO EVENT SHALL OMRON BE RESPONSIBLE FOR WARRANTY, REPAIR, OR OTHER CLAIMS REGARDING THE PRODUCTS UNLESS OMRON'S ANALYSIS CONFIRMS THAT THE PRODUCTS WERE PROPERLY HANDLED, STORED, INSTALLED, AND MAINTAINED AND NOT SUBJECT TO CONTAMINATION, ABUSE, MISUSE, OR INAPPROPRIATE MODIFICATION OR REPAIR.

Application Considerations

SUITABILITY FOR USE

OMRON shall not be responsible for conformity with any standards, codes, or regulations that apply to the combination of the product in the customer's application or use of the product.

Take all necessary steps to determine the suitability of the product for the systems, machines, and equipment with which it will be used.

Know and observe all prohibitions of use applicable to this product.

NEVER USE THE PRODUCT FOR AN APPLICATION INVOLVING SERIOUS RISK TO LIFE OR PROPERTY WITHOUT ENSURING THAT THE SYSTEM AS A WHOLE HAS BEEN DESIGNED TO ADDRESS THE RISKS, AND THAT THE OMRON PRODUCT IS PROPERLY RATED AND INSTALLED FOR THE INTENDED USE WITHIN THE OVERALL EQUIPMENT OR SYSTEM.

PROGRAMMABLE PRODUCTS

OMRON shall not be responsible for the user's programming of a programmable product, or any consequence thereof.

Disclaimers

CHANGE IN SPECIFICATIONS

Product specifications and accessories may be changed at any time based on improvements and other reasons. Consult with your OMRON representative at any time to confirm actual specifications of purchased product.

DIMENSIONS AND WEIGHTS

Dimensions and weights are nominal and are not to be used for manufacturing purposes, even when tolerances are shown.

PERFORMANCE DATA

Performance data given in this catalog is provided as a guide for the user in determining suitability and does not constitute a warranty. It may represent the result of OMRON's test conditions, and the users must correlate it to actual application requirements. Actual performance is subject to the OMRON Warranty and Limitations of Liability.

Note: Do not use this document to operate the Unit.

OMRON Corporation Industrial Automation Company

Tokyo, JAPAN

Contact: www.ia.omron.com

Regional Headquarters OMRON EUROPE B.V.

Wegalaan 67-69-2132 JD Hoofddorp The Netherlands Tel: (31)2356-81-300/Fax: (31)2356-81-388

OMRON ASIA PACIFIC PTE. LTD.

No. 438A Alexandra Road # 05-05/08 (Lobby 2), Alexandra Technopark, Singapore 119967 Tel: (65) 6835-3011/Fax: (65) 6835-2711 OMRON ELECTRONICS LLC

One Commerce Drive Schaumburg, IL 60173-5302 U.S.A. Tel: (1) 847-843-7900/Fax: (1) 847-843-7787

OMRON (CHINA) CO., LTD.

Room 2211, Bank of China Tower, 200 Yin Cheng Zhong Road, PuDong New Area, Shanghai, 200120, China Tel: (86) 21-5037-2222/Fax: (86) 21-5037-2200 Authorized Distributor:

© OMRON Corporation 2009 All Rights Reserved. In the interest of product improvement, specifications are subject to change without notice.

CSM_2_2_0311 Cat. No. V410-E1-02

0110 (0609)