COMI

THE FLEXIBLE, HIGH SPEED CONTROL SOLUTION



COM1 THE FLEXIBLE, HIGH SPEED CONTROL SOLUTION

Controlling Quality with this Exceptional Machine

Take control of your small machine applications with Omron's CQM1 PLC. It offers many hardware options, including multiple CPUs, power supplies and I/O modules with varying capabilities that make it an easy-to-customize fit for your control applications. In addition, its physical and performance features make it an attractive and practical solution for multiple small and medium sized control applications.

The versatile CQM1 offers seven CPUs with different performance levels and memory capacities. Standard features include high-speed counters and the ability to accept quadrature inputs at 2.5 kHz. Combine standard and special I/O for a customized solution to your application. Standard I/O modules feature a variety of input and output options. Among special I/O options are a DeviceNet slave, a highspeed remote I/O (CompoBus/S) master and temperature control. The CQM1 lets you mix and match the I/O to your application. Its unique connect-and-lock design does not require a back plane for quick, customized PLC configurations.

> In terms of performance, the CQM1 is one of the fastest PLCs in its class with an overhead processing speed of only 0.8 milliseconds. This fast processing speed reduces the CQM1's scan time and increases its operation speed.

CPUs

The CQM1's small size does not mean limited options or restricted memory. There are seven CPUs to choose from, all having large memory capacities that can be enhanced with optional memory cassettes (EPROM and EEPROM). These cassettes will prevent the CQM1's program memory from being accidentally lost and protect it during a power interruption. Complementing this large memory capacity is a 137-word command instruction set. Selected capabilities include: 16 DC inputs, direct hardware interrupts, a high-speed counter and a built-in RS-232 port. Other modules feature:

- · Built-in analog timers
- · 2 axis position control capabilities
- Built-in analog I/O
- Dual high speed (50 KHz) encoder interfaces or dual absolute encoder interfaces

Special I/O Modules

Address your particular needs with a combination of our special I/O modules. In addition to our B7A interface module that reduces I/O wiring, our remote I/O link module for distributed control applications and our high-speed CompoBus/S communications I/O, you have a choice of other modules that include:

- · Four-point analog input
- Two-point analog input
- DeviceNet
- Dual loop temperature control
- Direct sensor input

Standard I/O Modules

The input modules include AC or DC models with capacities ranging from eight to 32 points. The output models also have capacities ranging from eight to 32 points and the following outputs:

- Triac
- Transistor
- Relay

Power Supply Modules

Power your CQM1 with one of three power supply units: two AC modules – one with and one without a service power supply and DC module.

Standard Models

— Customize the CQM1 to your application by using the wide selection of units.

Power Supply Units

There are three available power supply units – one using 24 VDC and the rest using 100 to 240 VAC. The AC units come with or without a built-in 24 VDC service power supply.

Supply Voltage	24 VDC Service Power Supply	Supplied to Units (5V)	Model
100 to 240 VAC	None	3.6 A, 18 W	CQM1-PA203
50/60 Hz	0.5 A	6.0 A, 30 W (includes service supply)	CQM1-PA206
24 VDC	—	6.0 A, 30 W	CQM1-PD026



CPU Units


The CQM1 CPU units have 16 built-in DC inputs. Four of these inputs can be used as interrupt inputs and one can be used as a high-speed counter input.



Max. I/O Points	Program Capacity	DM Capacity	RS-232C Port	Analog Setting	Pulse I/O	ABS Interface	Built-in Analog I/O	Current Consumption	Model
128	3.2K words	1K words	_	_	_	_	—	800 mA, 5 VDC	CQM1-CPU11-E
			Yes	—	—	—		820 mA, 5 VDC	CQM1-CPU21-E
256	7.2K words	6K words	Yes	—	—	_	—		CQM1-CPU41-EV1
				Yes	—	_	—	820 mA, 5 VDC	CQM1-CPU42-EV1
				_	Yes	_	—	980 mA, 5 VDC	CQM1-CPU43-EV1
				_	_	Yes	_		CQM1-CPU44-EV1
				—	_		Yes		CQM1-CPU45-EV1

Note: The End Plate that covers the right side of the CQM1 is included with the CPU unit.

Memory Cassettes (optional)



Choose either the EEPROM or the EPROM Memory Cassette to enhance the CQM1's memory. They will prevent the CQM1's Program Memory and DM from being lost during power interruption. The program and data in DM can be transferred between the CPU unit's RAM and the Memory Cassette. Data cannot be written to EPROM from the CPU unit.

Memory	Capacity	Clock	Model
EEPROM	4K words		CQM1-ME04K
		Yes	CQM1-ME04R
	8K words		CQM1-ME08K
		Yes	CQM1-ME08R
EPROM			CQM1-MP08K
(IC socket only)		Yes	CQM1-MP04R

Clock Function

Clock and calendar data can be used in the program when a Memory Cassette with the clock function is installed.

Input Modules

Inputs	Input Points	Input Voltage	Configuration	Model
DC	8	12 to 24 VDC	Independent contacts	CQM1-ID211
	16	12 VDC	16 points/	CQM1-ID111
		24 VDC	common	CQM1-ID212
	32	12 VDC	32 points/	CQM1-ID112
		24 VDC	common	CQM1-ID213
AC	8	100 to 240 VAC	8 points/	CQM1-IA121
		200 to 240 VAC	common	CQM1-IA221



Output Modules

Outputs	Output Points	Max. Switching Voltage	Configuration	Model
Contact	8	250 VAC/ 24 VDC	Independent contacts	CQM1-OC221
	16		16 pts/ common	CQM1-OC222
	8		Independent	CQM1-OC224
Transistor	8	24 VDC	8pts/common	CQM1-OD211
	16	24 VDC PNP	16pts/common	CQM1-OD212
	32		32pts/common	CQM1-OD213
	16		16pts/common	CQM1-OD214
	8		8pts/common	CQM1-OD215
AC	8	100 to 240 VAC	4pts/common 2 circuits	CQM1-OA221
	6		4pts/common 2pts/common	CQM1-OA222



Special I/O Modules

CQM1-SRM21 (CompoBus/S) Master Module

Module acts as the Master of a high-speed ON/OFF remote I/O unit, controlling a maximum of 128 I/O points.



CQM1-DA021 **Analog Output** Module

This module allows twopoint digital-to-analog conversion. Requires CQM1-IPS01/02 power supply unit.

CQM1-IPS01/02

Power Supply

Required power

supply for analog

input and output

Module

modules.



CQM1-TC000/100 Temperature **Control Module**

Module provides two temperature control loops and is ideal for simple ON and OFF temperature control.



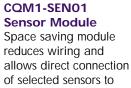
CQM1-DRT21 **DeviceNet Slave**

DeviceNet Slave constructs an I/O link of 32 I/O points with the DeviceNet Master.



COM1-LSEO Linear Sensor **Interface Module**

The module converts voltage or current inputs from linear sensors to numeric data for comparative decision processing.





CQM1-AD041 **Analog Input** Module

Use this module to input 4 analog voltage or current signals into the CQM1. Requires CQM1 IPS01/02 power supply module.



CQM1-B7ADD **B7A Interface** Module Allows direct link to Omron's B7A Remote

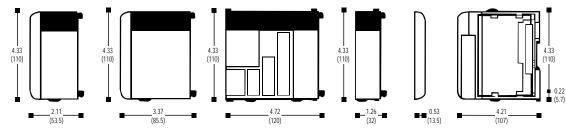
pair wire.







Dimensions: Inches (Millimeters)



General Specifications (Power Supply Unit)

ITEM	CQM1-PA203	CQM1-PA206	CQM1-PD026
Supply Voltage	100 to 240 VAC at 50/60 Hz	100 to 240 VAC at 50/60 Hz	24 VDC
Operating Voltage Range	85 to 264 VAC	85 to 264 VAC	20 to 28 VDC
Power Consumption	60 VA max.	120 VA max.	50 W max.
Output Capacity	5 VDC @	5 VDC @	5 VDC @
	3.6 A (18 W)	6 A (30 W)	6 A (30 W)
24 VDC		24 VDC @	
(Service power supply)		0.5 A	
Ambient Operating Temperature	0° to 55° C	0° to 55° C	0° to 55° C
Ambient Operating Humidity	10% to 90%	10% to 90%	10% to 90%

Performance Specifications (CPU)

		- /
ITEM	CQM1-CPU11, CPU21	CQM1-CPU41-EV1, CPU42-EV1,CPU43-EV1, CPU44-EV1, CPU45-EV1
CONTROL METHOD	Stored program method	Stored program method
I/O CONTROL METHOD	Cyclic scan with	Cyclic scan with
	direct output; immediate	direct output; immediate
	interrupt processing	interrupt processing
PROGRAMMING LANGUAGE	Ladder diagram	Ladder diagram
INSTRUCTION LENGTH	1 step per instruction,	1 step per instruction,
	1 to 4 words per instruction	1 to 4 words per instruction
NUMBER OF INSTRUCTIONS	117 instructions	137 instructions
INSTRUCTION EXECUTION TIME	Basic instructions:	Basic instructions:
	0.5 μs to 1.5 μs	0.5 μs to 1.5 μs
	(e.g., LD=0.5 μs,	(e.g., LD=0.5 μs,
	TIM=1.5 μs)	TIM=1.5 μs)
	Special instructions:	Special instructions:
	(e.g., MOV (21)=23.5 µs)	(e.g., MOV (21)=23.5 µs)
PROGRAM CAPACITY	Program memory:	Program memory:
	3.2K words	7.2K words
MAX. NUMBER OF I/O MODULES	7 modules	11 modules
DATA AREAS		
I/O Points	128 points max.	256 points max.
Work Area (IR)	2,720 bits	2,720 bits
SR Area (SR)	192 bits	192 bits
Temporary Memory Area (TR)	8 bits (TR0 to TR7)	8 bits (TR0 to TR7)
Holding Area (HR)	1,600 bits (HR00 to HR99)	1,600 bits (HR00 to HR99)
Auxiliary Area (AR)	448 bits (AR00 to AR27)	448 bits (AR00 to AR27)
Link Area (LR)	1,024 bits (LR00 to LR63)	1,024 bits (LR00 to LR63)
Timer/Counter Area (TIM/CNT)	512 timers/counters;	512 timers/counters;
	high-speed timer:	high-speed timer:
	16 (0.01 s increments)	16 (0.01 s increments)
Data Memory (DM)	1K words	6K words
BUILT-IN FEATURES		
Interrupt Processing	Hardware interrupts: 4 points;	Hardware interrupts: 4 points;
	Scheduled interrupts: 3 points	Scheduled interrupts: 3 points
	with minimum setting 0.5 mS	with minimum setting 0.5 mS
High-Speed Counter	2 phases:	2 phases:
	2.5 kHz x 1 point;	2.5 kHz x 1 point;
	additional phases:	additional phases:
	5 kHz x 1 point	5 kHz x 1 point
Pulse Output	1 kHz x 1 point	1 kHz x 1 point

Ordering Information

PROD	UCT NAM	1E	MAIN	SPECIFIC	ATION			MODEL
POWE	R SUPPL	Y	100 to	240 VAC	at 50/60) Hz		CQM1-PA203
			100 to	o 240 VAC	at 50/60) Hz,		CQM1-PA206
			with se	ervice powe	r supply:	0.5 A a	t 24 VI	C
			24 VC					CQM1-PD026
CPU	User	Data		BUILT-IN	I FEATUI	RES:		
	memory	memory	RS-232C	Analog	Pulse	ABS	Ana	log
				Timer	I/O	I/F	I/0	
	3.2K	1K						CQM1-CPU11-EVI
	words	words	•					CQM1-CPU21-EVI
	7.2K	6K	•					CQM1-CPU41-EVI
	words	words	•	•				CQM1-CPU42-EVI
			•		•			CQM1-CPU43-EVI
			•			•		CQM1-CPU44-EVI
			•				•	CQM1-CPU45-EVI
INPUT	MODULE	S						
DC Inp	out	8 points	s, 12 to 24 \	/DC				CQM1-ID211
		16 poin	ts, 24 VDC					CQM1-ID212
		32 poin	ts, 24 VDC					CQM1-ID213
AC Inp	out	•	s, 100 to 12	0 VAC				CQM1-IA121
		•	s, 200 to 24					CQM1-IA221
OUTP	UT MODUI							
Relay			s, 2 A at 24	VDC or 250	VAC (16	A per L	Jnit)	CQM1-0C221
Outpu		•	endent com			•	,	
		•	ts, 2 A at 24		0 VAC (8	A per l	Jnit)	CQM1-0C222
Transis	stor		s, 2 A at 24					CQM1-0D211
Output			ts, 50 mA at			at 26.4	VDC	CQM1-0D212
ouipu			ts, 100 mA		0001121			COM1-0D213
		•	ts, 50 mA a		م 300 mA			CQM1-0D214
		•	4 VDC, PNF		000111	•		OQINI ODZII
			s, 1.0 A at 2	•	ner I Init)			CQM1-0D215
		•	tputs with s		• •		n outru	
Triac (Outputs		s, 0.4 A at 1			n, alan	nouip	CQM1-0A221
mac c	Juipuis	•	s, 0.4 A at 1					CQM1-0A222
SPECI	AL I/O MO		5, 0.4 A dt 1	00 10 240 1	10			001111 01222
Analog			inputs: 4 pc	nints				CQM1-AD041
74 Idioę	Jinput	•	mA/-10 to		V/0 to 10	W		CONT ADOT
Analog	g Output		outputs: 2 p) V	CQM1-DA021
74 Idioę			log input ar				one mo	
	Power Supply		a power su				womo	
	Module		a power su s. Note: Tw				womo	uules culvit-ir 302
			I with CQM		NUZ I Calli	101		
Tompo	raturo					clot mo	dulo	CQM1-TCood
Tempe			nperature c	Unitioners in	i a single-	SIOLITIC	lanie	
	ol Module*		ur amplifica	unite meu	nt directh	to a ch		
	r Module*		our amplifier		-	i to a sil	igie si	
Comp			Bus/S ma		е			COM1-SRM1
Modul			Net I/O link					COM1-DRT21
	nterface	•	ts and 16 o	utputs				CQM1-B7A01
Modul	e	16 outp						CQM1-B7A02
1/0.17		32 outp		11.1	DUC			CQM1-B7A03
I/O Lin			s a Slave Un					
Modul			tem. 2 input		bits), 2 c	utput w	ords (
MEMO			M, 4K word					CQM1-ME04K
CASS			M, 4K word		time cloc	k built-	in	CQM1-ME04R
(OPTI	ONAL)		M, 8K word					CQM1-ME08K
EEPROM, 8K words, with real-time clock built-in CQM1-						CQM1-ME08R		
		-	1, IC socket					CQM1-MP08K
			1, IC socket				ilt-in	CQM1-MP08R
PROG	RAMMING	Provide	d with a 1.5	m connect	ion cable			CQM1-PRO01-E or
CONS	OLE	(compa	tible with C	-series PLC	s)			C200H-PRO27-E
PROG	RAMMING	SYS-W	'IN (Windo	ws based)				SYSWIN-HL-V3.2A
		Connoc					-	COM1 C1E03
SOFT\	NARE	COLLEC	ting Cable (Peripheral F	Port to Co	mputer)	CQM1-C1F02
	NARE		ting Cable (ting Cables					C200HS-CN220-EU

Downloaded from Elcodis.com electronic components distributor

Omron Control Solutions



The revolutionary SRM1 micro network controller combines the compact power of block style micro PLCs with the remote I/O flexibility of larger PLC systems and an innovative design that reduces wiring. Its superior performance is based on a 4K word-program capacity, extensive 137-word command instruction set, an instruction execution speed of 0.8 microseconds or faster, and a constant 750 kbps baud rate for superior operating speeds. Use the SRM1 to control up to 256 I/O points and place them directly where you want them. The CPM1A family of microprogrammable controllers is the best way to maximize dollars and space while meeting your control needs for



small-scale control systems. These versatile units feature new transistor output CPUs that have a pulse output capability to control a stepper motor, a built-in 5kHz high speed counter and a peripheral port that can be converted to an RS-232 port for easy communications. The CPM1As can be expanded to 100 I/O and feature the new MAD-01 (Mixed Analog Digital I/O) used integrate analog signals into your control systems.



Get the advantages of large PLC performance and I/O versatility with the C200H Alpha. Choose from 13 CPU models that can support more than 1,000 I/O, including 16 special I/O modules per CPU for customized control. Use the built-in Protocol Macro function to support most common serial devices or customize one of your own for RS-232C, RS-422 and RS-485 communications. The C200H Alpha smoothly fits into either DeviceNet or Ethernet networks.

http://www.omron.com



© 1998 OMRON ELECTRONICS, INC.

OMRON ELECTRONICS, INC. Industrial Automation Division One East Commerce Drive

Schaumburg, IL 60173 USA OMRON CANADA, INC. 885 Milner Avenue Scarborough, Ontario M1B 5V8

Scarborough, Ontario M1B 5V8

SB CQM1-1 9/98/10M

For Distributor Loca	tions or Product I	AUTHORIZED DISTRIBUTOR:	
	0.55.0MR		
UNITED STATES	REGIONAL SA	LES OFFICES	
Northeast	Boston, MA	508.303.8880	
East	Philadelphia, PA	610.524.1897	
Southeast	Atlanta, GA	770.798.6780	
Central	Cincinnati, OH	5 3.469.6766	
Midwest	Chicago, IL	847.843.7910	
Southwest	Dallas,TX	972.241.2597	
West	Los Angeles, CA	714.621.3455	
CANADA REGIO	NAL SALES O	FFICES	
Ontario	Toronto Kitchener Kingston	416.286.6465 519.896.1144 613.376.3968	
Quebec	Montreal Ste-Foy	514.636.6676 418.658.2735	
British Columbia	Vancouver	604.522.8855	
Alberta	Edmonton Calgary	403.440.0818 403.257.3095	

Downloaded from Elcodis.com electronic components distributor