

QUARTZ CRYSTAL OSCILLATOR

GENERAL DESCRIPTION

The NJU6321 series is a C-MOS quartz crystal oscillator which consists of an oscillation amplifier, 3-stage divider, output frequency selector and 3-state output buffer.

The oscillation frequency is as wide as up to 50MHz and the symmetry of 45-55% is realized over full oscillation frequency range.

The oscillation amplifier incorporates feed-back resistance and oscillation capacitors(Cg, Cd), therefore, it requires no external component except quartz crystal.

The 3-stage divider outputs f_0 , $f_0/2$, $f_0/4$ and $f_0/8$ to the output frequency selector and it determined one output frequency according to the combination of two input-signal.

The 3-state output buffer is C-MOS compatible and capable of 10 LSTTL driving.



NJU6321XC

PACKAGE OUTLINE

NJU6321XE

PIN CONFIGURATION/PAD LOCATION

				CONT	o O	8	
CONT	Ξ	8	$V_{\rm DD}$			_	Lva
XT	2	7	XТ	хт∟	2	7	Пхт
IN1	3	6	IN2	IN I 🗋	3	6	DIN2
Vss	4	5	Four	Vss 🗆		c	
				VSS L	4	э	🗋 Γουτ

FEATURES

- Operating Voltage -- 3.0~6.0V
- Maximum Oscillation Frequency -- 50MHz
- Low Operating Current
- High Fan-out -- LSTTL 10
- 3-state Output Buffer
- Selected Frequency Output (mask option) Only one frequency out of fo, fo/2, fo/4 and fo/8 output
- Oscillation Capacitors Cg and Cd on-chip
- Oscillation and/or Output Stand-by Function
- Package Outline -- CHIP/EMP 8
- C-MOS Technology

🖬 COORDINATES Unit:µm

No.	PAD	Х	Y
1 2 3 4 5 6 7 8	CONT XT IN1 Vss Fout IN2 XT Vdd Vdd Vdd	165 165 165 1113 1113 1113 1113	651 484 317 149 149 317 484 651
Chip Siz	е	: 1.28	X 0.8mm

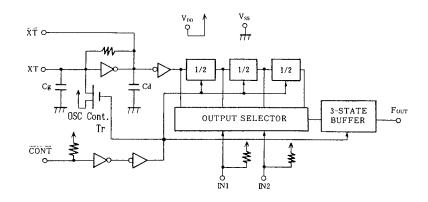
Chip Thickness : 400 µm±30 µm

LINE-UP	' TABLE
---------	---------

Type No.	Cg	Cd	Osc. Stop (Tr)
NJU6321A	21pF	23pF	Yes
NJU6321P	NO	NO	NO

JRC

BLOCK DIAGRAM



(Note) Oscillation Stop Function is available only for NJU6321A. NJU6321P has only output stand-by function.

TERMINAL DESCRIPTION

NO.	SYMBOL	FUNCTION
1	CONT	Oscillation Stop Control and Divider Reset CONT FOUT H Output either one frequency from fo, fo/2, fo/4, and fo/8 L Output High Impedance and Divider Reset In the NJU6321A also oscillation stop
2 7	XT XT	Quartz Crystal Connecting Terminals
8	V_{DD}	+ 5V
3	N1 N2	3-State Divider Outputs selected by IN1 and IN2 $ \begin{array}{c ccccccccccccccccccccccccccccccccccc$
5	Four	Output either one frequency from f_0 , $f_0/2$, $f_0/4$, and $f_0/8$
4	Vss	GND

ABSOLUTE MAXIMUM RATINGS

(Ta=25℃)

PARAMETER	SYMBOL	RATINGS	UNIT
Supply Voltage	VDD	-0.5 ~ +7.0	V
Input Voltage	VIN	$-0.5 \sim V_{DD}+0.5$	٧
Output Voltage	Vo	$-0.5 \sim V_{DD}+0.5$	V
Input Current	I 1N	± 10	mA
Output Current	10	± 25	mA
Power Dissipation (EMP)	PD	200	m₩
Operating Temperature Range	Topr	-40 ~ + 85	с,
Storage Temperature Range	Tstg	-65 ~ +150	°C

Note) Decoupling capacitor should be connected between V_{DD} and V_{SS} due to the stabilized operation for the circuit.

ELECTRICAL CHARACTERISTICS

(Ta=25°C, V_{DD}=5V)

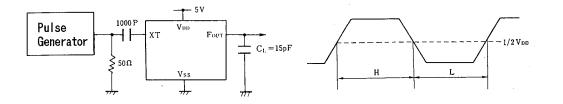
PARAMETER	SYMBOL	CONDITIONS	MIN	ТҮР	MAX	UNIT
Operating Voltage	VDD		3		6	٧
Operating Current	DD	fosc=16MHz, No load			10	mA
Stand-by Current	lst	CONT,XT=Vss, No load (Note)			1	μA
Input Voltage	VIH		3.5		5.0	v
	VIL		0		1.5	Ľ
Output Current	он	V _{DD} =5V, V _{OH} =4.5V	4			mA
	lol	$V_{DD}=5V$, $V_{OL}=0.5V$	4			11174
Input Current	Пи	<u>CONT</u> , IN1, IN2 Terminals CONT, IN1, IN2=V≈≈			400	μA
	Cg	A Version		21		
Internal Capacitor	Cd	A Version		23		۶q
	Cg,Cd	P Version		-		
Max. Oscillation Freq.	fмах	$V_{DD}=5V$, $C_L=15pF$	50			MHz
Output Signal Symmetry	SYM	$V_{DD}=5V$, $C_L=15pF$ at $1/2V_{DD}$	45	50	55	%
Output Signal Rise Time	tr	V _{DD} =5V, C _L =15pF, 10% - 90%			8	ns
Output Signal Fall Time	tf	V _{DD} =5V, C⊥=15pF, 90% - 10%			8	ns

Note) Excluding input current on **CONT** terminal.

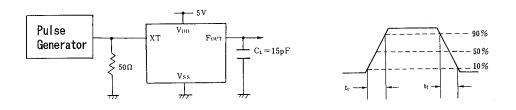
JRC

MEASUREMENT CIRCUITS

(1) Output Signal Symmetry (C_L=15pF)



(2) Output Signal Rise/Fall Time (CL=15pF)



MEMO

[CAUTION] The specifications on this databook are only given for information , without any guarantee as regards either mistakes or omissions. The application circuits in this databook are described only to show representative usages of the product and not intended for the guarantee or permission of any right including the industrial rights.