

Data Sheet

#### July 1999 File Number 4604.1

# Radiation Hardened CMOS Dual SPDT Analog Switch

interci

Intersil's Satellite Applications Flow<sup>™</sup> (SAF) devices are fully tested and guaranteed to 100kRAD total dose. This QML Class T device is processed to a standard flow intended to meet the cost and shorter lead-time needs of large volume satellite manufacturers, while maintaining a high level of reliability.

The HS-390RH-T analog switch is a monolithic device fabricated using Radiation Hardened CMOS technology and the Intersil dielectric isolation process for latch-up free operation. Improved total dose hardness is obtained by layout (thin oxide tabs extending to a channel stop) and processing (hardened gate oxide). These switches offer lowresistance switching performance for analog voltages up to the supply rails. "ON" resistance is low and stays reasonably constant over the full range of operating voltage and current. "ON" resistance also stays reasonably constant when exposed to radiation, being typically  $30\Omega$  pre-rad and  $35\Omega$ post 100kRAD(Si). Break-before-make switching is controlled by 5V digital inputs.

## Specifications

Specifications for Rad Hard QML devices are controlled by the Defense Supply Center in Columbus (DSCC). The SMD numbers listed below must be used when ordering.

Detailed Electrical Specifications for the HS-390RH-T are contained in SMD 5962-95813. A "hot-link" is provided from our website for downloading.

www.intersil.com/spacedefense/newsafclasst.asp

Intersil's Quality Management Plan (QM Plan), listing all Class T screening operations, is also available on our website.

www.intersil.com/quality/manuals.asp

# **Ordering Information**

ORDERING NUMBER	PART NUMBER	TEMP. RANGE ( <sup>o</sup> C)
5962R9581303TEC	HS1-390RH-T	-55 to 125
5962R9581303TYC	HS9-390RH-T	-55 to 125

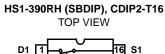
NOTE: Minimum order quantity for -T is 150 units through distribution, or 450 units direct.

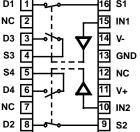
1

#### Features

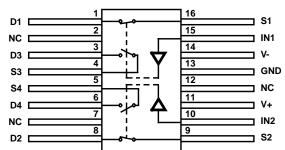
- QML Class T, Per MIL-PRF-38535
- Radiation Performance
  - Gamma Dose (γ) 1 x 10<sup>5</sup> RAD(Si)
  - No Latch-Up, Dielectrically Isolated Device Islands
- Pin for Pin Compatible with Intersil HI-390 Series Analog Switches
- Analog Signal Range 15V
- Low Leakage ..... 100nA (Max, Post Rad)

#### Pinouts

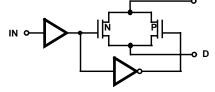




#### HS9-390RH (FLATPACK), CDFP4-F16 TOP VIEW



# Functional Diagram



TRUTH TABLE

LOGIC	SW1 SW2	SW3 SW4
0	OFF	ON
1	ON	OFF

CAUTION: These devices are sensitive to electrostatic discharge; follow proper IC Handling Procedures.

www.intersil.com or 407-727-9207 | Copyright © Intersil Corporation 1999

Satellite Applications Flow<sup>™</sup> (SAF) is a trademark of Intersil Corporation.

# **Die Characteristics**

#### DIE DIMENSIONS:

(2130μm x 1930μm x 279μm ±25.4μm) 84 x 76 x 11mils ±1mil

#### **METALLIZATION:**

Type: Al Thickness: 12.5kÅ ±2kÅ

## SUBSTRATE POTENTIAL:

Unbiased (DI)

## BACKSIDE FINISH:

Gold

# Metallization Mask Layout

## PASSIVATION:

Type: Silox (S<sub>i</sub>O<sub>2</sub>) Thickness: 8.0kÅ ±1.0kÅ

# WORST CASE CURRENT DENSITY:

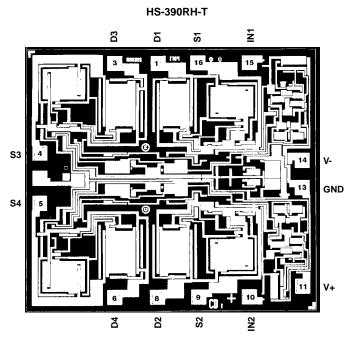
< 2.0e5 A/cm<sup>2</sup>

#### TRANSISTOR COUNT:

76

#### PROCESS:

Metal Gate CMOS, Dielectric Isolation



All Intersil semiconductor products are manufactured, assembled and tested under ISO9000 quality systems certification.

Intersil semiconductor products are sold by description only. Intersil Corporation reserves the right to make changes in circuit design and/or specifications at any time without notice. Accordingly, the reader is cautioned to verify that data sheets are current before placing orders. Information furnished by Intersil is believed to be accurate and reliable. However, no responsibility is assumed by Intersil or its subsidiaries for its use; nor for any infringements of patents or other rights of third parties which may result from its use. No license is granted by implication or otherwise under any patent or patent rights of Intersil or its subsidiaries.

For information regarding Intersil Corporation and its products, see web site http://www.intersil.com

# Sales Office Headquarters

## NORTH AMERICA

Intersil Corporation P. O. Box 883, Mail Stop 53-204 Melbourne, FL 32902 TEL: (407) 724-7000 FAX: (407) 724-7240

#### EUROPE

Intersil SA Mercure Center 100, Rue de la Fusee 1130 Brussels, Belgium TEL: (32) 2.724.2111 FAX: (32) 2.724.22.05

#### ASIA

Intersil (Taiwan) Ltd. 7F-6, No. 101 Fu Hsing North Road Taipei, Taiwan Republic of China TEL: (886) 2 2716 9310 FAX: (886) 2 2715 3029

2 intersil