LUMINIS

6"Dia. extruded aluminum poles POLES

Specification

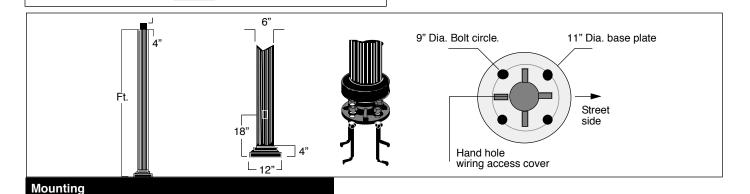
All exposed cast aluminum components are made of non corrosive pure aluminum copper free (Aluminum is less than .1% copper content.#356 alloy.)

Finish: ÁÍI polyester powder baked coatings preceded with a 5 baths preparation process. Meets military grade MIL-C781706 with a 2000 hours salt spray test.

- Cast aluminum wiring access cover.
- Set of 4 galvanized anchor bolts with 8 nuts and washers.
- 6061 T6 alloy 6" O.D. Extruded aluminum pole with a fine surface of linear grooves to increase paint adherence and strength, with 4" O.D. x 125" thick aluminum center pole.
- One-piece 1/2" thick cast aluminum base plate with pole collar adaptor and 4 reinforcing gussets.
- Two piece cast aluminum base cover.
- All stainless steel hardware.

PEX : 6" O.D. Extruded aluminum pole. (E.P.A)	90 M/ph	Ad Wph	100 W/P	110 네/	120 K/p
PEX10 10 FT	5.8	4.4	3.4	2.8	2.3
PEX12 12 FT	4.4	3.2	2.4	1.9	1.6
PEX14 14 FT	2.6	1.8	1.3	1.0	0.8

Please consult factory for EPA on selected luminaire.



Base plate is provided with a 3 3/4" dia. opening for power entry . Galvanized anchor bolts : Set of 3/4-10 x 18" lg. anchor bolts.

For options details and specifications, please refer to page **144**

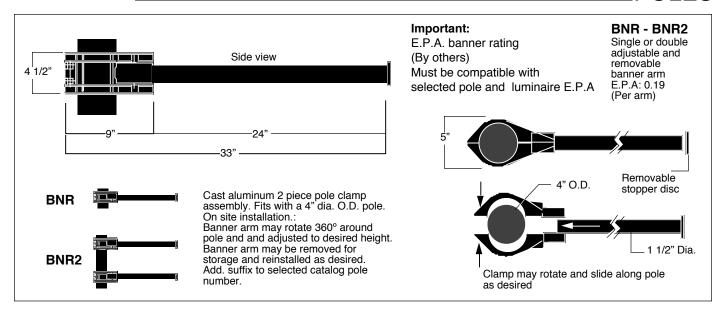
Model# **Finish Options** PEX.: 6" O.D. Extruded aluminum pole (Refer to color chart) **Accessories** BNF: One banner arm factory Standard selection Ft. Ft. preset in position. ☐ WHT:Snow white ■ BNF80: Set of 2 banner arms factory ☐ PEX16 ☐ PEX10 10 16 ☐ **BKT**: Jet black preset at 180° position. ☐ PEX12 ☐ PEX18 18 12 Note ☐ **BZT**: Bronze ☐ PEX14 14 ☐ PEX20 20 **Electrical** ☐ **GRT**: Titanium gray ☐ FS: Fuse ☐ PH1: ☐ PH2: 120/277V photo cell ☐ **DGT**: Gun metal 347V photo cell ☐ **CHT**: Champagne ☐ GFI: G.F.I . Ground fault Note: Pole is factory extended to accommodate ☐ MST: Matte silver interruption receptacle. selected luminaire attachment. ☐ **GNT**: Forest green Ft Optional colors Please refer to pages 145 & 146 for poles/luminaires and attachment reference chart \square **CS**: Custom color ☐ RAL: RAL# color FS-PH1-PH2 Options are installed with pole when specified with a Luminaire.

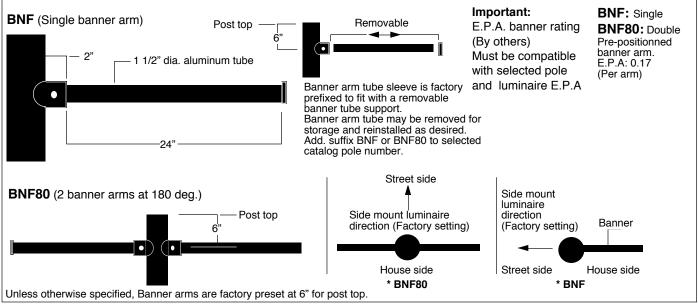
luminaires may be altered for design improvements or discontinued without prior notice.

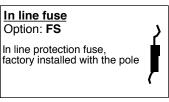
LUMINIS [USA] - 3555 NW 53rd Court, Fort Lauderdale, FL.33309 **LUMINIS** [Canada] - 87 C Brunswick D.D.O. Q.C. Canada H9B 2J5

Tel: 954 .717 .4155 Fax: 954 • 717 .4157 Toll free: 888 .401 .6999

Web: www.luminis.com Sept. 2006 Rev. Feb.2007







GFI receptacle

Duplex gasketed ground fault interrupter receptacle.

Option: GFI

Light photo sensor Option: PH1 -120V PH2 - 277 / 347V Photo electric sensor. factory installed with the pole or inside fixture when pole is not required.

Add selected option suffix code to pole catalog number

* Note: BNF banner arm is factory installed on house side position. 180° away from Luminaire side mount installation, and 6" down from post top. For other positions,

BNF80 banner arms are factory installed 90° away from Luminaire side mount installation, and 6" down from post top.

For other positions, Please consult factory Please consult factory

luminaires may be altered for design improvements or discontinued without prior notice.

LUMINIS [USA] - 3555 NW 53rd Court, Fort Lauderdale, FL.33309 LUMINIS [Canada] - 87 C Brunswick D.D.O. Q.C. Canada H9B 2J5 Tel: 954 .717 .4155 Fax: 954 • 717 4157 Toll free: 888 .401 .6999

Web: www.luminis.com Sept. 2006 Rev. Feb.2007