# E-Series RF 1.5:1 Step-down Auto-Transformer



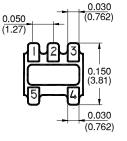
## Features

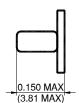
- Surface Mount
- 1.5:1 Impedance Ratio
- Available on Tape & Reel

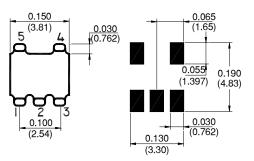


# SM-22 Package

**Schematic** 

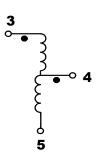






# Description

M/A-COM's ETC1.5-4 is a 1.5:1 RF step-down auto- transformer in a low cost, surface mount package. Ideally suited for high volume applications.



## Electrical Specifications @25°C

Parameter	Units	Nominal	Typical	Minimum	Maximum
Frequency Range 5 - 1000	MHz	—	—	_	—
Insertion Loss					
Input Return Loss	dB	—	—	20	—
Output Return Loss	dB	—	—	22	—

Please Note that the photograph above indicates package shape only, unit may be wired differently.

ADVANCED: Data Sheets contain information regarding a product M/A-COM Technology Solutions is considering for development. Performance is based on target specifications, simulated results, and/or prototype measurements. Commitment to develop is not guaranteed. PRELIMINARY: Data Sheets contain information regarding a product M/A-COM Technology Solutions has under development. Performance is based on engineering tests. Specifications are typical. Mechanical outline has been fixed. Engineering samples and/or test data may be available. Commitment to produce in volume is not guaranteed. V2.00 S 0995 H

• North America Tel: 800.366.2266 • Europe Tel: +353.21.244.6400

India Tel: +91.80.43537383
 China Tel: +86.21.2407.1588
 Visit www.macomtech.com for additional data sheets and product
information.

M/A-COM Technology Solutions Inc. and its affiliates reserve the right to make changes to the product(s) or information contained herein without notice.

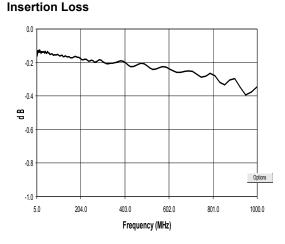
## **Absolute Maximum Ratings**

Parameter	Absolute Maximum		
RF Power	250 mW		
DC Current	100 mA		
Storage Temperature	-55°C to +100°C		

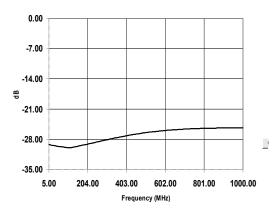
## **Functional Configuration**

Function	Pin No.	
Primary Dot	5	
Primary	3	
Primary CT	—	
Secondary Dot	4	
Secondary	3	
Secondary CT	—	
Case Ground	_	
Not Connected	1,2	

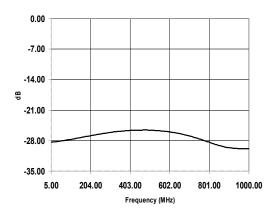
## Typical Performance @ +25°C



Input Return Loss



#### Output Return Loss



V2.00 S 0995 H

- North America Tel: 800.366.2266 Europe Tel: +353.21.244.6400
- India Tel: +91.80.43537383
   China Tel: +86.21.2407.1588
   Visit www.macomtech.com for additional data sheets and product
  information.

is considering for development. Performance is based on target specifications, simulated results, and/or prototype measurements. Commitment to develop is not guaranteed. **PRELIMINARY:** Data Sheets contain information regarding a product M/A-COM Technology Solutions has under development. Performance is based on engineering tests. Specifications are typical. Mechanical outline has been fixed. Engineering samples and/or test data may be available. Commitment to produce in volume is not guaranteed.

ADVANCED: Data Sheets contain information regarding a product M/A-COM Technology Solutions

M/A-COM Technology Solutions Inc. and its affiliates reserve the right to make changes to the product(s) or information contained herein without notice.