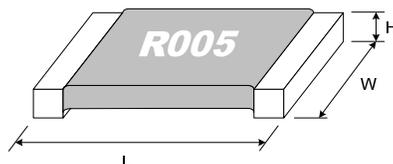


Power Metal Low OHM Chip Resistor

□ FEATURES

- Rated power from 0.125 up to 2W
- Low resistance value
- Excellent temperature coefficient
- Excellent frequency response
- Lead-Free available



□ APPLICATIONS

- Current detection
- Linear and switching power supplies
- Motherboard
- Digital camera
- Mobile phone

Code Letter	Dimensions (mm)		
	0805	2010	2512
L	2.05 ± 0.25	5.10 ± 0.25	6.35 ± 0.25
W	1.30 ± 0.25	2.55 ± 0.25	3.20 ± 0.25
H	0.35 ± 0.15	0.65 ± 0.15	0.55 ± 0.25

□ TECHNICAL SPECIFICATIONS

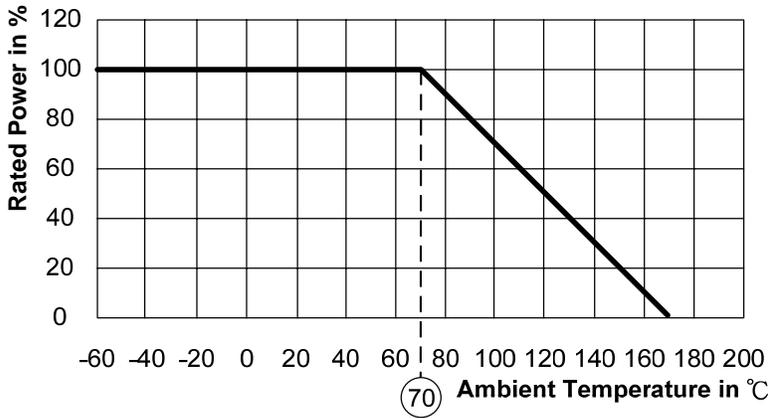
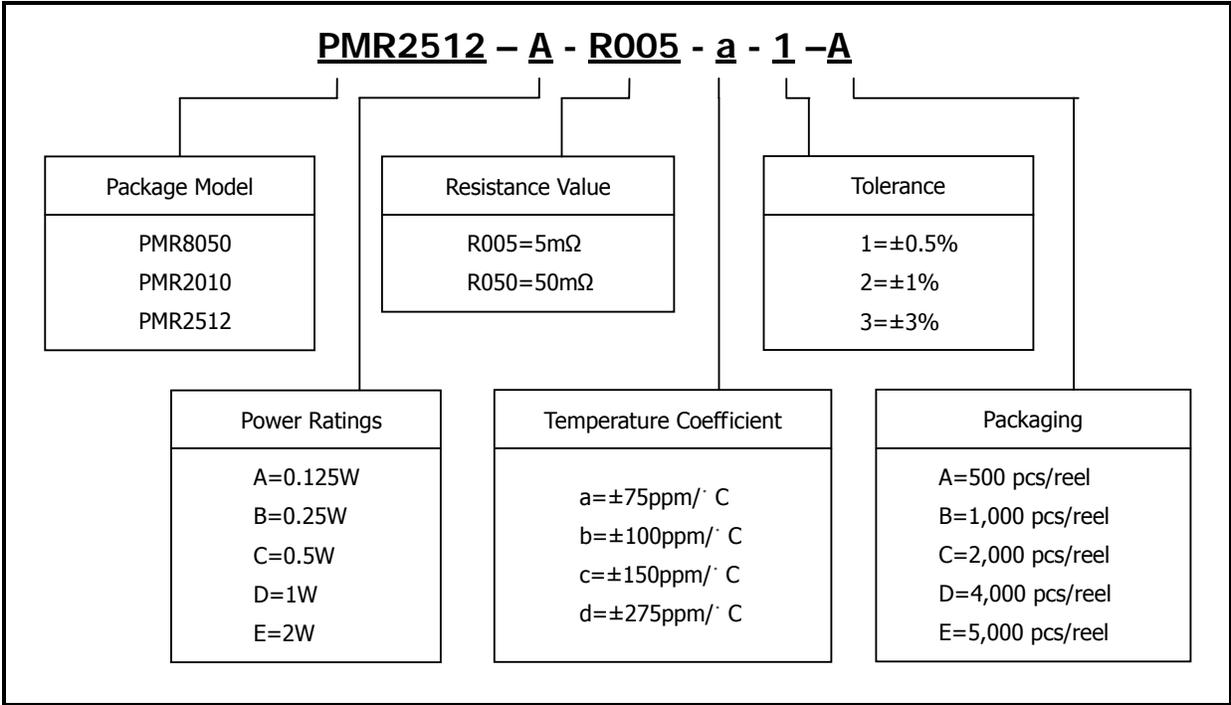
Characteristics	Unit	Feature		Measurement Method
Power Ratings	W	Model	Value	JIS Code 3A / JIS Code 3D
		PMR0805	0.125 ~ 0.25	
		PMR2010	0.5 ~ 2.0	
		PMR2512	1.0 ~ 2.0	
Resistance Value	mΩ	Model	Value	Refer to JIS C 5202 5.1
		PMR0805A	10 ~ 200	
		PMR0805B	10 ~ 200	
		PMR2010C	1 ~ 200	
		PMR2010D	1 ~ 500	
		PMR2010E	1 ~ 500	
		PMR2512D	5 ~ 10	
		PMR2512E	10 ~ 100	
Temperature Coefficient of Resistance	ppm/°C	75 ~ 275		Refer to JIS C 5202 5.2
Operation Temperature Range	°C	- 60 ~ + 170		-
Resistance Tolerance	%	± 0.5 ~ 3.0		JIS C 5201 4.2.4
Max. Working Voltage	V	$(P \cdot R)^{1/2}$		-

□ STANDARD ELECTRICAL SPECIFICATIONS

Model	Power Rating (W)	Resistance Range (Ω)	RTC (ppm/ $^{\circ}$ C)	Tolerance (%)	Dimensions (mm)
PMR0805	0.125	0.01-0.20	± 75 ± 100 ± 150 ± 275	± 0.5 ± 1 ± 3	L=2.05mm \pm 0.25mm W=1.30mm \pm 0.25mm H=0.35mm \pm 0.15mm
PMR0805	0.25	0.01-0.20	± 75 ± 100 ± 150 ± 275	± 0.5 ± 1 ± 3	L=2.05mm \pm 0.25mm W=1.30mm \pm 0.25mm H=0.35mm \pm 0.15mm
PMR2010	0.5	0.001-0.20	± 75 ± 100 ± 150 ± 275	± 0.5 ± 1 ± 3	L=5.10mm \pm 0.25mm W=2.55mm \pm 0.25mm H=0.65mm \pm 0.15mm
PMR2010	1.0	0.001-0.5	± 75 ± 100 ± 150 ± 275	± 0.5 ± 1 ± 3	L=5.10mm \pm 0.25mm W=2.55mm \pm 0.25mm H=0.65mm \pm 0.15mm
PMR2010	2.0	0.001-0.5	± 75 ± 100 ± 150 ± 275	± 0.5 ± 1 ± 3	L=5.10mm \pm 0.25mm W=2.55mm \pm 0.25mm H=0.65mm \pm 0.15mm
PMR2512	1.0	0.005-0.01	± 75 ± 100 ± 150 ± 275	± 0.5 ± 1 ± 3	L=6.35mm \pm 0.25mm W=3.20mm \pm 0.25mm H=0.65mm \pm 0.15mm
PMR2512	2.0	0.01-0.1	± 75 ± 100 ± 150 ± 275	± 0.5 ± 1 ± 3	L=6.35mm \pm 0.25mm W=3.20mm \pm 0.25mm H=0.65mm \pm 0.15mm

PMR SERIES

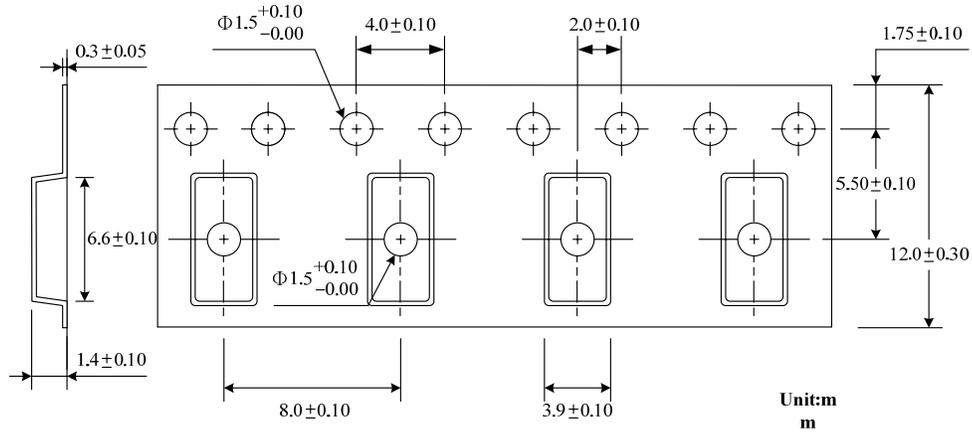
□ PART NUMBER INFORMATION



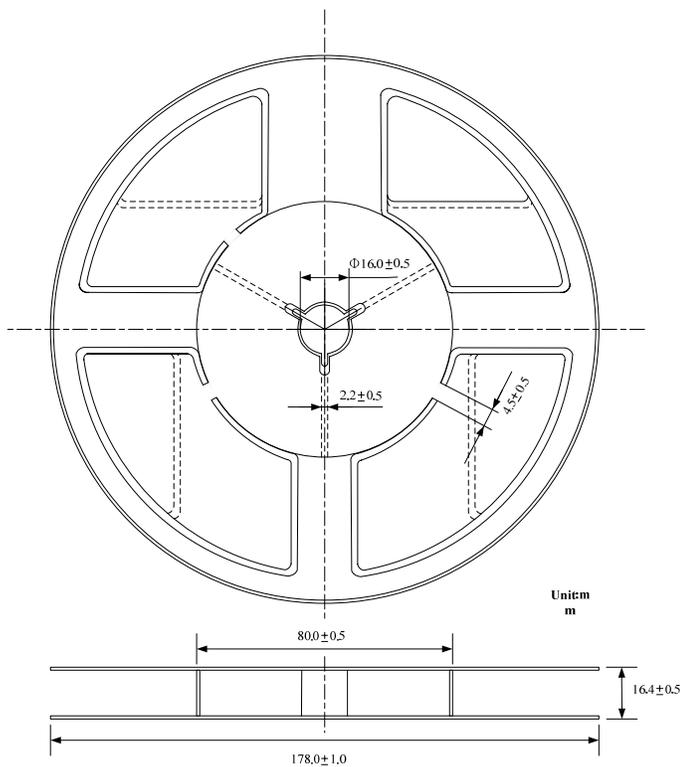
□ RELIABILITU PERFORMANCE

Test Item	Condition of Test	Requirements	Measurement Method
Thermal Shock	-60°C to + 150°C, 1000 cycles, 15 minutes at each extreme	± 0.5%	Refer to JIS C 5202 7.4
Short Time Overload	5 x rated power for 5 seconds	± 0.5%	Refer to JIS C 5202 5.5
Low Temperature Storage	Kept - 60°C for 24 hours	± 0.5%	Refer to JIS C 5202 7.1
High Temperature Exposure	Kept + 170°C for 1000 hours	± 0.5%	Refer to JIS C 5202 7.11
Bias Humidity	+ 85°C, 85% RH, 10% Bias, 1000 hours	± 0.5%	-
Mechanical Shock	100G's for 6 milliseconds, 5 pulses	± 0.5%	Refer to JIS C 5202 6.2
Vibration	Frequency varied 10 to 2000Hz in one minute, 3 directions, 12 hours	± 0.5%	-
Load Life	1000 hours @ rated power, + 70°C, 1.5 hours "ON", 0.5 hours "OFF"	± 1.0%	Refer to JIS C 5202 7.10
Resistance to Solder Heat	+ 260°C Solder, 10 - 12 second dwell, 25mm/second emergence	± 0.5%	Refer to JIS C 5202 6.4
Moisture Resistance	MIL-STD-202, Method 106, 0% power, 7a and 7b not required	± 0.5%	-

□ PACKING



Tape Packaging Dimensions



Reel Dimensions



Sirectifier Global Corp., Delaware, U.S.A.

U.S.A.: sgc@sirectsemi.com France: ss@sirectsemi.com Taiwan: se@sirectsemi.com Hong Kong: hk@sirectsemi.com
 China: st@sirectsemi.com Thailand: th@sirectsemi.com Philippines: aia@sirectsemi.com Belize: belize@sirectsemi.com

[http:// www.sirectsemi.com](http://www.sirectsemi.com)