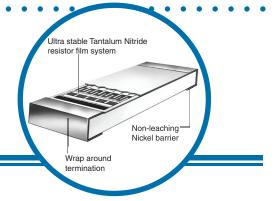
High Temperature TaNFilm[®] Chip Resistors



PFC HT Series

٠

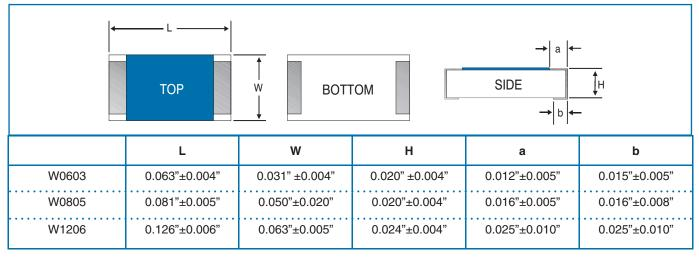
- Available in industry standard 0603, 0805 and 1206 chip sizes
- · Gold and 100% tin (Pb-free) terminations available
- Self-passivating TaNFilm® element
- Absolute TCR to ±25ppm/°C



Electrical Data

Model	Ohmic Range	Absolute TCR	Rated Power	Rated Voltage (not to exceed rated power)	Temperature Range	Termination	Substrate
W0603HT	10 Ω to 10K Ω	±100ppm/°C	0.0625W	33.3V	-55°C to 200°C	Gold and 100% tin (Pb-free)	99.5% Alumina
	25Ω to 10KΩ	±50ppm/°C					
	50Ω to 10KΩ	±25ppm/°C					
W0805HT	10 Ω to 20K Ω	±100ppm/°C	0.100W	50V			
	25Ω to 20KΩ	±50ppm/°C					
	50Ω to 20KΩ	±25ppm/°C					
W1206HT	5Ω to $85K\Omega$	±100ppm/°C	0.125W	100V			
	25Ω to 85KΩ	±50ppm/°C					
	50Ω to 85KΩ	±25ppm/°C					

Physical Data



General Note

IRC reserves the right to make changes in product specification without notice or liability. All information is subject to IRC's own data and is considered accurate at time of going to print.

Telephone: 361 992 7900 • Facsimile: 361 992 3377 • Email: afdsales@irctt.com • Website: www.irctt.com

© IRC Advanced Film Division • Corpus Christi Texas 78411 USA

A subsidiary of TT electronics plc

A subsidiary of TT electronics plc PFC Hi Temp Series Issue May 2005

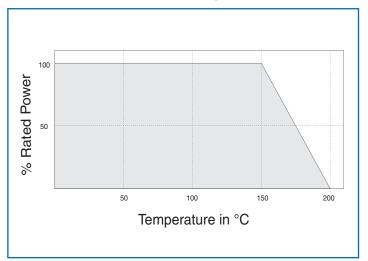
High Temperature TaNFilm[®] Chip Resistors



Performance Data

Environmental Test	Performance		
MIL-PRF-55342	Typical	Maximum	
Thermal Shock	±0.02%	±0.10%	
Short Time Overload	±0.02%	±0.05%	
High Temperature Exposure	±0.03%	±0.10%	
Effects of Solder	±0.01%	±0.10%	
Moisture Resistance	±0.03%	±0.10%	
Life (1000 hours, 200°C, no load)	±0.8%	±1.0%	
Life (1000 hours, 150°C, rated power)	±0.2%	±0.5%	

Rated Power vs Temperature Data



Ordering Data

Prefix	F
Chip Size W1206; W0805; W0603	•
Termination HT = High temperature chip resistor with gold plated terminations HTLF = High temperature chip resistor with 100% tin (Pb-free) terminations	•
TCR Code 01 = ±100ppm/°C; 02 = ±50ppm/°C; 03 = ±25ppm/°C Resistance Code	
4-Digit resistance code. Ex: 1002 = 10K Ω ; 50R0 = 50 Ω	•
Tolerance Code	••

 $J = \pm 5\%; G = \pm 2\%; F = \pm 1\%$