

GPMP900 SERIES SINGLE OUTPUT MEDICAL POWER SUPPLY

High Power Supplies 900 Watt AC/DC Universal Input Power Supply

SUMMARY

- 90 -264 Vac nominal input range
- Overvoltage, over temp. and short circuit protection
- Approved to UL, CSA and EN Standards
- Power Good LED
- Low Leakage
- 12 V Auxiliary output
- Medical and commercial approvals

The GPMP Series are universal input AC/DC power supplies with power factor correction (PFC) with up to 900 Watts ouput power. The GPMP product incorporates true inhibit, power fail alarm, power good signal and fan control. The series is approved to EN60601-1 and EN60950-1 to reduce design-in time and end system compliance costs



All specifications are typical at nominal input, full load at 25 °C unless otherwise stated

SPECIFICATIONS

OUPUT SPEC	FICATIONS			
Output Power	Integral forced air	900 Watts max.		
Total Regulation		See table		
Rise time	At turn-on	3.0 s max.		
Transient response	Main output 25% 0.2 A/μs	3.5% max. dev. 350 μs recovery to 1%		
Temperature Coef- ficient		+/-0.03%/oC		
Overvoltage protection		125% +/-10%		
Short Circuit protection	block wall	Yes		

INPUT SPECIFIC		
Input Voltage range	Universal input	100-240 nom (90 - 264 max) Vac
Input frequency		47 Hz to 63 Hz
Input surge current		40 A max.
Ground Leakage current	264 Vac 60 Hz	160 μΑ
Input current	115 Vac	12.0 A max
Input current	230 Vac	6.0 A max
Input fuse	F1	15.0 A

EMC INFORMATION		
Conducted emissions	EN55011	Level B
Radiated emissions	EN55011	Level A
Line freq. harmonics	EN61000-3-2	Class A
Voltage fluctuations	EN61000-3-3	Complies (clause 5b)
ESD Air	EN61000-4-2	8 kV contact
ESD Contact	EN61000-4-2	6 kV air
Radiated immunity	EN61000-4-3	3 V/m
Fast Transients (EFT)	EN61000-4-4	2 kV 5 kHz
Line surge immunity	EN61000-4-5	1 kV diff /2 kV cm
Conducted immunity	EN61000-4-6	3 Vrms
Power freq. mag. field	EN61000-4-8	3 A/m
Voltage dip immunity	EN61000-4-11	Unit will ride through without loss of output at 75% of rated load with AC power fail warning.

ENVIRONMENTA			
Thermal Performance	operating ambient (see ratings chart)	-20 °C to +70 °C	
	non-operating	-40 to +85 °C	
	0 - 50 °C Fan cooled	900 Watts	
Maximum Altitude	operating / non-operating	10,000 ft. / 40,000 ft. max.	
Relative Humidity	non-condensing	5% - 90% RH	
Vibration (operating)	0.003 g ² /Hz	1.5 g _{ms} 3 axes 10 min/axis	
Vibration (non-operating)	0.026 g²/Hz	5.0 g _{ms} 3 axes, 1 hr/axis	
Shock	half-sine 20 g _{pk}	10 ms, 3 axes, 6 shocks total	
Shock	half-sine 40 g _{pk}	10 ms, 3 axes, 6 shocks total	

GENERAL SPECIFICATIONS		
Hold-up time	120 Vac, 60 Hz	>35 ms at 900 Watts output
Efficiency	120 Vac 900 W output	>84 %
isolation voltage	input to ouput input to ground	4000 Vac 1800 Vac
Switching frequency	fixed	70 KHz, +/- 10 KHz
Safety Approvals		UL/EN/IEC 60601-1 CSA22.2 No.60601-1
Maximum weight		2 kg (4.4 lbs)

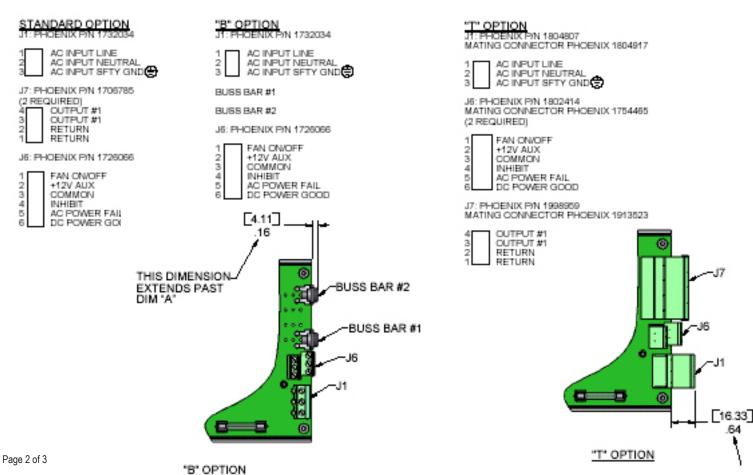
MODEL NUMBER	Output	Peak Output	Features	Ripple (3)	Regulation
GPMP900-24	24 V 37.5 A	24 V 39.5 A	+/-5% adjust	<240 mV	+/- 0.5%
GPMP900-28	28 V 32.1 A	28 V 34.1 A	+/-5% adjust	<240 mV	+/- 0.5%
GPMP900-36	36 V 25.0 A	36 V 27.0 A	+/-5% adjust	<240 mV	+/- 0.5%
GPMP900-48	48 V 18.8 A	48 V 20.8 A	+/-5% adjust	<240 mV	+/- 0.5%
All Models Aux. output	12.25 V 0.25 A	N/A	N/A	<120 mV	11.9 - 12.7 V

NOTES

- 1. Integral forced air cooling
- 2. Peak rating is for 1 minute maximum 10% duty cycle
- 3. Noise measurent 20 MHz Bandwidth, differential mode. Measured with scope probe directly across output terminals of the power supply.
- 4. 12 V Auxiliary output does not shutdown with inhibit

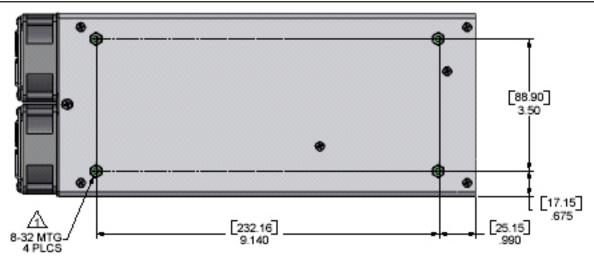
MECHANICAL NOTES

The GPMP series is factory configured with standard connectors. Options B and T are available, Please contact factory for other connector arrangements

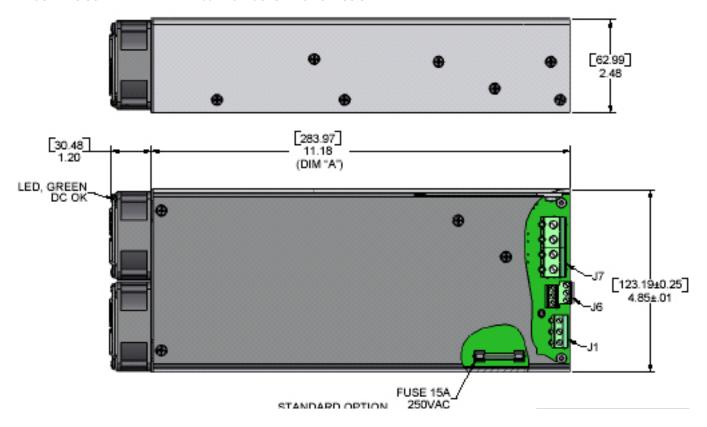


OUTLINE AND MOUNTING DRAWING

Other drawings and SolidWorks™ 3D Models are available on request.



MOUNTING SCREW MAX DEPTH .200 FROM OUTSIDE OF CHASSIS



Condor DC Power Supplies Inc. 2311 Statham Parkway, Oxnard CA, 93033, USA. Phone: (805) 486 4565 Fax: (805) 487 8911 Email: condor@condordc.com GPMP900 Rev A 10/17/05.

Data Sheet © 2005 Condor DC Power Supplies Inc. The information and specifications contained in this data sheet are believed to be correct at time of publication. However, Condor accepts no responsibility for consequences arising from reproduction errors or inaccuracies. Specifications are subject to change without notice. SolidWorks is a trademark of SolidWorks Corp.