



KLIXON S Series (SDLM, SDLA, SLA) 35 to 150 Amp Commercial Thermal Circuit Breaker

FEATURES

- 30VDC, 35 to 150 Amps
- · Open and sealed assemblies, manual and automatic reset options
- Ignition protected
- UL Recognized E69772

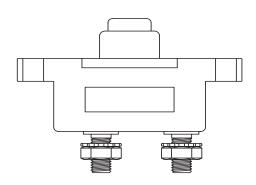
DESCRIPTION

The KLIXON® S series thermal breakers are designed to protect wiring and meet the harshest environmental requirements. The sealed circuit breakers are weatherproof for protection against moisture, dust, grease, fuel vapors and other harsh environments. The S series breakers are lightweight and designed to interrupt short circuits or overloads and combine trip-free protection with fast response time. Typical applications are protection of wire and cable of accessory circuits, equipment and battery protection on heavy trucks, buses, construction equipment, offroad vehicles, marine, recreational vehicles (RVs) and electric (hybrid) vehicles, and battery chargers.

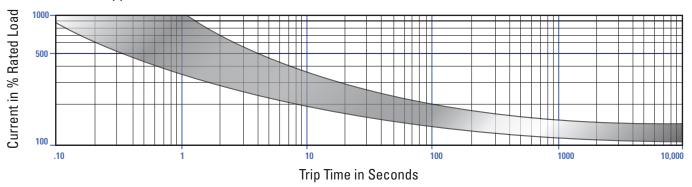
The S series is available in both open and sealed body configurations with manual and automatic reset options.

ORDERING INFORMATION
Configuration SLA = Auto, open unit SDLM = Manual, sealed unit SDLA = Auto, sealed unit Amp Rating (35, 40, 45, 50, 60, 70, 80, 90, 100, 105, 120, 135, 150)
Terminals 1 = 1/4-28 UNF-2A with optional mounting nuts

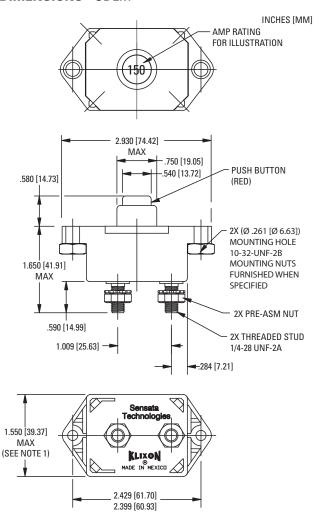
PERFORMANCE CHARACTERISTICS		
Calibration : 200% rated current, 77°F (25°C)	35 to 150 Amps : 8 to 100 seconds	
Ultimate Trip At 77°F (25°C)	Must hold 100%, Must trip 135%	
Endurance	Per SAE J1625	
Interrupt Current Capacity	Per SAE J1625 and ABYC E-11	
Mechanical Vibration	Per SAE J1455, 4G's, 10-2K Hz	
Voltage Breakdown	Per SAE J1625 500VAC	
Salt Spray	Per SAE J1625, 96 hours	
Voltage Drop	Per SAE J1625	
Weight (with mounting nuts)	SDLM (A) : 75 grams (71 grams) max SLA : 62 grams max	



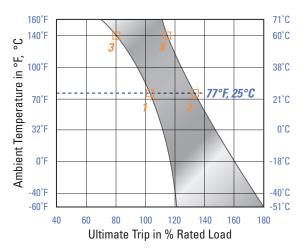
TRIP CURVE - Approximate Time, Current Characteristics At 77°F (25°C)



DIMENSIONS - SDLM



DERATING CURVE



Performance characteristics are based on room temperature (77°F, 25°C). Consult Denating curve for ambient temperatures significantly higher or lower than standard room temperature.

Example: At 77°F (25°C) the device is calibrated to hold at 100% of rated current (1) and trip at 135% of rated current (2). At 140°F (60°C), the same device will hold at approximately 78% of rated current (3), and trip at approximately 115% of rated current (4).



Sensata Technologies Inc.

529 Pleasant Street Attleboro, MA 02703, USA Phone: +1 508-236-3287

http://www.sensata.com/

Important Notice: Sensata Technologies (Sensata) reserves the right to make changes to or discontinue any product or service identified in this publication without notice. Sensata advises its customers to obtain the latest version of the relevant information to verify, before placing any orders, that the information being relied upon is current. Sensata assumes no responsibility for infringement of patents or rights of others based on Sensata applications assistance or product specifications since Sensata does not possess full access concerning the use or application of customers' products. Sensata also assumes no responsibility for customers' product designs.

The World Depends on Sensors and Controls