(in mm)

On-Board Type (DC) EMI Suppression Filters (EMIFIL®)



# Chip EMIFIL<sup>®</sup> Capacitor Type NFM18C/NFM21C/NFM3DC/NFM41C Series

# NFM18C Series

The NFM18CC series is a 1.6x0.8mm EMI suppression filter for signal lines which has a 3-terminal structure using Murata's multilayer technology.

### Features

- 1. Ultra small size in 1.6x0.8x0.6mm enable high density mounting.
- 3-terminal structure with low residual inductance (ESL)\* characteristics achieves large insertion loss characteristics even in high frequency area.
- 3. The NFM18cc series covers capacitance range from 22 to 22000pF.
- \* Not exceeding one-tenth of monolithic ceramic capacitors (2-terminal).

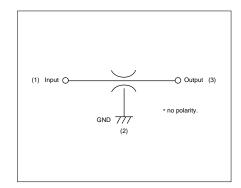
### Applications

- 1. EMI suppression of circuit for insertion loss in quantity.
- 2. Noise suppression up to GHz.

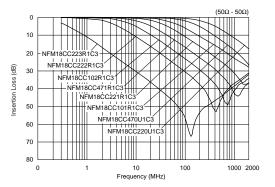
••	0.25±0.1 0.4±0.1 0.8±0.1 0.2±0.1 0.4±0.1 0.8±0.1 0.2±0.1 0.4±0.1 0.8±0.1 0.2±0.1 0.4±0.1 0.8±0.1 0.	0.6±0.1
NFM18C	(2) † 0.2±0.1	

Part Number	Capacitance (pF)	Rated Voltage (Vdc)	Rated Current (mA)	Insulation Resistance (min.) (M ohm)	Operating Temperature Range (°C)
NFM18CC220U1C3	22 +20%,-20%	16	300	1000	-55 to +125
NFM18CC470U1C3	47 +20%,-20%	16	300	1000	-55 to +125
NFM18CC101R1C3	100 +20%,-20%	16	300	1000	-55 to +125
NFM18CC221R1C3	220 +20%,-20%	16	300	1000	-55 to +125
NFM18CC471R1C3	470 +20%,-20%	16	300	1000	-55 to +125
NFM18CC102R1C3	1000 +20%,-20%	16	300	1000	-55 to +125
NFM18CC222R1C3	2200 +20%,-20%	16	300	1000	-55 to +125
NFM18CC223R1C3	22000 +20%,-20%	16	1000	1000	-55 to +125

# Equivalent Circuit



# ■ Insertion Loss Characteristics (Typical)



74



# NFM21C Series

The chip "EMIFIL" NFM21C series is a chip type 3-terminal EMI suppression filter. It can reduce residual inductance to an extremely low level making it excellent for noise suppression at high frequencies.

### Features

- 1. Small and low profile of 2.0x1.25x0.85mm (NFM21C) enables high density mounting.
- 2. 3-terminal structure enables high performance in high frequency range.
- 3. Uses original electrode structure which realizes excellent solderability.
- 4. An electrostatic capacitance range of 22 to 22000pF enables suppression of noise at specific frequencies.

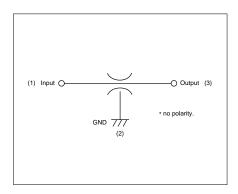
# 0.3:0.2 0.3:0.2 0.6:0.2 0.6:0.2 0.6:0.2 0.0:0.2 (1) (1) (2) (3) (in mm)

### Applications

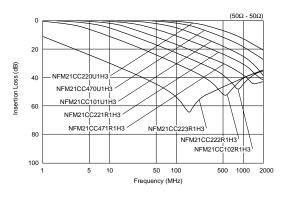
- 1. PCs and peripherals which emit high amount of noises
- Compact size equipment such as PDA, PC card and mobile telecommunications equipment
- 3. Severe EMI suppression and high impedance circuits such as digital circuits

Part Number	Capacitance (pF)	Rated Voltage (Vdc)	Rated Current (mA)	Insulation Resistance (min.) (M ohm)	Operating Temperature Range (°C)
NFM21CC220U1H3	22 +20%,-20%	50	300	1000	-55 to +125
NFM21CC470U1H3	47 +20%,-20%	50	300	1000	-55 to +125
NFM21CC101U1H3	100 +20%,-20%	50	300	1000	-55 to +125
NFM21CC221R1H3	220 +20%,-20%	50	300	1000	-55 to +125
NFM21CC471R1H3	470 +20%,-20%	50	300	1000	-55 to +125
NFM21CC102R1H3	1000 +20%,-20%	50	300	1000	-55 to +125
NFM21CC222R1H3	2200 +20%,-20%	50	300	1000	-55 to +125
NFM21CC223R1H3	22000 +20%,-20%	50	2000	1000	-55 to +125

### Equivalent Circuit



### ■ Insertion Loss Characteristics (Typical)





# NFM3DC Series

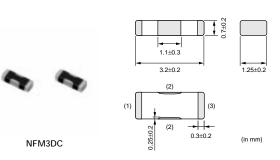
The chip "EMIFIL" NFM3DC series is a chip type 3-terminal EMI suppression filter. It can reduce residual inductance to an extremely low level making it excellent for noise suppression at high frequencies.

### Feature

An electrostatic capacitance range of 22 to 22,000pF enables suppression of noise at specific frequencies.

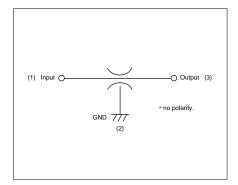
#### Application

High noise radiation and high impedance circuits such as digital circuits

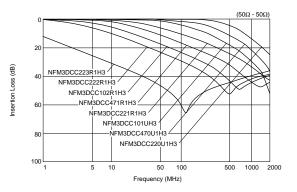


Part Number	Capacitance (pF)	Rated Voltage (Vdc)	Rated Current (mA)	Insulation Resistance (min.) (M ohm)	Operating Temperature Range (°C)
NFM3DCC220U1H3	22 +50%,-20%	50	300	1000	-55 to +125
NFM3DCC470U1H3	47 +50%,-20%	50	300	1000	-55 to +125
NFM3DCC101U1H3	100 +50%,-20%	50	300	1000	-55 to +125
NFM3DCC221R1H3	220 +50%,-20%	50	300	1000	-55 to +125
NFM3DCC471R1H3	470 +50%,-20%	50	300	1000	-55 to +125
NFM3DCC102R1H3	1000 +50%,-20%	50	300	1000	-55 to +125
NFM3DCC222R1H3	2200 +50%,-20%	50	300	1000	-55 to +125
NFM3DCC223R1H3	22000 +50%,-20%	50	300	1000	-55 to +125

### Equivalent Circuit



### ■ Insertion Loss Characteristics (Typical)



76



# NFM41C Series

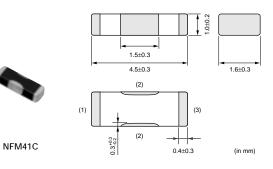
The chip "EMIFIL" NFM41C series is a chip type 3-terminal EMI suppression filter. It can reduce residual inductance to an extremely low level making it excellent for noise suppression at high frequencies.

### Features

An electrostatic capacitance range of 22 to 22,000pF enables suppression of noise at specific frequencies.

### Applications

High noise radiation and high impedance circuits such as digital circuits

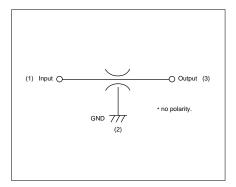


emperature	Range
(°C)	

2

Part Number	Capacitance (pF)	Rated Voltage (Vdc)	Rated Current (mA)	Insulation Resistance (min.) (M ohm)	Operating Temperature Range (°C)
NFM41CC220U2A3	22 +50%,-20%	100	300	10000	-55 to +125
NFM41CC470U2A3	47 +50%,-20%	100	300	10000	-55 to +125
NFM41CC101U2A3	100 +50%,-20%	100	300	10000	-55 to +125
NFM41CC221U2A3	220 +50%,-20%	100	300	10000	-55 to +125
NFM41CC471R2A3	470 +50%,-20%	100	300	10000	-55 to +125
NFM41CC102R2A3	1000 +50%,-20%	100	300	10000	-55 to +125
NFM41CC222R2A3	2200 +50%,-20%	100	300	10000	-55 to +125
NFM41CC223R2A3	22000 +50%,-20%	100	300	10000	-55 to +125

### Equivalent Circuit



### Insertion Loss Characteristics (Typical)

