# SILICON TRANSISTOR 2SD1581

# NPN SILICON EPITAXIAL TRANSISTOR FOR LOW-FREQUENCY POWER AMPLIFIERS

The 2SD1581 is a single type super high hFE transistor and low collector saturation voltage and low power loss. This transistor is ideal for use in high current drives such as mortars, relays, and ramps.

#### FEATURES

NEC

- Ultra high hFE
   hFE = 800 to 3200 (@ VCE = 5.0 V, IC = 500 mA)
- Low collector saturation voltage  $V_{CE(sat)} = 0.18 \text{ V TYP}.$  (@ Ic = 1.0 A, IB = 10 mA)

## ABSOLUTE MAXIMUM RATINGS (Ta = 25°C)

Parameter	Symbol	Ratings	Unit
Collector to base voltage	Vсво	30	V
Collector to emitter voltage	VCEO	25	V
Emitter to base voltage	VEBO	15	V
Collector current (DC)	IC(DC)	2.0	А
Collector current (pulse)	IC(pulse)*	3.0	А
Total power dissipation	Р⊤	1.0	W
Junction temperature	Tj	150	°C
Storage temperature	Tstg	–55 to +150	°C

\* PW  $\leq$  10 ms, duty cycle  $\leq$  50%

## ELECTRICAL CHARACTERISTICS (Ta = 25°C)

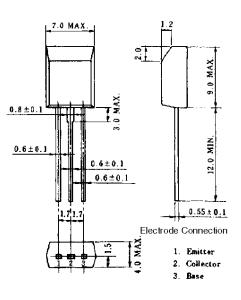
Parameter	Symbol	Conditions		MIN.	TYP.	MAX.	Unit
Collector cutoff current	Ісво	$V_{CB} = 30 V, I_E = 0$				100	nA
Emitter cutoff current	Іево	VEB = 10 V, Ic = 0				100	nA
DC current gain	hfe1	$V_{CE} = 5.0 \text{ V}, \text{ Ic} = 500 \text{ mA}$	*	800	1500	3200	-
DC current gain	hfe2	Vce = 5.0 V, Ic = 2.0 mA	*	400			-
DC base voltage	VBE	Vce = 5.0 V, Ic = 300 mA	*	600	660	700	mV
Collector saturation voltage	V <sub>CE(sat)</sub>	Ic = 1.0 A, I <sub>B</sub> = 10 mA	*		0.18	0.30	V
Base saturation voltage	V <sub>BE(sat)</sub>	Ic = 1.0 A, I <sub>B</sub> = 10 mA	*		0.83	1.2	V
Output capacitance	Cob	Vcb = 10 V, IE = 0, f = 1.0 MHz			26	35	pF
Gain bandwidth product	fт	$V_{CE} = 10 \text{ V}, \text{ I}_{E} = -500 \text{ mA}$		150	350		MHz

\*\* Pulse test PW  $\leq$  350  $\mu$ s, duty cycle  $\leq$  2% per pulsed

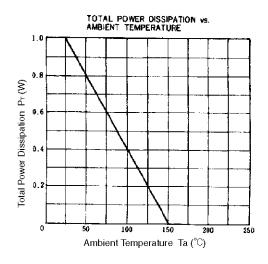
hFE1/hFE CLASSIFICATION M: 800 to 1600 L: 1200 to 2400 K: 2000 to 3200

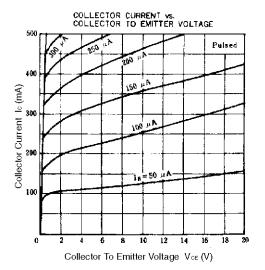
The information in this document is subject to change without notice. Before using this document, please confirm that this is the latest version. Not all devices/types available in every country. Please check with local NEC representative for availability and additional information.

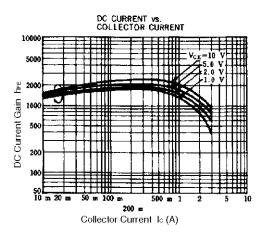
#### PACKAGE DRAWING (UNIT: mm)

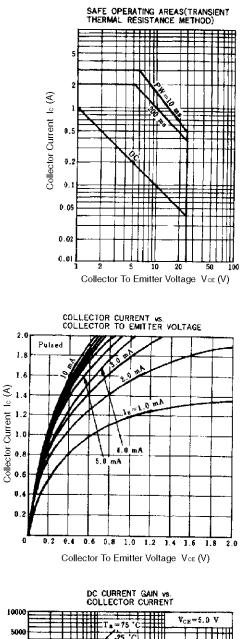


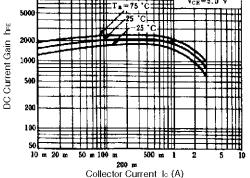
#### **TYPICAL CHARACTERISTICS (Ta = 25°C)**



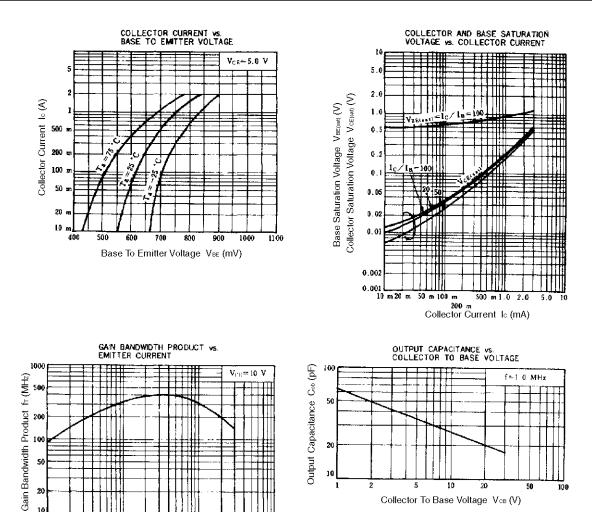








Data Sheet D16197EJ1V0DS



- 2.0

500 m -1.0

-5.0

-10

Collector To Base Voltage V  $_{\mbox{\tiny CB}}$  (V)

10 10 . -20 m

50 m

200

- 100 m Emitter Current I∈ (A)

- The information in this document is current as of July, 2001. The information is subject to change without notice. For actual design-in, refer to the latest publications of NEC's data sheets or data books, etc., for the most up-to-date specifications of NEC semiconductor products. Not all products and/or types are available in every country. Please check with an NEC sales representative for availability and additional information.
- No part of this document may be copied or reproduced in any form or by any means without prior written consent of NEC. NEC assumes no responsibility for any errors that may appear in this document.
- NEC does not assume any liability for infringement of patents, copyrights or other intellectual property rights of third parties by or arising from the use of NEC semiconductor products listed in this document or any other liability arising from the use of such products. No license, express, implied or otherwise, is granted under any patents, copyrights or other intellectual property rights of NEC or others.
- Descriptions of circuits, software and other related information in this document are provided for illustrative
  purposes in semiconductor product operation and application examples. The incorporation of these
  circuits, software and information in the design of customer's equipment shall be done under the full
  responsibility of customer. NEC assumes no responsibility for any losses incurred by customers or third
  parties arising from the use of these circuits, software and information.
- While NEC endeavours to enhance the quality, reliability and safety of NEC semiconductor products, customers
  agree and acknowledge that the possibility of defects thereof cannot be eliminated entirely. To minimize
  risks of damage to property or injury (including death) to persons arising from defects in NEC
  semiconductor products, customers must incorporate sufficient safety measures in their design, such as
  redundancy, fire-containment, and anti-failure features.
- NEC semiconductor products are classified into the following three quality grades:

"Standard", "Special" and "Specific". The "Specific" quality grade applies only to semiconductor products developed based on a customer-designated "quality assurance program" for a specific application. The recommended applications of a semiconductor product depend on its quality grade, as indicated below. Customers must check the quality grade of each semiconductor product before using it in a particular application.

- "Standard": Computers, office equipment, communications equipment, test and measurement equipment, audio and visual equipment, home electronic appliances, machine tools, personal electronic equipment and industrial robots
- "Special": Transportation equipment (automobiles, trains, ships, etc.), traffic control systems, anti-disaster systems, anti-crime systems, safety equipment and medical equipment (not specifically designed for life support)
- "Specific": Aircraft, aerospace equipment, submersible repeaters, nuclear reactor control systems, life support systems and medical equipment for life support, etc.

The quality grade of NEC semiconductor products is "Standard" unless otherwise expressly specified in NEC's data sheets or data books, etc. If customers wish to use NEC semiconductor products in applications not intended by NEC, they must contact an NEC sales representative in advance to determine NEC's willingness to support a given application.

(Note)

(1) "NEC" as used in this statement means NEC Corporation and also includes its majority-owned subsidiaries.

(2) "NEC semiconductor products" means any semiconductor product developed or manufactured by or for NEC (as defined above).

M8E 00.4