
Regarding the change of names mentioned in the document, such as Hitachi Electric and Hitachi XX, to Renesas Technology Corp.

The semiconductor operations of Mitsubishi Electric and Hitachi were transferred to Renesas Technology Corporation on April 1st 2003. These operations include microcomputer, logic, analog and discrete devices, and memory chips other than DRAMs (flash memory, SRAMs etc.) Accordingly, although Hitachi, Hitachi, Ltd., Hitachi Semiconductors, and other Hitachi brand names are mentioned in the document, these names have in fact all been changed to Renesas Technology Corp. Thank you for your understanding. Except for our corporate trademark, logo and corporate statement, no changes whatsoever have been made to the contents of the document, and these changes do not constitute any alteration to the contents of the document itself.

Renesas Technology Home Page: http://www.renesas.com



Renesas Technology Corp. Customer Support Dept. April 1, 2003



Cautions

Keep safety first in your circuit designs!

Renesas Technology Corporation puts the maximum effort into making semiconductor products better
and more reliable, but there is always the possibility that trouble may occur with them. Trouble with
semiconductors may lead to personal injury, fire or property damage.
 Remember to give due consideration to safety when making your circuit designs, with appropriate
measures such as (i) placement of substitutive, auxiliary circuits, (ii) use of nonflammable material or
(iii) prevention against any malfunction or mishap.

Notes regarding these materials

- 1. These materials are intended as a reference to assist our customers in the selection of the Renesas Technology Corporation product best suited to the customer's application; they do not convey any license under any intellectual property rights, or any other rights, belonging to Renesas Technology Corporation or a third party.
- 2. Renesas Technology Corporation assumes no responsibility for any damage, or infringement of any third-party's rights, originating in the use of any product data, diagrams, charts, programs, algorithms, or circuit application examples contained in these materials.
- 3. All information contained in these materials, including product data, diagrams, charts, programs and algorithms represents information on products at the time of publication of these materials, and are subject to change by Renesas Technology Corporation without notice due to product improvements or other reasons. It is therefore recommended that customers contact Renesas Technology Corporation or an authorized Renesas Technology Corporation product distributor for the latest product information before purchasing a product listed herein.
 - The information described here may contain technical inaccuracies or typographical errors. Renesas Technology Corporation assumes no responsibility for any damage, liability, or other loss rising from these inaccuracies or errors.
 - Please also pay attention to information published by Renesas Technology Corporation by various means, including the Renesas Technology Corporation Semiconductor home page (http://www.renesas.com).
- 4. When using any or all of the information contained in these materials, including product data, diagrams, charts, programs, and algorithms, please be sure to evaluate all information as a total system before making a final decision on the applicability of the information and products. Renesas Technology Corporation assumes no responsibility for any damage, liability or other loss resulting from the information contained herein.
- 5. Renesas Technology Corporation semiconductors are not designed or manufactured for use in a device or system that is used under circumstances in which human life is potentially at stake. Please contact Renesas Technology Corporation or an authorized Renesas Technology Corporation product distributor when considering the use of a product contained herein for any specific purposes, such as apparatus or systems for transportation, vehicular, medical, aerospace, nuclear, or undersea repeater use.
- 6. The prior written approval of Renesas Technology Corporation is necessary to reprint or reproduce in whole or in part these materials.
- 7. If these products or technologies are subject to the Japanese export control restrictions, they must be exported under a license from the Japanese government and cannot be imported into a country other than the approved destination.
 - Any diversion or reexport contrary to the export control laws and regulations of Japan and/or the country of destination is prohibited.
- 8. Please contact Renesas Technology Corporation for further details on these materials or the products contained therein.

2SA1025, 2SA1081, 2SA1082

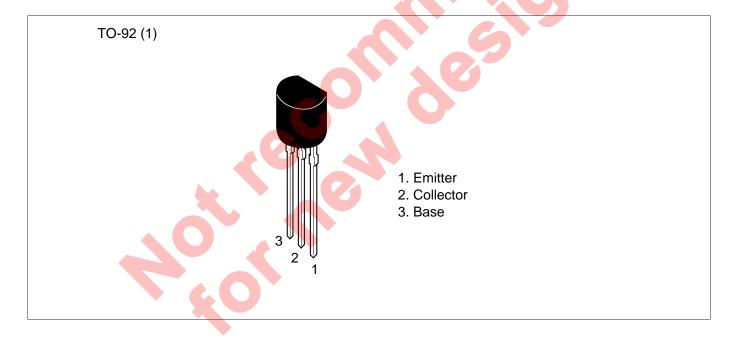
Silicon PNP Epitaxial



Application

- Low frequency amplifier
- Complementary pair with 2SC2396, 2SC2543 and 2SC2544

Outline



2SA1025, 2SA1081, 2SA1082

Absolute Maximum Ratings (Ta = 25°C)

Item	Symbol	2SA1025	2SA1081	2SA1082	Unit
Collector to base voltage	V_{CBO}	-60	-90	-120	V
Collector to emitter voltage	V_{CEO}	-60	-90	-120	V
Emitter to base voltage	V_{EBO}	- 5	- 5	- 5	V
Collector current	I _c	-100	-100	-100	mA
Emitter current	I _E	100	100	100	mA
Collector power dissipation	P_{c}	400	400	400	mW
Junction temperature	Tj	150	150	150	°C
Storage temperature	Tstg	-55 to +150	-55 to +150	-55 to +150	°C

Electrical Characteristics ($Ta = 25^{\circ}C$)

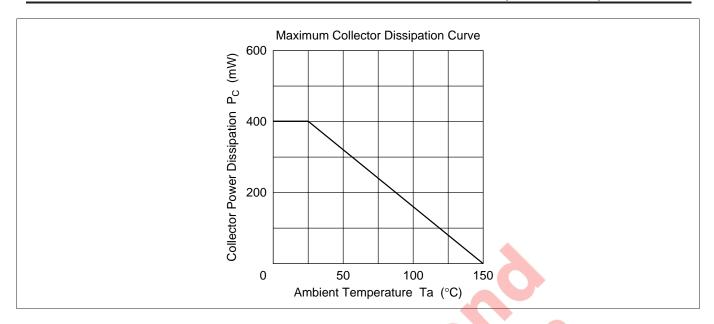
		2SA1025 2SA1081		2SA1082								
Item	Symbol	Min	Тур	Max	Min	Тур	Max	Min	Тур	Max	Unit	Test conditions
Collector to base breakdown voltage	$V_{(BR)CBO}$	-60	_	_	-90	4		-120	7	_	V	$I_{C} = -10 \mu\text{A}, \ I_{E} = 0$
Collector to emitter breakdown voltage	$V_{(BR)CEO}$	-60	_	5	-90	_	6	-120	_	_	V	$I_C = -1 \text{ mA},$ $R_{BE} = \infty$
Emitter to base breakdown voltage	$V_{(BR)EBO}$	- 5			- 5	1	_	- 5	_	-	μΑ	$I_E = -10 \mu A, I_C = 0$
Collector cutoff current	I _{CBO}	4		-0.1		7	-0.1	_	_	-0.1	μΑ	$V_{CB} = -50 \text{ V}, I_{E} = 0$
Emitter cutoff current	I _{EBO}	_	_	-0.1		_	-0.1	_	_	-0.1		$V_{EB} = -2 \text{ V}, I_{C} = 0$
DC current transfer ratio	h _{FE} *1	250	- (800	250	_	800	250	_	800		$V_{CE} = -12 \text{ V},$ $I_{C} = -2 \text{ mA}$
Collector to emitter saturation voltage	V _{CE(sat)}			-0.2	_	_	-0.2	_	_	-0.2	V	$I_C = -10 \text{ mA},$ $I_B = -1 \text{ mA}$
Base to emitter voltage	V_{BE}		-0.6	_	_	-0.6	_	_	-0.6	_	V	$V_{CE} = -12 \text{ V},$ $I_{C} = -2 \text{ mA}$
Gain bandwidth product	f _T	_	90	_	_	90	_	_	90	_	MHz	$V_{CE} = -12 \text{ V},$ $I_{C} = -2 \text{ mA}$
Collector output capacitance	Cob	_	3.5	_	_	3.5	_	_	3.5	_	pF	$V_{CB} = -10 \text{ V}, I_{E} = 0,$ f = 1 MHz

Note: 1. The 2SA1025, 2SA1081 and 2SA1082 are grouped by $h_{\rm FE}$ as follows.

D	E
250 to 500	400 to 800

See characteristic curves of 2SA1083.

2SA1025, 2SA1081, 2SA1082





When using this document, keep the following in mind:

- 1. This document may, wholly or partially, be subject to change without notice.
- 2. All rights are reserved: No one is permitted to reproduce or duplicate, in any form, the whole or part of this document without Hitachi's permission.
- 3. Hitachi will not be held responsible for any damage to the user that may result from accidents or any other reasons during operation of the user's unit according to this document.
- 4. Circuitry and other examples described herein are meant merely to indicate the characteristics and performance of Hitachi's semiconductor products. Hitachi assumes no responsibility for any intellectual property claims or other problems that may result from applications based on the examples described herein.
- 5. No license is granted by implication or otherwise under any patents or other rights of any third party or Hitachi, Ltd.
- 6. MEDICAL APPLICATIONS: Hitachi's products are not authorized for use in MEDICAL APPLICATIONS without the written consent of the appropriate officer of Hitachi's sales company. Such use includes, but is not limited to, use in life support systems. Buyers of Hitachi's products are requested to notify the relevant Hitachi sales offices when planning to use the products in MEDICAL APPLICATIONS.

HITACHI

Hitachi, Ltd.

Semiconductor & IC Div. Nippon Bldg., 2-6-2, Ohte-machi, Chiyoda-ku, Tokyo 100, Japan

Tel: Tokyo (03) 3270-2111 Fax: (03) 3270-5109

For further information write to:

Hitachi America, Ltd. Semiconductor & IC Div. 2000 Sierra Point Parkway Brisbane, CA. 94005-1835 U S A

Tel: 415-589-8300 Fax: 415-583-4207 Hitachi Europe GmbH Electronic Components Group Continental Europe Dornacher Straße 3 D-85622 Feldkirchen München

Tel: 089-9 91 80-0 Fax: 089-9 29 30 00 Hitachi Europe Ltd.
Electronic Components Div.
Northern Europe Headquarters
Whitebrook Park
Lower Cookham Road
Maidenhead
Berkshire SL6 8YA
United Kingdom
Tel: 0628-585000
Fax: 0628-778322

Hitachi Asia Pte. Ltd. 16 Collyer Quay #20-00 Hitachi Tower Singapore 0104 Tel: 535-2100 Fax: 535-1533

Hitachi Asia (Hong Kong) Ltd. Unit 706, North Tower, World Finance Centre, Harbour City, Canton Road Tsim Sha Tsui, Kowloon Hong Kong

Tel: 27359218 Fax: 27306071

