

RFXF5792

1:1 SMT TRANSFORMER

RoHS Compliant and Pb-Free Product Package: \$18

Features

- Frequency Range: 5 MHz to 1200 MHz
- Low Cost and RoHS Compliant
- Industry Standard SMT package
- Available in Tape-and -Reel
- 75Ω Characteristic Impedance



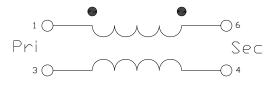
Product Description

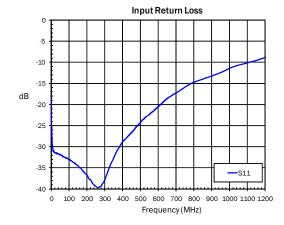
The RFXF5792 Transformer is designed for applications that require small, low cost, and highly reliable surface mount components. Applications may be found in broadband, wireless, and other commincations systems. These units are built Lead-Free and RoHS compliant and feature welded wire construction for increased reliability. S-Parameters are available on request.

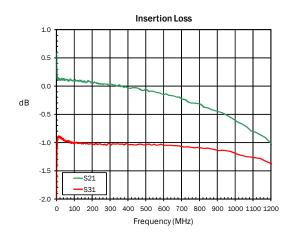
Specifications

Parameter	Specification			Unit
	Min.	Тур.	Max.	Oilit
Frequency Range	5		1200	MHz
Insertion Loss <1dB	5		1000	MHz
Insertion Loss<2dB	5		1200	MHz
Insertion Loss < 3 dB				MHz
Impedance Ratio	1:1			
Туре	Unbalanced to Balanced			

Schematic





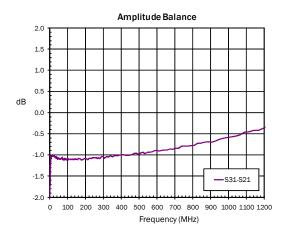


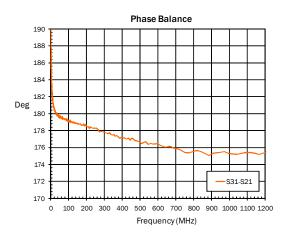
RF MICRO DEVICES®, RFMD®, Optimum Technology Marching®, Enabling Wireless Connectivity™, PowerSizes, PDLARIS™ TOTAL RADIO™ and UtimateBlue™ are trademarks of RFMD, LLC. BLUETODTH is a trade mark owned the Bulletonth Si Di Inc. LLS A and Lingset for use the RFMD, All other trademarks and reviewed trademarks are the moments of their respective moveres. ACCOME, Be Micro Devices.

Prelim DS090924

RFXF5792







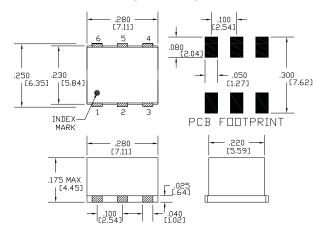
Pin Out

Pin	Name		
1	Primary Dot		
2, 5	NC		
3	Primary		
4	Secondary		
6	Secondary Dot		

Absolute Maximum Ratings

Parameter	Rating	Unit
RF Power	2	W
Operating Temperature	-40 to +85	°C
Storage Temperature	-55 to +100	°C

Package Drawing - S18



Exceeding any one or a combination of the Absolute Maximum Rating conditions may cause permanent damage to the device. Extended application of Absolute Maximum Rating conditions to the device may reduce device reliability. Specified typical performance or functional operation of the device under Absolute Maximum Rating conditions is not implied.

RoHS status based on EUDirective 2002/95/EC (at time of this document revision).

The information in this publication is believed to be accurate and reliable. However, no responsibility is assumed by RF Micro Devices, Inc. ("RFMD") for its use, nor for any infringement of patents, or other rights of third parties, resulting from its use. No license is granted by implication or otherwise under any patent or patent rights of RFMD. RFMD reserves the right to change component circuitry, recommended application circuitry and specifications at any time without prior notice.