

# **DIRECTIONAL COUPLER**

C13-0140

The C13-0140 is a broadband 1-40 GHz, 13 dB directional coupler. The multisection tri-plate stripline design exhibits excellent coupling flatness and VSWR at all ports. Custom designs are also available, contact the factory for details.



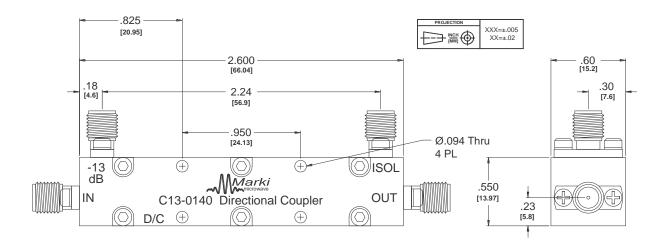
#### **Features**

- **Broadband Performance**
- **Excellent Coupling Flatness**
- **High Directivity**
- Low VSWR

### **Electrical Specifications**

Parameter <sup>1</sup>	Frequency Range (GHz)	Min	Тур	Max
Mean Coupling (dB)			13	
Amplitude Flatness (dB) <sup>2</sup>			±1	±2.2
Direct Line Insertion Loss (dB)				3
VSWR	1 to 30			1.35
	30 to 40			1.5
Directivity (dB)	1 to 20	13	16	
	20 to 40	9	13	
Weight (g)			45	

 $<sup>^1\</sup>text{Specifications}$  guaranteed when operated in a  $50\Omega$  system.  $^2\text{Deviation}$  from average coupling.



215 Vineyard Court, Morgan Hill, CA 95037 | Ph: 408.778.4200 | Fax 408.778.4300 | info@markimicrowave.com



# **DIRECTIONAL COUPLER**

C13-0140

Page 2

### **Typical Performance**

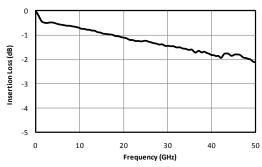


Fig. 1. Direct line insertion loss.

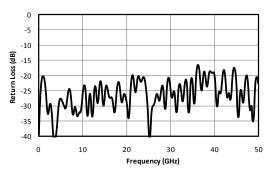


Fig. 2. Typical port return loss.

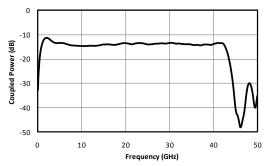


Fig. 3. Coupled port power.

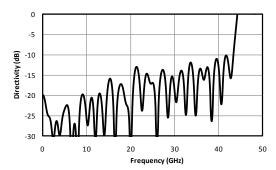


Fig. 4. Typical directivity.

Model Number	Description		
C13-0140	1-40 GHz 13 dB Directional Coupler with 2.92 mm Female connectors		

Marki Microwave reserves the right to make changes to the product(s) or information contained herein without notice. Marki Microwave makes no warranty, representation or guarantee regarding the suitability of its products for any particular purpose, nor does Marki Microwave assume any liability whatsoever arising out of the use of or application of any product.





215 Vineyard Court, Morgan Hill, CA 95037 | Ph: 408.778.4200 | Fax 408.778.4300 | info@markimicrowave.com