TOSHIBA CMOS Digital Integrated Circuit Silicon Monolithic

TC4017BP,TC4017BF

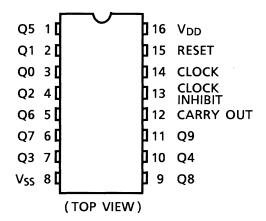
TC4017BP/TC4017BF Decade Counter/Divider

TC4017BP/BF is decimal Johnson counter consisting of 5 stage D-type flip-flop equipped with the decoder to convert the output to decimal.

Depending on the number of count pulses fed to CLOCK or CLOCK INHIBIT one output among 10 output lines "Q0" through "Q9" becomes "H" level.

The counter advances its state at rising edge of CLOCK (CLOCK INHIBIT = "L") or falling edge of CLOCK INHIBIT (CLOCK = "H"). RESET input to "H" level resets the counter to Q0 = "H" and Q1 through Q9 = "L" regardless of CLOCK and CLOCK INHIBIT.

Pin Assignment



TC4017BP DIP16-P-300-2.54A TC4017BF SOP16-P-300-1.27A Weight DIP16-P-300-2.54A : 1.00 g (typ.) SOP16-P-300-1.27A : 0.18 g (typ.)

Truth Table

	Selected				
CLOCKA	CLOCK INHIBIT∆	RESET	Output		
*	*	Н	Q0		
*	Н	L	Qn (NC)		
L	*	L	Qn (NC)		
	L	L	Qn + 1		
	L	L	Qn (NC)		
Н		L	Qn (NC)		
Н		L	Qn + 1		

 Δ : Level change

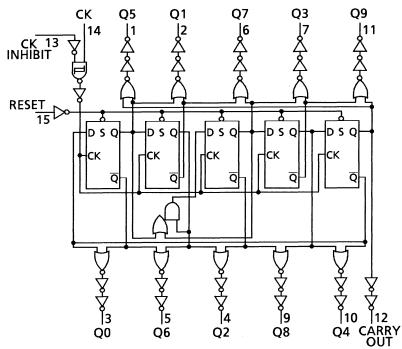
*: Don't care

NC: No change

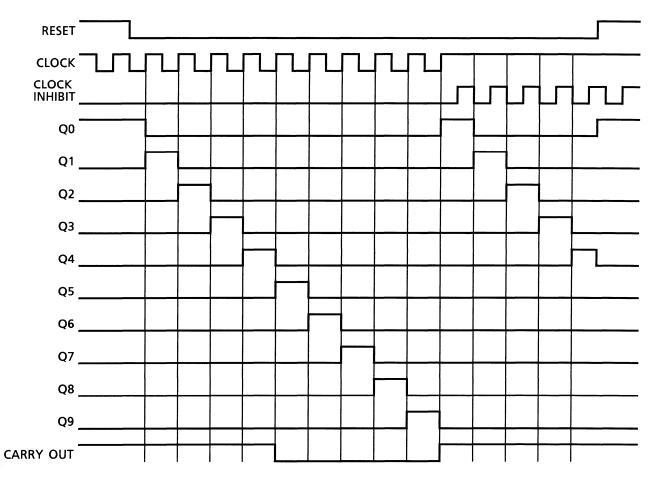
carry out { "H"..........Q0~Q4 = "H" { "L".......Q5~Q9 = "H"

TOSHIBA

Logic Diagram



Timing Chart



Absolute Maximum Ratings (Note)

Characteristics	Symbol	Rating	Unit
DC supply voltage	V _{DD}	$V_{SS}-0.5V_{SS}+20$	V
Input voltage	V _{IN}	$V_{SS} - 0.5 \text{-} V_{DD} + 0.5$	V
Output voltage	V _{OUT}	$V_{SS} - 0.5 \text{-} V_{DD} + 0.5$	V
DC input current	I _{IN}	±10	mA
Power dissipation	PD	300 (DIP)/180 (SOIC)	mW
Operating ambient temperature range	T _{opr}	-40~85	°C
Storage temperature range	T _{stg}	-65~150	°C

Note: Exceeding any of the absolute maximum ratings, even briefly, lead to deterioration in IC performance or even destruction.

Using continuously under heavy loads (e.g. the application of high temperature/current/voltage and the significant change in temperature, etc.) may cause this product to decrease in the reliability significantly even if the operating conditions (i.e. operating temperature/current/voltage, etc.) are within the absolute maximum ratings and the operating ranges.

Please design the appropriate reliability upon reviewing the Toshiba Semiconductor Reliability Handbook ("Handling Precautions"/"Derating Concept and Methods") and individual reliability data (i.e. reliability test report and estimated failure rate, etc).

Operating Ranges (V_{SS} = 0 V) (Note)

Characteristics	Symbol	Test Condition	Min	Тур.	Max	Unit
DC supply voltage	V _{DD}	—	3	_	18	V
Input voltage	V _{IN}	_	0		V _{DD}	V

Note: The operating ranges must be maintained to ensure the normal operation of the device. Unused inputs must be tied to either V_{DD} or V_{SS} .

Static Electrical Characteristics ($V_{SS} = 0 V$)

(naracteristics -		Sym-	Test Condition		-40°C		25°C			85°C			
		bol		V _{DD} (V)	Min	Max	Min	Тур.	Max	Min	Max	Unit	
				5	4.95		4.95	5.00		4.95	—		
High-level voltage	output	VOH	I _{OUT} < 1 μΑ V _{IN} = V _{SS} , V _{DD}	10	9.95	—	9.95	10.00	—	9.95	—	V	
Ū			VIN - VSS, VDD	15	14.95	_	14.95	15.00	_	14.95			
			I _{OUT} < 1 μΑ	5	—	0.05	—	0.00	0.05	—	0.05		
Low-level voltage	output	V _{OL}	$V_{IN} = V_{SS}, V_{DD}$	10	—	0.05	—	0.00	0.05	—	0.05	V	
Ū			VIN - VSS, VDD	15	_	0.05	—	0.00	0.05		0.05		
			V _{OH} = 4.6 V	5	-0.61	—	-0.51	-1.0	—	-0.42	—		
			$V_{OH} = 2.5 V$	5	-2.50	—	-2.10	-4.0	—	-1.70	—		
Output hig	h current	IOH	V _{OH} = 9.5 V	10	-1.50	—	-1.30	-2.2	—	-1.10	—	mA	
			V _{OH} = 13.5 V	15	-4.00	—	-3.40	-9.0	—	-2.80	—		
			$V_{IN}=V_{SS},V_{DD}$										
		I _{OL}	V _{OL} = 0.4 V	5	0.61		0.51	1.5		0.42	—	mA	
	/ current		$V_{OL} = 0.5 V$	10	1.50	—	1.30	3.8	—	1.10	—		
Output low	Output low current		V _{OL} = 1.5 V	15	4.00	—	3.40	15.0	—	2.80	—	III/A	
			$V_{IN}=V_{SS},V_{DD}$										
		V _{IH}	$V_{OUT} = 0.5 V, 4.5 V$	5	3.5		3.5	2.75		3.5	—	V	
Input high	voltago		V _{OUT} = 1.0 V, 9.0 V	10	7.0	—	7.0	5.50	—	7.0	—		
input nigh	vollage		$V_{OUT} = 1.5 V, 13.5 V$	15	11.0	—	11.0	8.25	—	11.0	—		
			$ I_{OUT} < 1 \ \mu A$										
			$V_{OUT} = 0.5 V, 4.5 V$	5	_	1.5	_	2.25	1.5	_	1.5		
Input low			V _{OUT} = 1.0 V, 9.0 V	10	—	3.0	—	4.50	3.0	—	3.0	v	
Input low voltage		VIL	$V_{OUT} = 1.5 V, 13.5 V$	15	—	4.0	—	6.75	4.0	—	4.0		
			$ I_{OUT} < 1 \ \mu A$										
Input	"H" level	IIН	V _{IH} = 18 V	18		0.1	_	10 ⁻⁵	0.1		1.0	μA	
current	"L" level	١ _{١L}	$V_{IL} = 0 V$	18		-0.1	_	-10 ⁻⁵	-0.1		-1.0	μΑ	
	-			5	_	5	—	0.005	5	_	150		
Quiescent current	Quiescent supply current		V _{IN} = V _{SS} , V _{DD} (Note)	10	—	10		0.010	10	—	300	μA	
			(NOLE)	15	_	15	—	0.015	20		600		

Note: All valid input combinations.

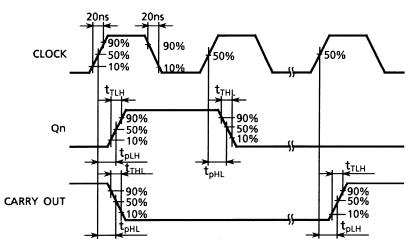
Dynamic Electrical Characteristics (Ta = 25° C, V_{SS} = 0 V, C_L = 50 pF)

	O maked	Test Condition	Min	-	Mari	1 1 14	
Characteristics	Symbol		V _{DD} (V)	Min	Тур.	Max	Unit
Output transition time			5		80	200	
Output transition time	t _{TLH}	_	10	—	50	100	ns
(low to high)			15	—	40	80	
Output transition time			5	_	80	200	
Output transition time	t _{THL}	—	10	—	50	100	ns
(high to low)			15	—	40	80	
Propagation delay time	t		5	—	325	650	
(CLOCK-Qn)	t _{pLH} t	—	10	—	135	270	ns
	^t pHL		15		85	170	
Propagation delay time	t		5	—	280	600	
(CLOCK-CARRY OUT)	t _{pLH}	_	10	—	110	250	ns
	^t pHL		15	—	75	160	
Propagation delay time	t		5	—	265	530	
RESET-Qn	t _{pLH}	_	10	—	115	230	ns
RESET-CARRY OUT	^t pHL		15	—	85	170	
			5	2.5	6.0		
Max clock frequency	f _{CL}	—	10	5.0	12.0	—	MHz
			15	6.7	13.5	_	
			5	—	85	200	
Min clock pulse width	tw	—	10	—	40	90	ns
			15	_	35	60	
Min pulse width			5	—	50	260	
(RESET)	twH	—	10	—	20	110	ns
			15	—	15	60	
Max clock rise time	t _{rCL}	_	5	No limit			
Max clock fall time			10				μS
	t _{fCL}		15		-	-	
Min set-up time			5	—	30	230	
(CLOCK INHIBIT-CLOCK)	tsu	_	10	—	15	100	ns
			15		10	70	
Min removal time			5	—	-55	400	
(RESET-CLOCK)	t _{rem}	—	10	—	-20	275	ns
			15		-15	150	
Input capacitance	C _{IN}	—		_	5	7.5	pF

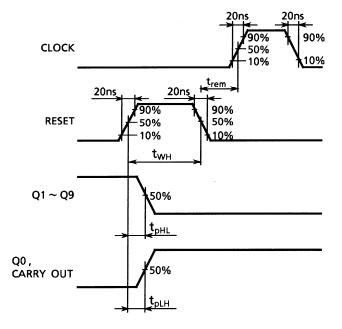
<u>TOSHIBA</u>

Waveforms for Measurement of Dynamic Characteristics

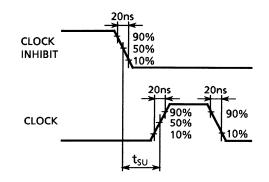
Waveform 1



Waveform 2



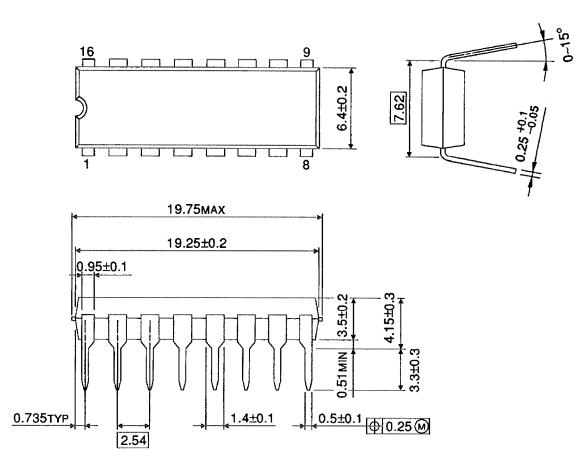
Waveform 3



Package Dimensions

DIP16-P-300-2.54A

Unit : mm



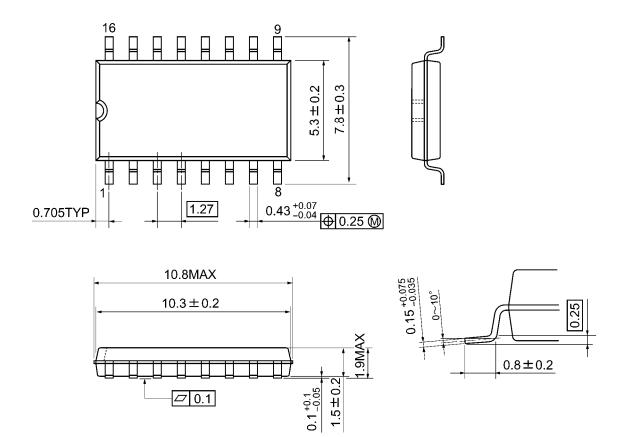
Weight: 1.00 g (typ.)



Package Dimensions

SOP16-P-300-1.27A

Unit: mm



Weight: 0.18 g (typ.)

RESTRICTIONS ON PRODUCT USE

- Toshiba Corporation, and its subsidiaries and affiliates (collectively "TOSHIBA"), reserve the right to make changes to the information in this document, and related hardware, software and systems (collectively "Product") without notice.
- This document and any information herein may not be reproduced without prior written permission from TOSHIBA. Even with TOSHIBA's written permission, reproduction is permissible only if reproduction is without alteration/omission.
- Though TOSHIBA works continually to improve Product's quality and reliability, Product can malfunction or fail. Customers are responsible for complying with safety standards and for providing adequate designs and safeguards for their hardware, software and systems which minimize risk and avoid situations in which a malfunction or failure of Product could cause loss of human life, bodily injury or damage to property, including data loss or corruption. Before creating and producing designs and using, customers must also refer to and comply with (a) the latest versions of all relevant TOSHIBA information, including without limitation, this document, the specifications, the data sheets and application notes for Product and the precautions and conditions set forth in the "TOSHIBA Semiconductor Reliability Handbook" and (b) the instructions for the application that Product will be used with or for. Customers are solely responsible for all aspects of their own product design or applications, including but not limited to (a) determining the appropriateness of the use of this Product in such design or applications; (b) evaluating and determining the applicability of any information contained in this document, or in charts, diagrams, programs, algorithms, sample application circuits, or any other referenced documents; and (c) validating all operating parameters for such designs and applications. TOSHIBA ASSUMES NO LIABILITY FOR CUSTOMERS' PRODUCT DESIGN OR APPLICATIONS.
- Product is intended for use in general electronics applications (e.g., computers, personal equipment, office equipment, measuring equipment, industrial robots and home electronics appliances) or for specific applications as expressly stated in this document. Product is neither intended nor warranted for use in equipment or systems that require extraordinarily high levels of quality and/or reliability and/or a malfunction or failure of which may cause loss of human life, bodily injury, serious property damage or serious public impact ("Unintended Use"). Unintended Use includes, without limitation, equipment used in nuclear facilities, equipment used in the aerospace industry, medical equipment, equipment used for automobiles, trains, ships and other transportation, traffic signaling equipment, equipment used to control combustions or explosions, safety devices, elevators and escalators, devices related to electric power, and equipment used in finance-related fields. Do not use Product for Unintended Use unless specifically permitted in this document.
- Do not disassemble, analyze, reverse-engineer, alter, modify, translate or copy Product, whether in whole or in part.
- Product shall not be used for or incorporated into any products or systems whose manufacture, use, or sale is prohibited under any applicable laws or regulations.
- The information contained herein is presented only as guidance for Product use. No responsibility is assumed by TOSHIBA for any infringement of patents or any other intellectual property rights of third parties that may result from the use of Product. No license to any intellectual property right is granted by this document, whether express or implied, by estoppel or otherwise.
- ABSENT A WRITTEN SIGNED AGREEMENT, EXCEPT AS PROVIDED IN THE RELEVANT TERMS AND CONDITIONS OF SALE FOR PRODUCT, AND TO THE MAXIMUM EXTENT ALLOWABLE BY LAW, TOSHIBA (1) ASSUMES NO LIABILITY WHATSOEVER, INCLUDING WITHOUT LIMITATION, INDIRECT, CONSEQUENTIAL, SPECIAL, OR INCIDENTAL DAMAGES OR LOSS, INCLUDING WITHOUT LIMITATION, LOSS OF PROFITS, LOSS OF OPPORTUNITIES, BUSINESS INTERRUPTION AND LOSS OF DATA, AND (2) DISCLAIMS ANY AND ALL EXPRESS OR IMPLIED WARRANTIES AND CONDITIONS RELATED TO SALE, USE OF PRODUCT, OR INFORMATION, INCLUDING WARRANTIES OR CONDITIONS OF MERCHANTABILITY, FITNESS FOR A PARTICULAR PURPOSE, ACCURACY OF INFORMATION, OR NONINFRINGEMENT.
- Do not use or otherwise make available Product or related software or technology for any military purposes, including without limitation, for the design, development, use, stockpiling or manufacturing of nuclear, chemical, or biological weapons or missile technology products (mass destruction weapons). Product and related software and technology may be controlled under the Japanese Foreign Exchange and Foreign Trade Law and the U.S. Export Administration Regulations. Export and re-export of Product or related software or technology are strictly prohibited except in compliance with all applicable export laws and regulations.
- Please contact your TOSHIBA sales representative for details as to environmental matters such as the RoHS compatibility of Product. Please use Product in compliance with all applicable laws and regulations that regulate the inclusion or use of controlled substances, including without limitation, the EU RoHS Directive. TOSHIBA assumes no liability for damages or losses occurring as a result of noncompliance with applicable laws and regulations.