

BB179B

UHF variable capacitance diode Rev. 02 — 5 October 2004

Product data sheet



1.1 General description

The BB179B is a variable capacitance diode, fabricated in planar technology and encapsulated in the SOD523 (SC-79) ultra small SMD plastic package. The excellent matching performance is achieved by gliding matching and a Direct Matching Assembly (DMA) procedure.

1.2 Features

- Excellent linearity
- Excellent matching to 2 % DMA
- Ultra small SMD plastic package
- Arr C_{d(28V)}: 2.1 pF; C_{d(1V)} to C_{d(28V)} ratio: 9
- Low series resistance.

1.3 Applications

- Electronic tuning in UHF television tuners
- Voltage Controlled Oscillators (VCO).

2. **Pinning information**

Table 1: **Pinning**

Pin	Description	Simplified outline [1]	Symbol
1	cathode		
2	anode	1 2 Top view	sym008

^[1] The marking bar indicates the cathode.

3. **Ordering information**

Ordering information Table 2:

Type number	Package				
	Name	Description	Version		
BB179B	SC-79	plastic surface mounted package; 2 leads	SOD523		



UHF variable capacitance diode

4. Marking

Table 3: Marking

Type number	Marking code
BB179B	С

5. Limiting values

Table 4: Limiting values

In accordance with the Absolute Maximum Rating System (IEC 60134).

Symbol	Parameter	Conditions	Min	Max	Unit
V_R	reverse voltage		-	32	V
V_{RM}	peak reverse voltage	in series with a 10 $k\Omega$ resistor	-	35	V
I _F	forward current		-	20	mA
T _{stg}	storage temperature		-55	+150	°C
T _j	junction temperature		-55	+125	°C

6. Characteristics

Table 5: Characteristics

 $T_i = 25$ °C unless otherwise specified.

Symbol	Parameter	Conditions		Min	Тур	Max	Unit
I_R	reverse current	see Figure 2					
		V _R = 30 V		-	-	10	nA
		$V_R = 30 \text{ V}; T_j = 85 ^{\circ}\text{C}$		-	-	200	nA
r _s	diode series resistance	f = 470 MHz	[1]	-	0.6	0.75	Ω
C _d	diode capacitance	f = 1 MHz; see <u>Figure 1</u> and <u>3</u>					
		V _R = 1 V		18.22	-	20	pF
		V _R = 28 V		1.9	2.1	2.25	pF
$\frac{C_{d(1V)}}{C_{d(2V)}}$	capacitance ratio	f = 1 MHz		-	1.27	-	
$\frac{C_{d(1V)}}{C_{d(28V)}}$	capacitance ratio	f = 1 MHz		8.45	9	10	
$\frac{C_{d(25V)}}{C_{d(28V)}}$	capacitance ratio	f = 1 MHz		-	1.05	-	
$\frac{\Delta C_d}{C_d}$	capacitance matching	$V_R = 1 \text{ V to } 28 \text{ V; in a}$ sequence of 10 diodes (gliding)		-	-	2	%

^[1] V_R is the value at which $C_d = 9 pF$

Product data sheet

UHF variable capacitance diode

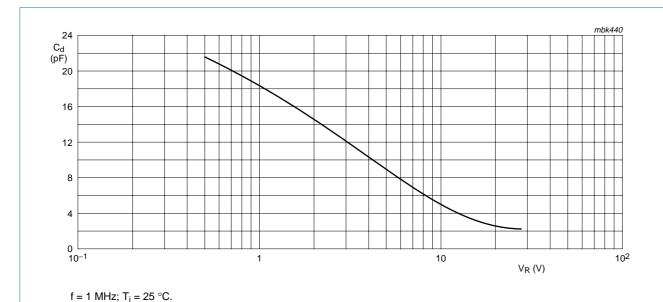


Fig 1. Diode capacitance as a function of reverse voltage; typical values.

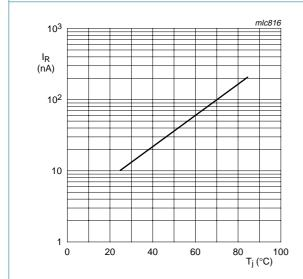
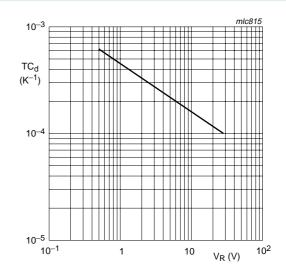


Fig 2. Reverse current as a function of junction temperature; maximum values.



 $T_i = 0$ °C to 85 °C.

Fig 3. Temperature coefficient of diode capacitance as a function of reverse voltage; typical values.

3 of 7

UHF variable capacitance diode

7. Package outline

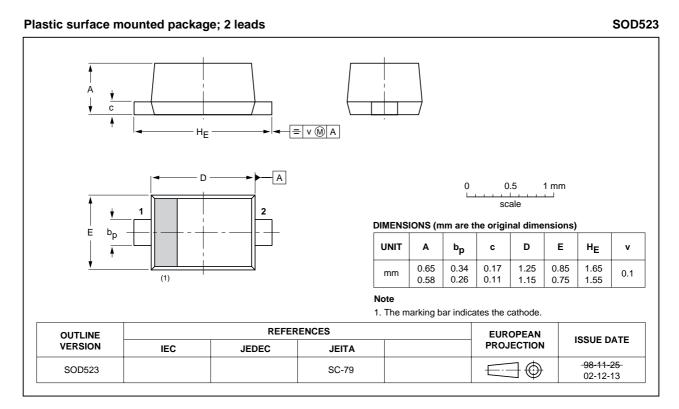


Fig 4. Package outline SOD523 (SC-79).



8. Revision history

Table 6: Revision history

Document ID	Release date	Data sheet status	Change notice	Order number	Supersedes
BB179B_2	20041005	Product data sheet	-	9397 750 13833	BB179B_1
Modifications: • The format of this data sheet ha information standard of Philips S			-	comply with the new	v presentation and
	 <u>Table 5 "Characteristics"</u>: ΔC_d/C_d conditions changed from sequence of 15 diodes to sequence of 10 diodes 				
	• Table 5 "C	naracteristics": added typ	oical value of 2.1 pF	for C _{d(28V)}	
	• Table 5 "C	naracteristics": added typ	oical value of 9 for C	$C_{d(1V)}$ to $C_{d(28V)}$ ratio).
BB179B_1	19971113	Product specification	-	9397 750 02984	-

UHF variable capacitance diode



Level	Data sheet status [1]	Product status [2] [3]	Definition
I	Objective data	Development	This data sheet contains data from the objective specification for product development. Philips Semiconductors reserves the right to change the specification in any manner without notice.
II	Preliminary data	Qualification	This data sheet contains data from the preliminary specification. Supplementary data will be published at a later date. Philips Semiconductors reserves the right to change the specification without notice, in order to improve the design and supply the best possible product.
III	Product data	Production	This data sheet contains data from the product specification. Philips Semiconductors reserves the right to make changes at any time in order to improve the design, manufacturing and supply. Relevant changes will be communicated via a Customer Product/Process Change Notification (CPCN).

- [1] Please consult the most recently issued data sheet before initiating or completing a design.
- [2] The product status of the device(s) described in this data sheet may have changed since this data sheet was published. The latest information is available on the Internet at URL http://www.semiconductors.philips.com.
- [3] For data sheets describing multiple type numbers, the highest-level product status determines the data sheet status.

10. Definitions

Short-form specification — The data in a short-form specification is extracted from a full data sheet with the same type number and title. For detailed information see the relevant data sheet or data handbook.

Limiting values definition — Limiting values given are in accordance with the Absolute Maximum Rating System (IEC 60134). Stress above one or more of the limiting values may cause permanent damage to the device. These are stress ratings only and operation of the device at these or at any other conditions above those given in the Characteristics sections of the specification is not implied. Exposure to limiting values for extended periods may affect device reliability.

Application information — Applications that are described herein for any of these products are for illustrative purposes only. Philips Semiconductors make no representation or warranty that such applications will be suitable for the specified use without further testing or modification.

11. Disclaimers

Life support — These products are not designed for use in life support appliances, devices, or systems where malfunction of these products can reasonably be expected to result in personal injury. Philips Semiconductors customers using or selling these products for use in such applications do so at their own risk and agree to fully indemnify Philips Semiconductors for any damages resulting from such application.

Right to make changes — Philips Semiconductors reserves the right to make changes in the products - including circuits, standard cells, and/or software - described or contained herein in order to improve design and/or performance. When the product is in full production (status 'Production'), relevant changes will be communicated via a Customer Product/Process Change Notification (CPCN). Philips Semiconductors assumes no responsibility or liability for the use of any of these products, conveys no license or title under any patent, copyright, or mask work right to these products, and makes no representations or warranties that these products are free from patent, copyright, or mask work right infringement, unless otherwise specified.

12. Contact information

For additional information, please visit: http://www.semiconductors.philips.com
For sales office addresses, send an email to: sales.addresses@www.semiconductors.philips.com

UHF variable capacitance diode

13. Contents

1	Product profile
1.1	General description
1.2	Features
1.3	Applications
2	Pinning information 1
3	Ordering information 1
4	Marking 2
5	Limiting values 2
6	Characteristics 2
7	Package outline 4
8	Revision history 5
9	Data sheet status 6
10	Definitions 6
11	Disclaimers 6
12	Contact information 6

© Koninklijke Philips Electronics N.V. 2004

All rights are reserved. Reproduction in whole or in part is prohibited without the prior written consent of the copyright owner. The information presented in this document does not form part of any quotation or contract, is believed to be accurate and reliable and may be changed without notice. No liability will be accepted by the publisher for any consequence of its use. Publication thereof does not convey nor imply any license under patent- or other industrial or intellectual property rights.

Date of release: 5 October 2004 Document number: 9397 750 13833

