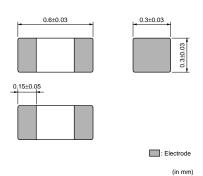
#### Data Sheet

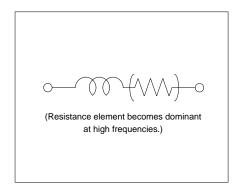
# EMIFIL® (Inductor type) Chip Ferrite Bead

# **BLM03P Series (0201 Size)**

#### ■ Dimensions



#### **■** Equivalent Circuit



#### ■ Packaging

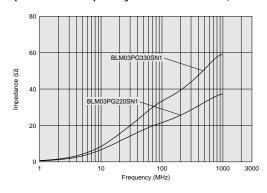
Code	Packaging	Minimum Quantity	
D	180mm Paper Tape	15000	
J	330mm Paper Tape	50000	
В	Bulk(Bag)	1000	

#### ■ Rated Value (□: packaging code)

Part Number	Impedance (at 100MHz/20°C)	Impedance (at 1GHz/20°C)	Rated Current	DC Resistance	Operating Temperature Range
BLM03PG220SN1□	22ohm±25%	-	900mA	0.065ohm max	-55 to +125°C
BLM03PG330SN1□	33ohm±25%	-	750mA	0.090ohm max	-55 to +125°C

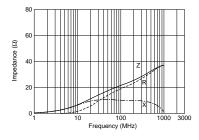
Number of Circuits: 1

#### ■ Impedance-Frequency Characteristics (Main Items)



## ■ Impedance-Frequency Characteristics

#### BLM03PG220SN1



Continued on the following page.

• This data sheet is applied for CHIP FERRITE BEAD used for General Electronics equipment for your design.

#### **⚠ Note:**

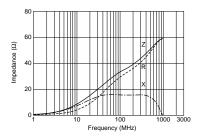
- 1. This datasheet is downloaded from the website of Murata Manufacturing co., Itd. Therefore, it's specifications are subject to change or our products in it may be discontinued without advance notice. Please check with our sales representatives or product engineers before ordering.
- 2. This datasheet has only typical specifications because there is no space for detailed specifications. Therefore, please approve our product specifications or transact the approval sheet for product specifications before ordering.

#### Data Sheet

Continued from the preceding page.

### ■ Impedance-Frequency Characteristics

#### BLM03PG330SN1



#### ■ ①Caution/Notice

#### 

Do not use products beyond the rated current as this may create excessive heat and deteriorate the insulation resistance.

#### Notice

Solderability of Tin plating termination chip might be deteriorated when low temperature soldering profile where peak solder temperature is below the Tin melting point is used. Please confirm the solderability of Tin plating termination chip before use.

• This data sheet is applied for CHIP FERRITE BEAD used for General Electronics equipment for your design.

#### **⚠ Note:**

- 1. This datasheet is downloaded from the website of Murata Manufacturing co., ltd. Therefore, it's specifications are subject to change or our products in it may be discontinued without advance notice. Please check with our sales representatives or product engineers before ordering.
- 2. This datasheet has only typical specifications because there is no space for detailed specifications. Therefore, please approve our product specifications or transact the approval sheet for product specifications before ordering.