


Multistage Series MS2,192,14,20,11,18

Thermoelectric Modules

Innovative **Technology** for a **Connected** World



The MS Series of thermoelectric modules (TEMs) are designed to reach cool down temperatures that are not achievable with single stage TEMs.

This product line is available in numerous heat pumping capacities, geometric shapes and temperature differentials. Assembled with Bismuth Telluride semiconductor material and thermally conductive Aluminum Oxide ceramics, the MS Series is designed for higher current and lower heat-pumping applications.

FEATURES **FROHS**

- High temperature differential
- Precise temperature control
- Reliable solid state operation
- Environmentally friendly
- DC operation
- RoHS compliant

APPLICATIONS

- CCD cameras
- Electron microscope
- Calibration equipment
- Photonics laser systems
- Gas analyzers
- infrared (IR) Sensors
- Guidance Systems

PERFORMANCE SPECIFICATIONS					
Hot Side Temperature (°C) 25					
Qmax (Watts)	39.9				
Delta Tmax (°C)	87				
Imax (Amps)	6.8				
Vmax (Volts)	15.8				

SUFFIX	THICKNESS (PRIOR TO TINNING)	FLATNESS & PARALLELISM	HOT FACE	COLD FACE	LEAD LENGTH
00	$0.326'' \pm 0.008''$	0.001" / 0.004"	Metallized	Metallized	7.87"
11	0.319"± 0.008"	0.001" / 0.002"	Lapped	Lapped	7.87"
22	0.326"± 0.008"	0.001" / 0.004"	Pre-tinned	Pre-tinned	7.87"

SEALING OPTION

SUFFIX	SEALANT	COLOR	TEMP RANGE	DESCRIPTION
RT	RTV	White	-60 to 204 °C	Non-corrosive, silicone adhesive sealant
EP	Ероху	Black	-55 to 150 °C	Low density syntactic foam epoxy encapsulant

global solutions: local support ™

Americas: +1 888.246.9050 Europe: +46.31.420530 Asia: +86.755.2714.1166

clv.customerpos@lairdtech.com

www.lairdtech.com

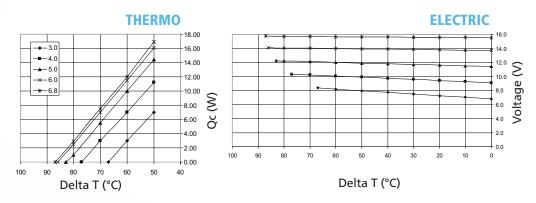


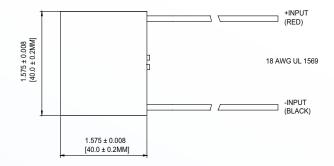
Multistage Series MS2,192,14,20,11,18

Thermoelectric Modules

Innovative **Technology** for a **Connected** World

Performance Curves at Th = 25°C







Ceramic Material: 96% Alumina Ceramics Solder Construction: 138°C, Bismuth Tin (BiSn)

OPERATING TIPS

- Max Operating Temperature: 80°C
- Do not exceed Imax or Vmax when operating module
- Reference assembly guidelines for recommended installation
- Solder tinning also available on metallized ceramics

THR-DS-MS2, 192, 14, 20, 11, 18 0609

Any information furnished by Laird Technologies, Inc. and its agents is believed to be accurate and reliable. Responsibility for the use and application of Laird Technologies materials rests with the end user, since Laird Technologies and its agents cannot be aware of all potential uses. Laird Technologies makes no warranties as to the fitness, merchantability or suitability of any Laird Technologies materials or products for any specific or general uses. Laird Technologies shall not be liable for incidental or consequential damages of any kind. All Laird Technologies products are sold pursuant to the Laird Technologies Terms and Conditions of sale in effect from time to time, a copy of which will be turnished upon request. © Copyinght 2009 Laird Technologies, Inc. All Rights Reserved. Laird, Laird Technologies, the Laird Technologies, the Laird Technologies, the Laird Technologies and the marks or expressed marks or lair and the control of the product or service names may be the property of third parties. Nothing herein provides a license under any Laird Technologies or any third party intellectual property rights.