
## 3M<sup>™</sup> D Ribbon Wiremount Plug

Metal Face 50 Position Shell, Optional Bailmount or Standard Flanges

3564 Series



- Accepts 26-28 AWG in .050 inch round, flat, jacketed or discrete wire
- Provides complete EMI shielded system when mated to a metal faced female connector
- Contact design efficiently enables multiple insertion/withdrawals
- RoHS\* compliant

Date Modified: January 9, 2007

TS-0441-13 Sheet 1 of 3

### **Physical**

Insulation

Material: Glass Filled Polyester (PBT)

Flammability: UL 94V-0

Color: Gray

Contact

Material: Copper Alloy

**Plating** 

Underplating:  $100 \mu''$  [  $2.54 \mu m$  ] Nickel Wiping Area:  $30 \mu''$  [  $0.76 \mu m$  ] Gold

Shell

Material: Steel

Plating: Bright Nickel

Wire Accommodation: 26 and 28 AWG Solid or Stranded

Marking: 3M Logo, Part Number Identification, Position 1

### **Electrical**

**Current Rating:** 1 A

Insulation Resistance:  $> 1 \times 10^9 \Omega$  at 500 V<sub>DC</sub> Withstanding Voltage: 1000 Vrms at Sea Level

### **Environmental**

**Temperature Rating:** -55°C to +105°C

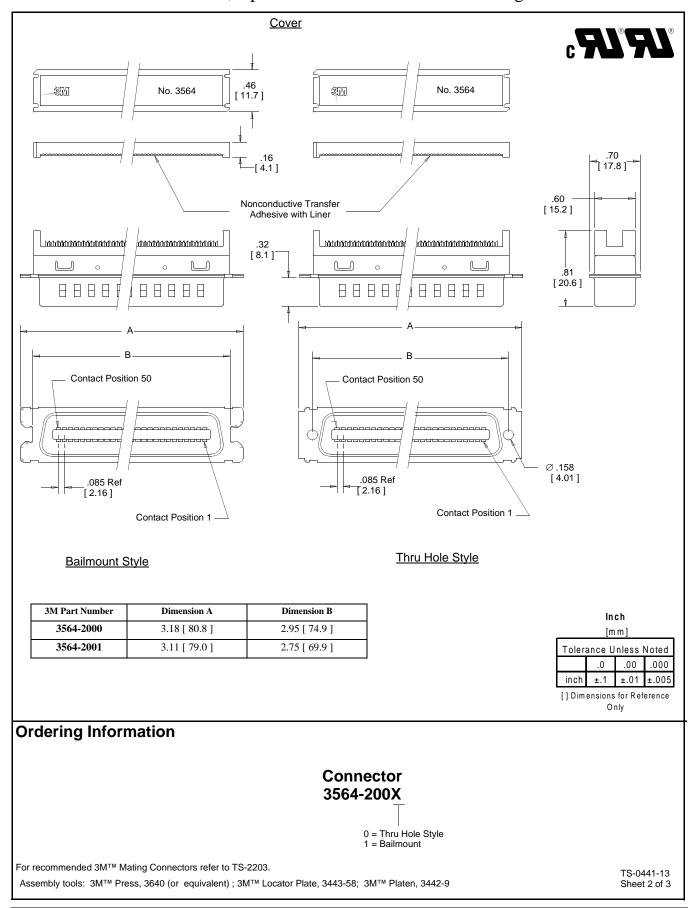
"RoHS compliant" means that the product or part does not contain any of the following substances in excess of the following maximum concentration values in any homogeneous material, unless the substance is in an application that is exempt under RoHS: (a) 0.1% (by weight) for lead, mercury, hexavalent chromium, polybrominated biphenyls or polybrominated diphenyl ethers; or (b) 0.01% (by weight) for cadmium. Unless otherwise stated by 3M in writing, this information represents 3M's knowledge and belief based upon information provided by third party suppliers to 3M.

UL File No.: E68080

## 3M™ D Ribbon Wiremount Plug

Metal Face 50 Position Shell, Optional Bailmount or Standard Flanges

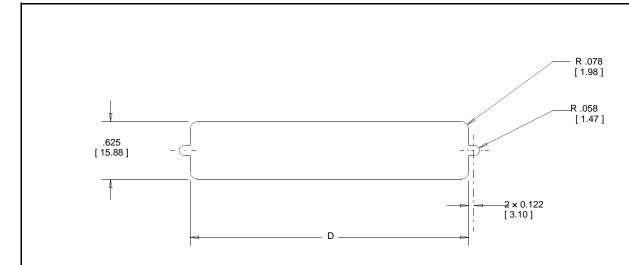
3564 Series



# 3M™ D Ribbon Wiremount Plug

Metal Face 50 Position Shell, Optional Bailmount or Standard Flanges

3564 Series



Note

For rear mounting of connector with IEEE-488 Type 3M Jack Socket 3341-3, use .098" [ 2.49 mm ] R.

Mounting Method	Dimension D
Rear	2.705 [ 68.71 ]

TS-0441-13 Sheet 3 of 3

#### **Important Notice**

All statements, technical information, and recommendations related to 3M's products are based on information believed to be reliable, but the accuracy or completeness is not guaranteed. Before using this product, you must evaluate it and determine if it is suitable for your intended application. You assume all risks and liability associated with such use. Any statements related to the product which are not contained in 3M's current publications, or any contrary statements contained on your purchase order shall have no force or effect unless expressly agreed upon, in writing, by an authorized officer of 3M.

### **3M**

**3M Electronics** 

6801 River Place Blvd. Austin, TX 78726-9000 800/225-5373 www.3M.com/electronics

#### Warranty; Limited Remedy; Limited Liability.

This product will be free from defects in material and manufacture for a period of one (1) year from the time of purchase. 3M MAKES NO OTHER WARRANTIES INCLUDING, BUT NOT LIMITED TO, ANY IMPLIED WARRANTY OF MERCHANTABILITY OR FITNESS FOR A PARTICULAR PURPOSE. If this product is defective within the warranty period stated above, your exclusive remedy shall be, at 3M's option, to replace or repair the 3M product or refund the purchase price of the 3M product. Except where prohibited by law, 3M will not be liable for any indirect, special, incidental or consequential loss or damage arising from this 3M product, regardless of the legal theory asserted.



Minimum 10% Post-Consumer Fiber Printed in USA.

© 3M 2007