한국어

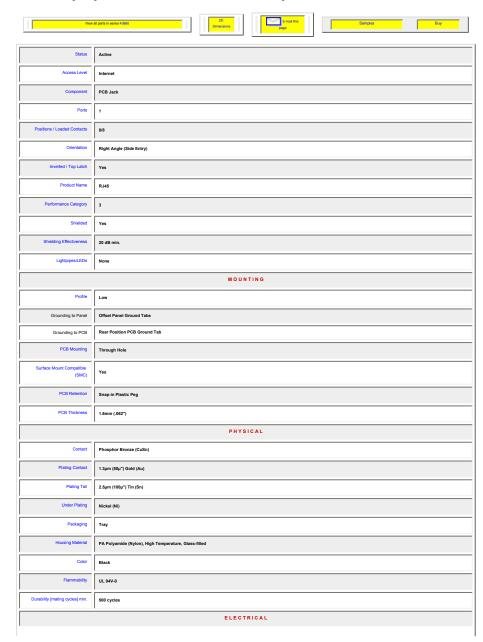
Datasheet Modular Plugs and Jacks Overview

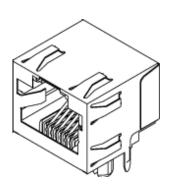


Modular Plugs and [Home > Products > Jacks > Datasheet]

43860-0013

Modular Jack, Right Angle, Low Profile, Inverted, Shielded, Offset Panel Grounding Tabs, 8/8







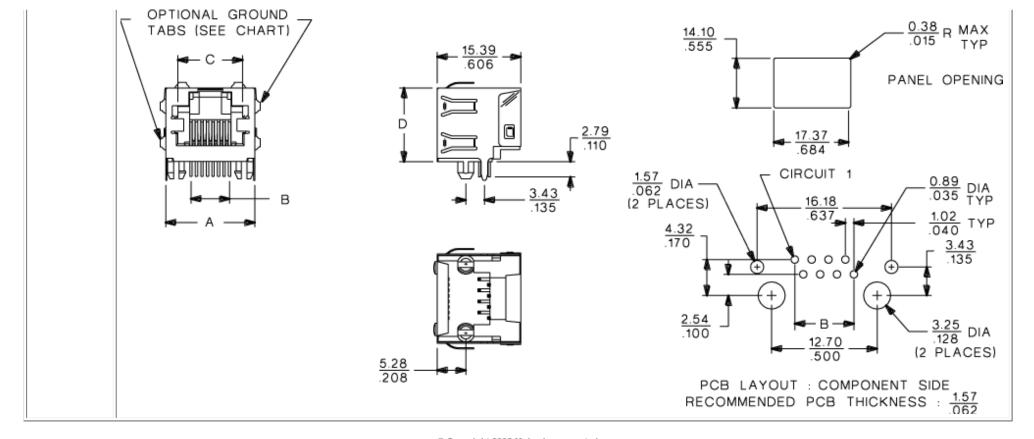
Features and Benefits

- 100% electrically tested for hi-pot and continuity
 Inverted plug latch on top for easy insertion and extraction
 Mating contacts on bottom of inverted jack provide shorter leads to reduce electrical
- Connector designed for through hole PCB mounting and pin-through-paste soldering
 Tabs on shield provide enhanced grounding to panel

Current-max [amps]	1.5A
Voltage-max [volts]	125V
Withstanding Voltage	1000YAC
Contact Resistance [ohms]	10 milliohms max.
Insulation Resistance [ohms]	500 Megohms min.
REFERENCE	
UL File Number	E107635
CSA File Number	LR19900
Mates With	FCC 68 Pluge
Temperature Range	-46°C to +70°C
MX01 Catalog Page	0-97
990 Catalog Page	0-90
Product Specification	PS-43860-001
Overview	Right Angle Modular Jacks[-8603]
Circuits / Positions	8
Loaded Contacts	8
Universal Service Order Code	RJ45
Pitch / Center Spacing	1.02mm (.040")
Rows (No Display)	1
Molex Series	43860
Last Changed Date	2005-05
Product Management	Hirsch, Marty
Lab Office	иср
Customer Approved	Matsushita Electric Industrial, Siemens

2D D R A W I N G - For reference only. See technical Drawing (PDF) for design-in purposes.

| DIMENSIONS | 13.53mm (.833") | 13.53mm (.833") | 16.38mm (.645") | 16.38mm (.633") | 16.38mm (.653") | 16.38mm (.645") | 16.38mm (.655") | 16.38mm (.655")



© Copyright 2005 Molex Incorporated