

Electrical UL/CSA Electrical IEC Electronics Consumer/Aftermarket OEM Transportation Terminal Blocks Systems/Services/Software

#### Cooper Bussmann

Homepage About Cooper Bussmann Contact Us Privacy Legal Cooper Bussmann® Brand Site Map



KTK-R-1 Fast Acting, Class CC Fuse

Product Information			
Product Type:	Fuse		
Product Family:	Electrical Power		
Upgrade Product:	LP-CC-1		
Brand:	Cooper Bussmann		
Sub-brand:	Limitron		
Class:	CC		

Recommended Products			
Rec. Fuse Block:	BC603 Series		
Rec. Panel-mount Fuse Holder:	<u>HPF</u>		
Rec. Modular Fuse Holder:	CHCC Series		
Rec. Disconnect Switch:	CFD30CC Series		
Rec. Cover:	SAMI-7 Series		

# Physical Properties Dimensions: $1.5in.(L) \times 0.41in.(W) \times 0in.$ (H)

Certifications
UL Listed
CSA Certified

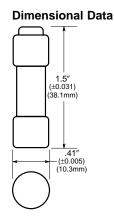
<b>Electrical Properties</b>		
Maximum AC Voltage:	600	
Amperage Rating:	1	
AC Interrupting Ratings:	• 200000 at 600V	
Fuse Class:	Class CC	

## LIMITRON® KTK-R

## **Fast-Acting Fuses**

### 13/32" x 1-1/2", Class CC - 600 Volt, 1/10 - 30 Amps





Catalog Symbol: KTK-R

Fast-Acting Branch Circuit Fuse:

1/10 TO 30A Voltage Rating:

600Vac (or less): 0-30A

Interrupting Rating:

ac: 200,000A RMS Sym.

UL Llisted, STD. 248-4, Class CC, (Guide #JDDZ, File #E4273)

CSA Certified, C22.2 NO. 248.4, (File #53787—Class #1422-02)

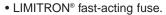
#### **Electrical Ratings (Catalog Symbol and Amperes)**

600Vac - UL Listed & C.S.A.				
KTK-R-1/10	KTK-R-6/10	KTK-R-3-1/2	KTK-R-10	
KTK-R-1/8	KTK-R-3/4	KTK-R-4	KTK-R-12	
KTK-R-2/10	KTK-R-1	KTK-R-5	KTK-R-15	
KTK-R-1/4	KTK-R-1-1/2	KTK-R-6	KTK-R-20	
KTK-R-3/10	KTK-R-2	KTK-R-7	KTK-R-25	
KTK-R-4/10	KTK-R-2-1/2	KTK-R-8	KTK-R-30	
KTK-R-1/2	KTK-R-3	KTK-R-9	_	

#### **Carton Quantity and Weight**

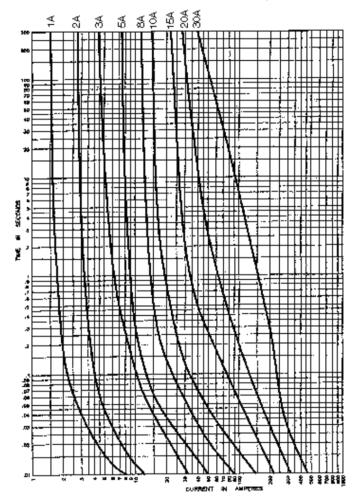
Ampere	Carton	Weight*		
Ratings	Qty.	Lbs.	Kg.	
1/10–30	10	.180	.082	

<sup>\*</sup>Weight per carton.



- Melamine tube. Nickel-plated brass endcaps.
- U.L. Listed for branch circuit protection.
- Rejection type; for both standard holders or those which reject other type fuses.

#### Time-Current Characteristic Curves-Average Melt





## Recommended fuseblocks/fuseholders for Class CC 600V fuses

#### See Data Sheets listed below

- Open fuseblocks 1105
- Finger-safe fuseholders 1109, 1102, 1103, 1151
- Panel-mount fuseholders 2114, 2113
- In-line fuseholders 2126

C€

