3M United States

3M Worldwide : United States : Electronics Manufacturing

- Solutions for Electronic Specialty Markets (ESM)
 - Product Catalog for Electronic Specialty Markets
 - 3M™ Electronic
 Specialty Markets New
 Product Releases
 - 3M™ Abrasives
 - 3M™ Adhesives,
 Cleaners & Compounds
 - 3M™ Breadboards & Test Clips
 - 3M™ Cable & Assemblies
 - 3M™ Copper Interconnects
 - 3M™ Fiber Optics
 - 3M™ Fire Protection
 - 3M™ Heat Shrink
 - 3M™ Identification Systems
 - 3M™ Occupational Health & Safety Products
 - 3M[™] Protective Bumpers
 - 3M™ Reclosable Fasteners
 - 3M™ Splicing, Terminating & Ducting
 - 3M™ Static Control
 - 3M™ Tapes
 - 3M™ Terminals, Kits &
 - 3M™ Vacuums & Accessories
 - 3M™ Warehousing & Packaging Supplies
 - 3M™ Wire Connectors

Product Catalog for Electronic Specialty Markets > 3M™ Copper Interconnects > Wiremount Sockets > Wiremount Sockets, .100 in x .100 in > 26 Position, .100" x .100" Wiremount Socket >

Printer-friendly format 3M[™] .100 in. Wiremount Socket, .100" x .100", 26 Contacts, 3399-6626



.100" x .100" for .050" Pitch Cable, Open end cover (for daisy chaining or bussing), Military and Centerbump Polarization, Plastic Strain Relief, Available options are 3448 Strain Relief, 3435-0 Keying Plug and 3490 Pull Tab, all ordered separately.

[click to enlarge]

GTIN(UPC/EAN): 0 00 54007 33648 8

3M Id: 80-6101-2102-4

Additional Information

Learn More . . .

Packaging Data

3M[™] .100 in. WM Skt.,.100"x .100"for .050"pitch cable, TS0718 - Data Sheet (PDF 1.0 MB)

3399-6626, 3D IGES, rev. 01 - 3D Models (ZIP 142.4 K)

3399-6626, 3D Parasolid, rev. 01 - 3D Models (ZIP 126.1 K)

3399-6626, 3D Step, rev. 01 - 3D Models (ZIP 106.2 K)

Please Note:

Adobe® Acrobat® Reader is required to view PDF documents.



Characteristics

Yes
26 & 28 AWG Solid or Stranded
MetalClip Separate OpenEnds SingleRecess
Copper Alloy
None
100 μ" [2.54 μm] Nickel
30 μ" [0.76 μm] Gold
1 Ampere
Contract Only
Yes

Insulation Color	Gray
Insulation Flammability Rating	UL 94V-0
Insulation Material	Glass Filled Polyester (PBT)
Insulation Resistance	>1 X 10^9 Ohms @ 500 Vdc
Interface Grid	.100" x .100"
Interface Style	Rectangular Socket
Markings	3M Logo, Part Identification Number and Orientation Triangle
Non-Operating Temperature	-55 to 105 Degree Celsius
Number of Contact Rows	2
Number of Contacts	26
Pitch	0.100 Inch
Polarization	Dual Slots & Centerbump
Primary Trademark Name	3M
Separable	Yes
Strain Relief Type	Plastic
Termination Method	Insulation Displacement
Termination Style	Multiple Wires
Withstanding Voltage	1000 Vrms at Sea Level

©3M 1995-2006 Legal Information Privacy Policy Contact Us About 3M Search 3M 3M Worldwide

3M[™] Wiremount Socket

.100" × .100" for .050" Pitch Cable (Optional Plastic or Metal Strain Relief)

3000 Series



- Industry standard IDC socket
- Positive locking metal "J" clips provide high cover retention
- Mates with 3M headers, plugs and pin strips for quick connect/disconnect capability
- · Open or closed end covers available
- Accepts flat cable or discrete wire
- Transfer adhesive on covers provides precision alignment between connector and cables resulting in high yield terminations
- Availability of pull tab to facilitate proper unplugging
- Availability of 2 types of strain relief (standard and low profile) to isolate the IDC interface
- Set the standard for MIL spec and IEC standardization
- Availability of Military and Center Bump polarization
- See Regulatory Information Appendix for chemical compliance information

Date Modified: January 10, 2008

TS-0718-B Sheet 1 of 3

Physical

Insulation:

Material: Glass Filled Polyester (PBT)

Flammability: UL 94V-0

Color: Gray

Contact:

Material: Copper Alloy J Clip Material: Stainless Steel

Plating:

Underplating and U-Slot: 100 µ" [2.54 µm] Nickel

Wiping Area: 30 µ" [0.76 µm] Gold

Wire Accommodation: 26 and 28 AWG Solid and Stranded

Marking: 3M Logo, Part Identification Number and Orientation Triangle

Electrical

Current Rating: 1A

Insulation Resistance: $> 1 \times 10^{9} \Omega$ at $500 \, V_{DC}$ **Withstanding Voltage:** $1000 \, V_{RMS}$ at Sea Level

Environmental

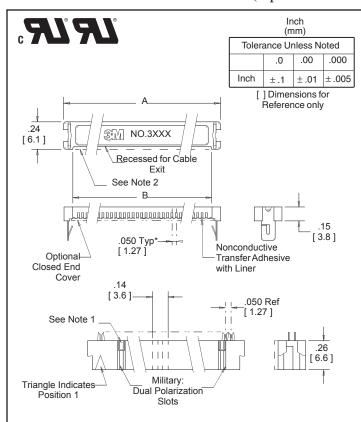
Temperature Rating: -55°C to +105°C

UL File No.: E68080

3M

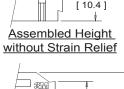
Electronic Solutions Division Interconnect Solutions http://www.3M.com/interconnects/ 3M is a trademark of 3M Company. For technical, sales or ordering information call 800-225-5373 .100" × .100" for .050" Pitch Cable (Optional Plastic or Metal Strain Relief)

3000 Series



Contact Quantity	Dimensions		
	Socket Series	Α	В
10	3473	0.68 [17.3]	0.54 [13.7]
14	3385	0.88 [22.4]	0.74 [18.8]
16	3452	0.98 [24.9]	0.84 [21.3]
20	3421	1.18 [30.0]	1.04 [26.4]
24	3626	1.38 [35.1]	1.24 [31.5]
26	3399	1.48 [37.6]	1.34 [34.0]
30	3419	1.68 [42.7]	1.54 [39.1]
34	3414	1.88 [47.8]	1.74 [44.2]
36	9436	1.98 [50.3]	1.84 [46.7]
40	3417	2.18 [55.4]	2.04 [51.8]
44	9444	2.38 [60.5]	2.24 [56.9]
50	3425	2.68 [68.1]	2.54 [64.5]
60	3334	3.18 [80.8]	3.04 [77.2]





54 Ref



.565[']Ref


.64 Ref

Position 1	06 [1.5] Centerbump ((Optional) .14
_ /	[0.89]	[3.6]
.24	.100 Typ	.100

Notes:

- 1. This polarizing groove is non-existent on 3385 and 3473 Series.
- 2. The optional high cable-profile cover for cable thicker than .040 [1.02] (does not have cable exit recess).
- 3. The low profile strain relief can be used with the 4600 Series Plug and .1 x .1 Headers with ejector latches. The latches will only function as an ejector.

Sockets XXXX-XX00 RIA (E1 & C1 Apply) Socket Series: See Table for 3M Part Number Cover: 6 = Open End (For Daisy Chaining or Bussing) 7 = Closed End (For End Cable Termination) 8 = Open End for Higher Profile Cables (60 Pos Only) 9 = Closed End for Higher Profile Cables (60 Pos Only)



3M

Electronic Solutions Division Interconnect Solutions http://www.3M.com/interconnects/

3M is a trademark of 3M Company. For technical, sales or ordering information call 800-225-5373

