
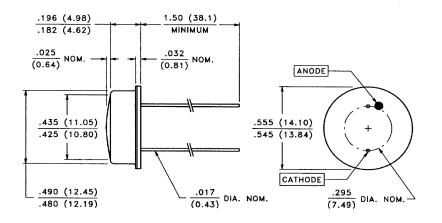
VTB Process Photodiodes

VTB6061H



PACKAGE DIMENSIONS inch (mm)



PRODUCT DESCRIPTION

Large area planar silicon photodiode in a "flat" window, dual lead TO-8 package. Cathode is common to the case. These diodes have very high shunt resistance and have good blue response.

CASE 15 TO-8 HERMETIC CHIP ACTIVE AREA: .058 in² (37.7 mm²)

ABSOLUTE MAXIMUM RATINGS

Storage Temperature:	-40°C to 110°C
Operating Temperature:	-40°C to 110°C

ELECTRO-OPTICAL CHARACTERISTICS @ 25°C (See also VTB curves, pages 21-22)

SYMBOL	CHARACTERISTIC TEST CONDITIONS	VTB6061H			UNITS	
		TEST CONDITIONS	Min.	Тур.	Max.	UNITS
I _{SC}	Short Circuit Current	H = 100 fc, 2850 K	260	350		μA
TC I _{SC}	I _{SC} Temperature Coefficient	2850 K		.12	.23	%/°C
V _{OC}	Open Circuit Voltage	H = 100 fc, 2850 K		490		mV
TC V _{OC}	V _{OC} Temperature Coefficient	2850 K		-2.0		mV/°C
۱ _D	Dark Current	H = 0, VR = 2.0 V			2.0	pА
R _{SH}	Shunt Resistance	H = 0, V = 10 mV		.10		GΩ
TC R _{SH}	R _{SH} Temperature Coefficient	H = 0, V = 10 mV		-8.0		%/°C
Cj	Junction Capacitance	H = 0, V = 0		8.0		nF
S _R	Sensitivity	365 nm		0.1		A/W
λ_{range}	Spectral Application Range		320		1100	nm
λ _p	Spectral Response - Peak			920		nm
V _{BR}	Breakdown Voltage		2	40		V
θ _{1/2}	Angular Resp 50% Resp. Pt.			±55		Degrees
NEP	Noise Equivalent Power		5.7 x 10 ⁻¹⁴ (Typ.)			W∕√Hz
D*	Specific Detectivity		1.1 х 10 ¹³ (Тур.)			cm√Hz/W

RoHS Compliant





PerkinElmer Optoelectronics,

VTB Process Photodiodes

VTB PROCESS BLUE ENHANCED, ULTRA HIGH DARK RESISTANCE

FEATURES

- Enhanced UV to IR spectral range
- Integral IR rejection filters available
- Response @ 220 nm, 0.06 A/W, typical with UV window
- Response @ 365 nm, 0.14 A/W typical
- High open circuit voltage @ low light levels
- 1 to 2% linearity over 7 to 9 decades
- Very low dark current & high shunt resistance

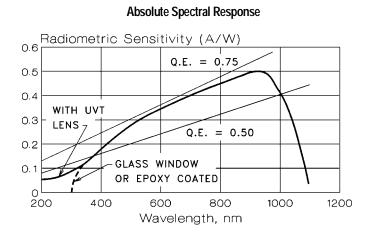
PRODUCT DESCRIPTION

This series of P on N silicon planar photodiodes have been designed to maximize their response through the visible part of the spectrum. Those units with UV transmitting windows also exhibit excellent response in the UV region and are characterized at 220 nm.

"B" series devices have a built-in infrared rejection filter for those applications where a detector is needed that approximates the human eye. Typical transmission of wavelengths greater than 750 nm is less than 3% when measured with an incandescent source operating at 2850 K.

Diodes made with the VTB process are primarily intended for use in the photovoltaic mode but may be used with a small reverse bias. All photodiodes in this series exhibit very high shunt resistance. This characteristic leads to very low offsets when the diodes are used in high gain transimpedance op-amp circuits.

TYPICAL CHARACTERISTIC CURVES @ 25°C (UNLESS OTHERWISE NOTED)



Absolute Spectral Response "B" Series (Filtered)

