
C&K 8.1mm Series Illuminated Momentary/Latching Pushbuttons



Features/Benefits

- Momentary or latching
- Requires limited front panel spacing
- LED or filament lamp illumination
- Long operating life—up to 1,000,000 cycles

Typical Applications

- Test instrumentation
- Display panels
- Processing equipment

How To Order

To order, select switch/housing, lens/color and illumination part numbers. Accessories, filament lamps and LEDs available separately, see catalog section L. Signal lamps available, consult Customer Service Center.

Specifications

CONTACT RATING: 0.01 - 250 mA @ 0.02 - 42 V AC/DC.

CONTACT RESISTANCE: ≦100 milliohms. CONTACT SYSTEM: 2 plate springs. CONTACT ARRANGEMENT: SPST NO.

BOUNCE: <10 ms.

ILLUMINATION: Bi-pin filament lamp T1 or LED.

FIXING: With threaded ring.

OPERATING LIFE: Momentary: 1,000,000 cycles.

Latching: 100,000 cycles.

OPERATING FORCE: ≤2.6 N.

OPERATING TEMPERATURE: Without lamp: - 25° C to+ 70° C;

 -13° F to+ 158° F. With lamp: -25° C to + 55° C;

 -13° F to $+131^{\circ}$ F.

FULL TRAVEL: 2.7 mm.

SWITCHING TRAVEL: 1.0 \pm 0.2 mm (NO). LATCHING POSITION: 1.8 \pm 0.2 mm (NO).

DEGREE OF PROTECTION: IP40; > 1mm \emptyset , voltage protection

against contact with wires.

Materials

SWITCH HOUSING: PA 6, black. BASE: Thermosetting plastic.

LENS: PC.

CONTACT MATERIAL: Au.

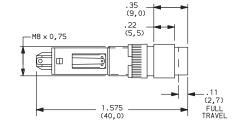
TERMINALS: Solder terminals, tin-plated.

FLAMMABILITY OF PLASTIC MATERIALS: UL 94 HB.

8.1 mm Mounting Hole Diameter




1.15116.0010000 5.05510.4701002 1.90180.4710000

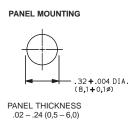




ROUND LENS



SPST N.O.



| SWITCH & HOUSING | | | TRANSPARENT LENS | | | ILLUMINATION | |
|------------------|----------------------|-----------|--|-------------------------------------|--------|---|---------------------|
| PART NUMBER | FUNCTION | SCHEMATIC | PART NUMBER | COLOR | LENS | PART NUMBER | FILAMENT LAMP |
| 1.15116.0010000 | SPST NO Momentary | 0 | 5.05510.4701002 5.05510.4701303 5.05510.4701402 5.05510.4701502 | Colorless Red Yellow Green | Round | 1.90180.4710000 1.90180.4720000 1.90180.4730000 | 6 V |
| 1.15116.0110000 | SPST NO Latching | ° | | | | | 12 V 24 V |
| 1.15116.0210000 | SPST NO Momentary | 0 | 5.05510.4711002 5.05510.4711303 5.05510.4711402 5.05510.4711502 | Colorless Red Yellow Green | Square | 1.90180.4710000 1.90180.4720000 1.90180.4730000 | 6 V 12 V 24 V |
| 1.15116.0310000 | SPST NO Latching | ° | | | | | |



Cannon