## Panasonic ideas for life

PRODUCTS

home customer support search

# INDUSTRIAL SOLUTIONS

#### LITHIUM - Coin Type

Coin type lithium batteries are high energy, high reliability batteries for a variety of applications. The full 3 volts in these high energy density batteries is about twice that of conventional dry batteries.

Panasonic coin type lithium batteries are available in two types: poly-carbonmonofluoride lithium batteries (BR series) for uses that require extended reliability and safety, and manganese dioxide lithium batteries (CR series) for uses that require high voltage and strong load pulse characteristics.

The CR Lithium primary coin cells contain Perchlorate over the limit specified by the state legislature of California and are therefore subject to requirements in the California Code of Regulations, title 22, division 4.5: Chapter 33 – Best Management Practices for Perchlorate Materials.



#### Features:

- High voltage of 3 volts twice that of conventional dry batteries
- Extremely small self-discharge for long service and shelf life
- A wide operational temperature range
- Compact and lightweight; extremely high energy density per unit weight
- Very safe (poly-carbonmonofluoride lithium)
- Extremely strong load pulse characteristics (manganese dioxide lithium)
- Operating temperature range:

BR Coin Cells:  $-30^{\circ}$ C ~  $+80^{\circ}$ C CR Coin Cells:  $-30^{\circ}$ C ~  $+60^{\circ}$ C

## **Applications:**

- Calculators
- Cameras
- Compact, low power consuming cordless applications
- Electronic translators
- Electronic watches (digital and analog)
- Memory back-up in all types of devices (with tab terminals)

Technical Data - Table 1 - (CF)n/LI: Poly-Carbon Monofluoride (BR)								
Model No.	Electrical Characteristics (20°C)		Standard Load	Dimensions			Tab Configurations	
	Nominal Voltage (V)	*Nominal Capacity (mAh)	Continuous Drain (mA)	Diameter (mm)	Height (mm)	Weight (g)		
<u>BR1220</u>	3	35	0.03	12.5	2.00	0.7		
<u>BR1225</u>	3	48	0.03	12.5	2.50	0.8		
<u>BR1632</u>	3	120	0.03	16.0	3.20	1.5		
<u>BR2032</u>	3	190	0.03	20.0	3.20	2.5		
<u>BR2325</u>	3	165	0.03	23.0	2.50	3.2		
<u>BR2330</u>	3	255	0.03	23.0	3.00	3.2		
<u>BR3032</u>	3	500	0.03	30.0	3.20	5.5		
* Nominal ca	pacity shov	vn is based o	on standard drain and	cut off volta	ge down to	2.0V at 20	°C.	
Technic	al Data	- Table (	2 - Mn0₂/LI:Ma	nganes	e Dioxi	de (CR)		
				Inganes				
Electrical Characteristics Model (20°C)		Standard Load	Dimensions			Tab Configurations		
No.	Nominal Voltage (V)	*Nominal Capacity (mAh)	Continuous Drain (mA)	Diameter (mm)	Height (mm)	Weight (g)		rao configurations
<u>CR1025</u>	3	30	0.10	10.0	2.50	0.7		
<u>CR1216</u>	3	25	0.10	12.5	1.60	0.7		

<u>CR1220</u>	3	35	0.10	12.5	2.00	1.2	
<u>CR1612</u>	3	40	0.10	16.0	1.20	0.8	
<u>CR1616</u>	3	55	0.10	16.0	1.60	1.2	
<u>CR1620</u>	3	75	0.10	16.0	2.00	1.3	
<u>CR1632</u>	3	140	0.10	16.0	3.20	1.8	
<u>CR2016</u>	3	90	0.10	20.0	1.60	1.6	
<u>CR2025</u>	3	165	0.20	20.0	2.50	2.3	
<u>CR2032</u>	3	225	0.20	20.0	3.20	2.9	
<u>CR2330</u>	3	265	0.20	23.0	3.00	3.8	
<u>CR2354</u>	3	560	0.20	23.0	5.40	5.8	
<u>CR2412</u>	3	100	0.20	24.5	1.20	2.0	
<u>CR2450</u>	3	620	0.20	24.5	5.00	6.3	
<u>CR2477</u>	3	1000	0.20	24.5	7.70	10.5	
<u>CR3032</u>	3	500	0.20	30.0	3.20	6.8	

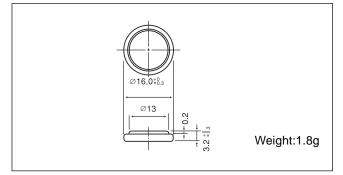
\* Nominal capacity shown is based on standard drain and cut off voltage down to 2.0V at 20°C. Note: Cells are available in assorted tab configurations. Consult your local regional office for additional information.

Technical Data - Table 3 - Coin Cell Tab Configurations (BR Series)						
Model No.	Tab Description Drawing					
BR1225/1HC	2 pin, horizontal mount, through hole, (with insulation wrap)					
BR1225/1VC	2 pin, vertical mount, through hole, (with insulation wrap)					
BR1632/1HF	2 pin, horizontal mount, through hole, (with insulation wrap)					
BR2032/1GU	3 pin, horizontal mount, through hole, (without insulation wrap)					
BR2032/1HE	2 pin, horizontal mount, through hole, (without insulation wrap)					
<u>BR2032/1VB</u>	2 pin, vertical mount, through hole, (without insulation wrap)					
<u>BR2032/1F2</u>	2 pin, flat mount, (with insulation wrap)					
BR2325/1HC	2 pin, horizontal mount, through hole, (with insulation wrap)					
BR2325/1HB	2 pin, horizontal mount, through hole, (without insulation wrap)					
BR2325/1VC	2 pin, vertical mount, through hole, (without insulation wrap)					
BR2325/1HG	2 pin, horizontal mount, through hole, (without insulation wrap)					
BR2325/1VG	2 pin, vertical mount, through hole, (without insulation wrap)					
BR2330/1HE	2 pin, horizontal mount, through hole, (without insulation wrap)					
BR2330/1VC	2 pin, vertical mount, through hole, (with insulation wrap)					
BR2330/1GVF	3 pin, vertical mount, through hole, (with insulation wrap)					

# Manganese Dioxide Lithium Coin Batteries: Individual Specifications

## CR1632

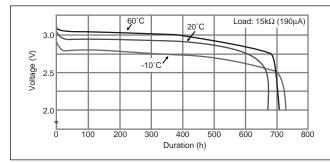
#### Dimensions(mm)



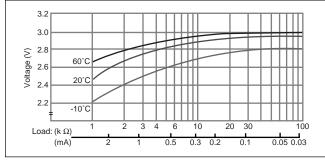
#### Specification

Nominal voltage (V)	3
Nominal capacity (mAh)	140
Continuous standard load (mA)	0.1
Operating temperature (C)	-30 ~ +60

#### Temperature Characteristics

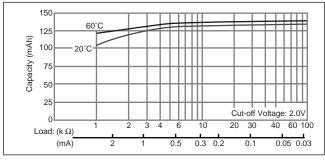


#### ■ Operating voltage vs. load resistance (voltage at 50% discharge depth)



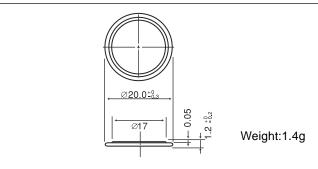
#### Capacity vs. load resistance

**250NC** 



## **CR2012**

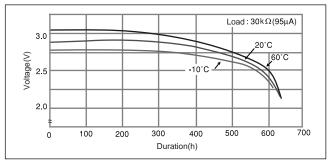
#### Dimensions(mm)

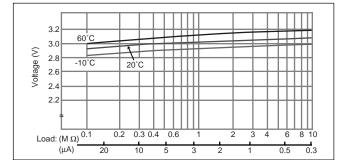


#### Specification

Nominal voltage (V)	3
Nominal capacity (mAh)	55
Continuous standard load (mA)	0.1
Operating temperature (C)	-30 ~ +60

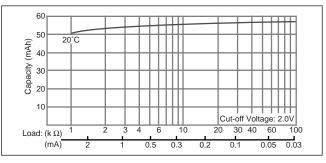
#### Temperature Characteristics





Operating voltage vs. load resistance (voltage at 50% discharge depth)

#### Capacity vs. load resistance



## LITHIUM HANDBOOK

## AUGUST 2005

This information is generally descriptive only and is not intended to make or imply any representation, guarantee or warranty with respect to any cells and batteries. Cell and battery designs/specifications

# **Coin Type Lithium Batteries**

# Manganese Dioxide Lithium Batteries (CR Series)

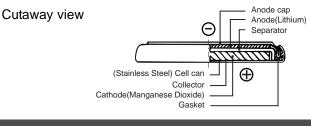




## Features

As with the BR series of coin-type lithium batteries, these batteries feature a high energy density, and they were developed and commercialized via Panasonic's extensive experience and battery technology. These batteries have proven to be especially useful in equipment requiring relatively high currents.

# Construction



# Applications

Calculators

Cameras

Compact, low power consuming cordless appliances

Electronic watches (digital and analog)

Memory backup

IC card



Note: Always confirm that the battery to be used is suitable for the intended application before purchase and/or use.

# **General Specifications**

Model No.	Electrical Characteristics (20°C)			Dimensions (mm)		Waight (g)	JIS	IEC
woder No.	Nominal Voltage (V)	*Nominal Capacity (mAh)	Continuous Drain (mA)	Diameter	Height	Weight (g)	515	
CR1025	3	30	0.1	10.0	2.5	0.7	CR1025	CR1025
CR1216	3	25	0.1	12.5	1.6	0.7	CR1216	CR1216
CR1220	3	35	0.1	12.5	2.0	1.2	CR1220	CR1220
CR1612	3	41	0.1	16.0	1.2	0.8	CR1620	-
CR1616	3	55	0.1	16.0	1.6	1.2	CR1616	CR1616
CR1620	3	75	0.1	16.0	2.0	1.3	-	CR1620
CR1632	3	140	0.1	16.0	3.2	1.8	-	-
CR2012	3	55	0.1	20.0	1.2	1.4	CR2012	CR2012
CR2016	3	90	0.1	20.0	1.6	1.6	CR2016	CR2016
CR2025	3	165	0.2	20.0	2.5	2.3	CR2025	CR2025
CR2032	3	225	0.2	20.0	3.2	2.9	CR2032	CR2032
CR2330	3	265	0.2	23.0	3.0	3.8	CR2330	CR2330
CR2354	3	560	0.2	23.0	5.4	5.8	CR2354	CR2354
CR2412	3	100	0.2	24.5	1.2	2.0	-	-
CR2450	3	620	0.2	24.5	5.0	6.3	CR2450	CR2450
CR2477	3	1000	0.2	24.5	7.7	10.5	-	-
CR3032	3	500	0.2	30.0	3.2	6.8	-	CR3032

\* Nominal capacity shown above is based on standard drain and cut off voltage down to 2.0V at 20°C

Panasonic

## LITHIUM HANDBOOK

## AUGUST 2005

This information is generally descriptive only and is not intended to make or imply any representation, guarantee or warranty with respect to any cells and batteries. Cell and battery designs/specifications are subject to Download mbdification with the subject to any cells and batteries. Cell and battery designs/specifications are subject to Download mbdification with the subject to any cells and batteries.

# **COIN CELL TAB CONFIGURATIONS**

Model	Tab	Configuration						
Number	With Insulation Wrap	Diagram No.						
BR TYPE								
BR1220	/1HF	/1HE	1					
BR1220	/1VC	/1VB	2					
BR1225	/1HC	/1HB	3					
BR1225	/1VC		4					
BR1632	/1HF		5					
BR2032	/1HM		6					
BR2032		/1HG	7					
BR2032	/1HS	/1HSE	8					
BR2032	/1GUF	/1GU	9					
BR2032	/1HF	/1HE	10					
BR2032		/1VB	11					
BR2032	/1GVF	/1GV	12					
BR2032	/1F4		13					
BR2032	/1F2		14					
BR2325	/1HC	/1HB	15					
BR2325	/1VC		16					
BR2325		/1HG	17					
BR2325	/2HC		18					
BR2325		/1VG	19					
BR2330	/1HF	/1HE	20					
BR2330	/1GUF	/1GU	21					
BR2330	/1VC	/1VB	22					
BR2330	/1GVF	/1GV	23					
BR2330	/1F3		24					
BR2330	/1F4C		25					
BR3032	/1VC		26					
BR3032	/1F2		27					

Model	Tab	Configuration					
Number	Der With Insulation Wrap Without Insulation Wrap		Diagram No.				
CR TYPE							
CR1220	/1HF /1HE		1				
CR1220	/1VC	/1VB	2				
CR1616		/1F2	28				
CR1632	/1HF		29				
CR2016	/1F2		6				
CR2025	/1F2		30				
CR2032		/1HU3	31				
CR2032	/1VS1		32				
CR2032		/1HG	8				
CR2032	/1HS	/1HSE	9				
CR2032	/1GUF	/1GU	10				
CR2032	/1HF	/1HE	11				
CR2032		/1VB	12				
CR2032	/1GVF	/1GV	13				
CR2032	/1F4		14				
CR2032	/1F2		15				
CR2330	/1HF	/1HE	20				
CR2330	/1GUF	/1GU	21				
CR2330	/1VC	/1VB	22				
CR2330	/1GVF	/1GV	23				
CR2330	/1F3		24				
CR2330	/1F4C		25				
CR2354	/1HF	/1HE	33				
CR2354	/1GUF	/1GU	34				
CR2354	/1VC	/1VB	35				
CR2477	/1VC	/1VB	36				
CR2477	/1HF	/1HE	37				
CR2450	/H1A		38				
CR2450	/G1A		39				
CR3032	/1VC		26				
CR3032	/1F2		27				

Note: Refer to page 60 for BR "A" (High Temp) Tab configurations. Please contact Panasonic for requests on custom Tab configurations. Minimum order requirements may apply.

asonic

### LITHIUM HANDBOOK

## **AUGUST 2005**

This information is generally descriptive only and is not intended to make or imply any representation, guarantee or warranty with respect to any cells and batteries. Cell and battery designs/specifications Download are is ubject to any cells and batteries. Cell and battery designs/specifications.