

# ME 45 UT BUS/5 GN

Order No.: 2853679



http://eshop.phoenixcontact.de/phoenix/treeViewClick.do?UID=2853679

Housing base, 5-position integrated cross connector for parallel through contacting

Commercial data		
GTIN (EAN)	4 017918 174392	
Note	Made-to-order	
sales group	F051	
Pack	10 pcs.	
Customs tariff	85369010	
Catalog page information	Page 605 (CC-2011)	

### Product notes

WEEE/RoHS-compliant since: 04/01/2005



# http://

www.download.phoenixcontact.com Please note that the data given here has been taken from the online catalog. For comprehensive information and data, please refer to the user documentation. The General Terms and Conditions of Use apply to Internet downloads.

### **Technical data**

### General

Housing type	Component housing
Housing material	Polyamide
Color	green

## Dimensions / positions

Length	99 mm
Width	45 mm
Number of positions	32
	8

## **Technical data**

Ambient temperature (operation)	-40 °C 105 °C
Connection in acc. with standard	CUL
Nominal voltage U <sub>N</sub>	300 V
Nominal current I <sub>N</sub>	8 A
Indicator1	CUL1
Inflammability class acc. to UL 94	V0
Power dissipation at 20°C in the horizontal mounting position	8.2 W 16.5 W

## **Certificates / Approvals**



Certification CUL, UL

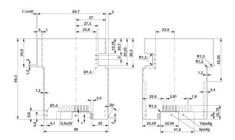
# Accessories

Item	Designation	Description
Assembly		
2907143	ME B-22,5 MKDSO GN	Filler plugs, for unoccupied terminal points
2907143	ME B-22,5 MKDSO GN	Filler plugs, for unoccupied terminal points
2907156	ME B-22,5 MSTBO GN	Filler plugs, for unoccupied terminal points
2907156	ME B-22,5 MSTBO GN	Filler plugs, for unoccupied terminal points
2854173	ME B-KA	Terminal cover, 1 strip covers up to 12 terminal points, for ME-BUS terminal opening, (male side)
2854173	ME B-KA	Terminal cover, 1 strip covers up to 12 terminal points, for ME-BUS terminal opening, (male side)
2935959	ME B-SA/NS 35	Terminal cover, 1 strip covers up to 12 terminal points, for ME-BUS male side, (female side)

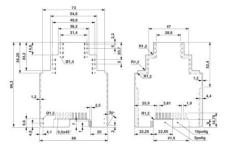
2935959	ME B-SA/NS 35	Terminal cover, 1 strip covers up to 12 terminal points, for ME-BUS male side, (female side)
2908760	ME DH27 NS 35	Spacers, for protection of the input or output contacts for DIN rail NS 35, width [B] 27 mm
2909895	ME DH36 NS 35	Spacers, for protection of the input or output contacts for DIN rail NS 35, width [B] 36 mm
2853899	ME-SAS	Shield connection clamp for printed circuit terminal block
Plug/Adapte	er	
1734634	CP-MSTB	Keying profile, is inserted into the slot on the plug or inverted header, red insulating material
1734401	CR-MSTB	Coding section, inserted into the recess in the header or the inverted plug, red insulating material
1893203	MCVR 1,5/ 5-ST-3,81 AU	Plug component, Nominal current: 8 A, Rated voltage (III/2): 160 V, Number of positions: 5, Pitch: 3.81 mm, Connection method: Screw connection, Color: green
1893216	MCVR 1,5/10-ST-3,81 AU	Plug component, Nominal current: 8 A, Rated voltage (III/2): 160 V, Number of positions: 10, Pitch: 3.81 mm, Connection method: Screw connection, Color: green
Additional p	products	
Item	Designation	Description
Assembly		
2909390	ME 45 OT-MKDSO GN	Housing upper part, for printed circuit terminal block connection
General		
2709192	ME 45 OT-1MSTBO GN	Upper part of housing, for COMBICON connection, single-level
2909345	ME 45 OT-MKDSO SET	Housing upper part, complete with PCB termination blocks for full equipping. 32-pos., housing width: 45 mm
2909743	ME 45 OT-MSTBO GN	Upper part of housing, double-level, for COMBICON connection, housing width: 45 mm
2909905	ME 45 OT-MSTBO SET	Housing upper part, complete with COMBICON headers and screw plugs for full equipping. 32-pos., housing width: 45 mm

## Diagrams/Drawings

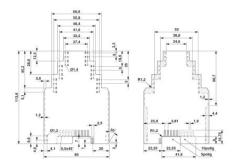
### Dimensioned drawing



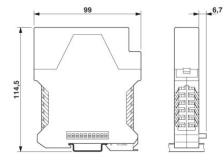
Dimensional drawing of the ME.../BUS5 and ME.../BUS10 printed circuit board if the single-level upper part is used



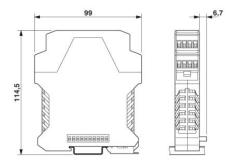
Dimensional drawing of the ME.../BUS5 and ME.../BUS10 printed circuit board if the double-level upper part is used



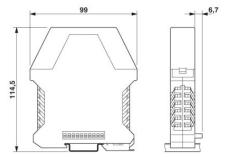
Dimensional drawing of the ME.../BUS5 and ME.../BUS10 printed circuit board if the triple-level upper part is used



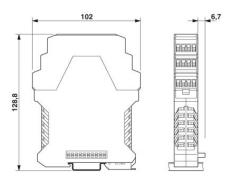
Dimensions of the electronics housing ME.../BUS5 and ME.../BUS10 with single-level upper part



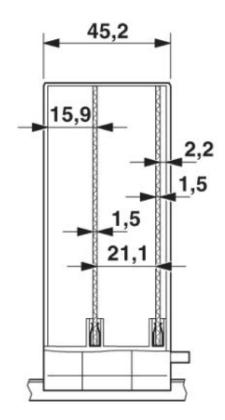
Dimensions of the electronics housing ME.../BUS 5 and ME.../BUS 10 with double-level upper part



Dimensions of the electronics housing ME.../BUS 5 and ME.../BUS 10 with triple-level upper part




Dimensions of the electronics housing ME.../BUS 5 and ME.../BUS 10 with triple-level upper part

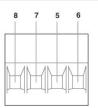


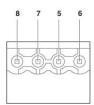
Internal housing dimensions, electronics housing ME 45 BUS...

# Schematic diagram



2 3 1 4





Pin assignment right

Pin assignment right

http://eshop.phoenixcontact.de/phoenix/treeViewClick.do?UID=2853679

## Address

PHOENIX CONTACT Inc., USA 586 Fulling Mill Road Middletown, PA 17057,USA Phone (800) 888-7388 Fax (717) 944-1625 http://www.phoenixcon.com



© 2011 Phoenix Contact Technical modifications reserved;