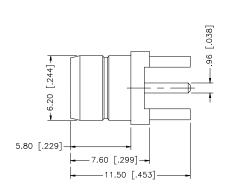
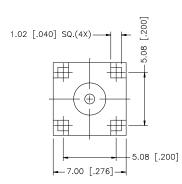
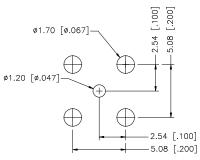
REV.	DATE	DESCRIPTION
NC	02/22/99	INITIAL RELEASE
Α	11/01/06	UPDATE DRAWING FORMAT







	UNLESS OTHE
	INCHES AND
	UNLE
	0.5
	8 - 30 -
1	UNLE TOLE
1	.020
1	.315 – 1.180 –
QTY	DO NO
	1 1 1 QTY

UNLESS OTHERWISE SPECIFIED DIMENSIONS ARE IN MILLIMETERS, DIMENSIONS IN [] ARE IN INCHES AND FOR CUSTOMER REFERANCE ONLY.							
UNLESS OTHERWISE SPECIFIED TOLERANCES FOR MILLIMETERS ARE:							
$0.5 - 8mm \pm 0.20mm$ $8 - 30mm \pm 0.40mm$							
30 - 120mm ± 0.50mm							
UNLESS OTHERWISE SPECIFIED TOLERANCES FOR INCHES ARE:							
$.020315 = \pm 0.007$							
$.315 - 1.180 = \pm 0.015$ "							
1.180 - 4.724 = ± 0.020"							

RE I Y.		APPROVALS	DATE	
	DRAWN	G.R.S.	11/01/06	
	CHECKE	D		PART
	ISSUED			
	SHEET	1 OF 1		
				PART

Ar	np	he	nol	Co	or	nex	
T DESCRIPTION							
	SMB	P.C.	MOUNT	JACK	_	75ohm	

SMB P.C. MOUNT JACK - 75 OF 1

PART NO. 142139

CAD FILE C:/142/142139.DWG DWG, NO. 142139.DWG REV. A SIZE A SCALE NA