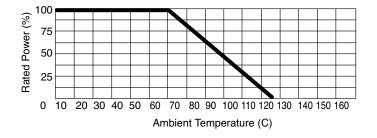


# **SIP Series**

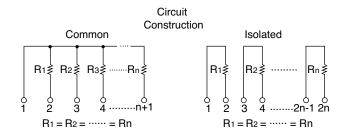
#### FEATURES

- Temperature Range: -55°C ~ +125°C
- Miniature, high density packaging
- · Combinations of different ohmic value are available
- · High reliability with RuO<sub>2</sub> paste
- · Recommended wash method is alcohol

### DERATING CURVE



Κ



#### PART NUMBERING SYSTEM

DIMENSIONS

Isol.

267

268

269

Series

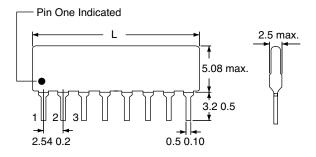
Comm.

264 265

266

2	6	4	-	1	0	0	
2 6 4 - Series				Value			

**Dimensions: mm** 



STANDARD	STOCKED	VALUES	(Ω)
	OTOORED	TALULU I	

Number

of Pins

6

8

10

4 ~ 14 pin configurations available special order.

L max.

(mm)

15.3

20.4

25.4

10	51	150	470	1.2K	3.3K	8.2K	22K	68K	220K	680K
22	56	180	510	1.5K	3.9K	10K	27K	82K	270K	820K
27	68	220	560	1.8K	4.7K	12K	33K	100K	330K	1M
33	82	270	680	2K	5.1K	15K	39K	120K	390K	
39	100	330	820	2.2K	5.6K	18K	47K	150K	470K	
47	120	390	1K	2.7K	6.8K	20K	56K	180K	560K	

## XICON PASSIVE COMPONENTS · (800) 628-0544



XC-600047 Specifications are subject to change without notice. No liability or warranty implied by this information. Environmental compliance based on producer documentation.



### CHARACTERISTICS

Resistor Network-Sip RNL Series								
Characteristics	Limits	Test Methods (JIS C 5201-1)						
Temperature Coefficient	$\pm 200$ PPM°C for 50Ω ~ 1MΩ $\pm 250$ PPM°C for< 50Ω or >1MΩ	-55°C ~ +125°C						
		Step	Temperature	Time				
		1	-55°C ± 3°C	30 mins				
Temperature	ΔR≤ ±(0.5% + 0.1Ω)	2	Room temp.	10~15 mins				
Cycling		3	+125°C ± 3°C	30 mins				
		4	Room temp.	10~15 mins				
		* Step 1-4 Continuous 5 Cycles						
Dielectric Withstanding Voltage	No evidence of flashover mechanical damage, arcing, or insulation break down.	Resistors shall be clamped in the trough of a 90° metallic V-block and shall be tested at AC potential respectively specified in the above list for 60 +10/-0 seconds						
Short-time Overload	± (0.5% + 0.1Ω)	Rated Voltage x 2.5 for 5 seconds.						
Resistance to Soldering Heat	± (0.5% + 0.1Ω)	350°C ± 10°C, for 3 seconds.						
Insulation Resistance	10,000MΩ Min.	100VDC for 1 minute						
Terminal Strength	± (0.5% + 0.1Ω)	Tensile: 1Kg, 30 seconds Bending: 500g, 2 times						
Thermal Shock	± (0.5% + 0.1Ω)	Load V, Room Temp, 30 minute Unload, -55°C, 15 minutes Over 2 hrs. in room temp. before measuring						
Solderability	Covering 95%	245°C ± 3°C, 2-3 seconds		onds				
Load Life in Humidity	± (3% + 0.1Ω)	40°C, 90-95% RH Rated Voltage for 1,000 hrs. (1.5 hour is "ON", 0.5 hour is "OFF")						
Load Life	± (3% + 0.1Ω)	70°C at Rated Voltage for 1,000 hrs. (1.5 hour is "ON", 0.5 hour is "OFF")						

XICON PASSIVE COMPONENTS · (800) 628-0544



XC-600047 Date Revised: 9/27/05 Specifications are subject to change without notice. No liability or warranty implied by this information. Environmental compliance based on producer documentation.