



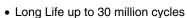
Precision Rotative Transducers, Conductive Plastic, Economic Series (ECO)

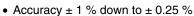




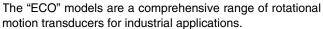
FEATURES

• Size 05 - 09 - 13 are available





- Bush or servo mounting types
- Rear mounted terminals
- Following MIL-R-39023 and NFC 93-255 requirements



All mechanical and electrical parameters can be adapted to meet your specifications.

SIZE	0	5	09			13		
MODEL	50 ES	50 CB	78 ES	78 CS	78 CB	156 ES	156 CS	156 CB

ELECTRICAL SPECIFICAT	rions							
Theoretical Electrical Angle (TEA)	Actual electrical angle (AEA) - 2°							
Independent Linearity (over TEA)		± 1 % dard)		B ≤ ± 0.5 % (special)		C ≤ ± 0.25 % (special)		
Actual Electrical Angle (AEA)	330°	' ± 5°	340° ± 5° 350° ± 5°					
Ohmic Values (R _T)			1 kΩ - 5 k	Ω - 10 k Ω - on request σ	ther values			
Ohmic Value Tolerances at 20 °C	± 10 %	± 20 %	± 10 %	± 20 %	± 10 %	± 20 %		
Output Smoothness		≤ 0.05 %						
Maximum Power Rating at 70 °C	0.2	2 W		0.3 W		0.5 W		
Wiper Current			Recommend	ed: a few μA - 1 mA ma	x. (continuous)		
Tap (Current or Voltage)	N	NA 1 (on request)						
Resistance Load on Wiper	Minimum 10 ³ x R _T							
End Voltage	≤ 0.2 %	≤ 0.5 %	≤ 0.2 %	≤ 0.5 %	≤ 0.2 %	≤ 0.5 %		
Insulation Resistance	\geq 1000 M Ω , 500 V $_{DC}$							
Dielectric Strength	≥ 500 V _{RMS} , 50 Hz							

MECHANICAL SPECIFICATIONS								
Mechanical Angle (MA)		360° continuous						
On Request: Stops	N	NA 340° ± 3° 350° ± 3				350° ± 3°		
Mounting Type	Servo	Bushing	Se	rvo	Bushing	Ser	VO	Bushing
Shaft Guiding	Ball bearings	Sleeve bearings	Ball bearings				eeve arings	
Shaft		Stainless steel						
Housing				Plastic r	moulding			
Termination		Turrets						
Wiper			Pred	cious metal m	nulti-finger co	ntact		
Starting Torque (N.cm)	≤ 0.2	≤ 0.2 ≤ 0.5 ≤ 0.2		≤ (0.5	≤ 0.2	<u>≤</u>	0.5
Torque on Stops (N.cm)		50						
Weight (g)	5 ± 2	8 ± 2	13 ± 2	17	± 2	29 ± 2	34	l ± 2
Moment of Inertia (g cm ²)	≤ (≤0.5 ≤1 ≤2						

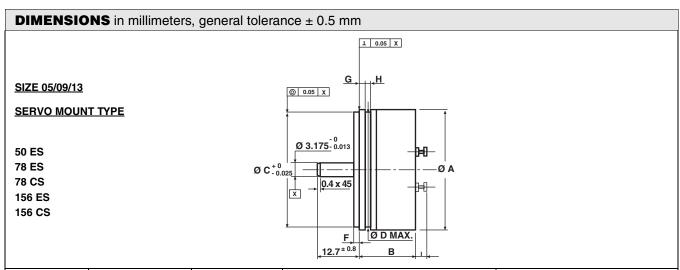
Document Number: 54007 Revision: 07-Sep-07

Vishay Sfernice

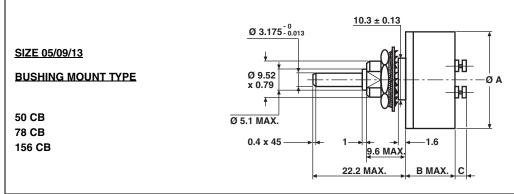
Precision Rotative Transducers, Conductive Plastic, Economic Series (ECO)



PERFORMANCE					
Life (10 ⁶ Cycles)	30 (on ES models)	20 (on CS and CB models)			
Temperature Range	- 55 °C to	o + 125 °C			
Climatic Category	55/1	25/04			
Speed Rotation (RPM)	600 (on ES models)	150 (on CS and CB models)			
Sine Vibration on 3 Axes	1.5 mm or 20 g from 10 Hz to 2000 Hz				
Mechanical Shocks on 3 Axes	50 g - 11 m	ns - half sine			



DIMENSIONS DESIGNATION		SIZE 05	SIZE 09		SIZE 13	
		50 ES	78 ES	78 CS	156 ES	156 CS
Ø A	Ø housing	12.7	2	2.2	33.3	
В	Length	13.0	1:	13.5		8.0
ØС	Ø pilot	9.525	19.05		30.16	
Ø D max.	Ø groove	11.45	19.64		30.9	
F	Flange thickness	1 ± 0.1	1.6 ± 0.1			
G	Shoulder	1.2 ± 0.1	1.6 ± 0.1		0.1	
Н	Dia. of groove	1.2 ± 0.2	1.5 min.		nin.	
I max.	Height of the turret	2.5	2.5			3.6

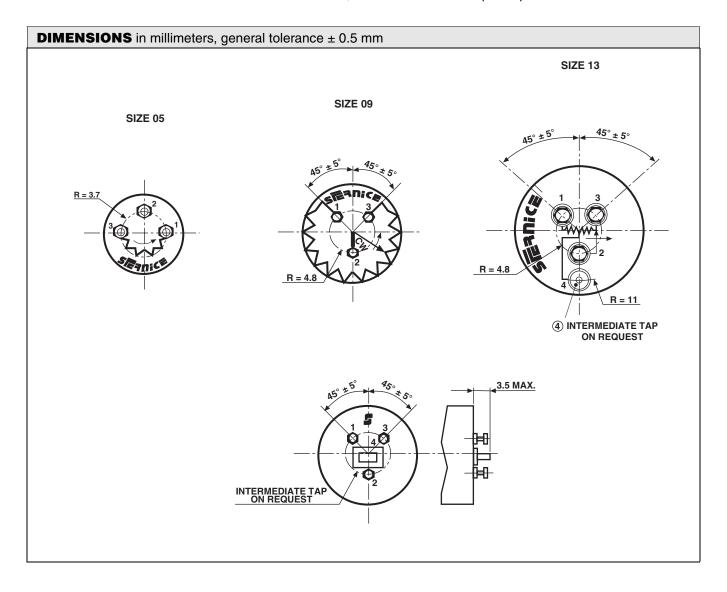


DIMENSIONS	DESIGNATION	SIZE 05	SIZE 09	SIZE 13
DIWLINGIONS	DESIGNATION	50 CB	78 CB	156 CB
ØA	Ø housing	12.7	22.2	33.3
B max.	Length	11	11.5	16
C max.	Height of the turret	2.5	2.5	3.6



Precision Rotative Transducers, Conductive Plastic, Economic Series (ECO)

Vishay Sfernice



ORDERING INFORMATION/DESCRIPTION									
ECO	78	E	s	Α	Т	103	e4		
SERIES	MODEL	TYPE	FIXATION	LINEARITY	TAP	OHMIC VALUE	LEAD		
		E = Ball bearings C = Sleeve bearings	S: Servo B: Bushing	Code A: ± 1 % B: ± 0.5 % C: ± 0.25 %	On request T: Voltage U: Current position to be specified	First 2 digits are significant numbers 3rd digit indicates number of zeros	Finish		

SAP PART NUMBERING GUIDELINES									
78CB	С	502							
MODEL	LINEARITY	OHMIC VALUE							
	78CB	78CB C							

Legal Disclaimer Notice



Vishay

Disclaimer

ALL PRODUCT, PRODUCT SPECIFICATIONS AND DATA ARE SUBJECT TO CHANGE WITHOUT NOTICE TO IMPROVE RELIABILITY, FUNCTION OR DESIGN OR OTHERWISE.

Vishay Intertechnology, Inc., its affiliates, agents, and employees, and all persons acting on its or their behalf (collectively, "Vishay"), disclaim any and all liability for any errors, inaccuracies or incompleteness contained in any datasheet or in any other disclosure relating to any product.

Vishay makes no warranty, representation or guarantee regarding the suitability of the products for any particular purpose or the continuing production of any product. To the maximum extent permitted by applicable law, Vishay disclaims (i) any and all liability arising out of the application or use of any product, (ii) any and all liability, including without limitation special, consequential or incidental damages, and (iii) any and all implied warranties, including warranties of fitness for particular purpose, non-infringement and merchantability.

Statements regarding the suitability of products for certain types of applications are based on Vishay's knowledge of typical requirements that are often placed on Vishay products in generic applications. Such statements are not binding statements about the suitability of products for a particular application. It is the customer's responsibility to validate that a particular product with the properties described in the product specification is suitable for use in a particular application. Parameters provided in datasheets and/or specifications may vary in different applications and performance may vary over time. All operating parameters, including typical parameters, must be validated for each customer application by the customer's technical experts. Product specifications do not expand or otherwise modify Vishay's terms and conditions of purchase, including but not limited to the warranty expressed therein.

Except as expressly indicated in writing, Vishay products are not designed for use in medical, life-saving, or life-sustaining applications or for any other application in which the failure of the Vishay product could result in personal injury or death. Customers using or selling Vishay products not expressly indicated for use in such applications do so at their own risk and agree to fully indemnify and hold Vishay and its distributors harmless from and against any and all claims, liabilities, expenses and damages arising or resulting in connection with such use or sale, including attorneys fees, even if such claim alleges that Vishay or its distributor was negligent regarding the design or manufacture of the part. Please contact authorized Vishay personnel to obtain written terms and conditions regarding products designed for such applications.

No license, express or implied, by estoppel or otherwise, to any intellectual property rights is granted by this document or by any conduct of Vishay. Product names and markings noted herein may be trademarks of their respective owners.

Document Number: 91000 www.vishay.com
Revision: 11-Mar-11 1