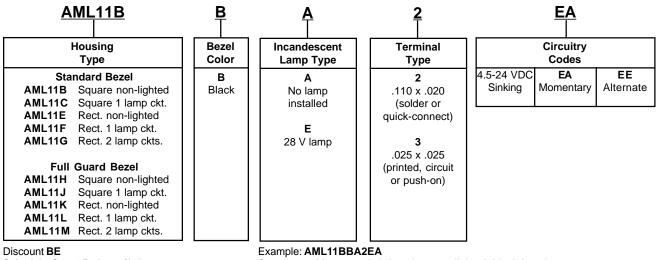
AML11 Solid state pushbutton switches

AML11 INCANDESCENT OR NON-LIGHTED DISPLAY ORDER GUIDE

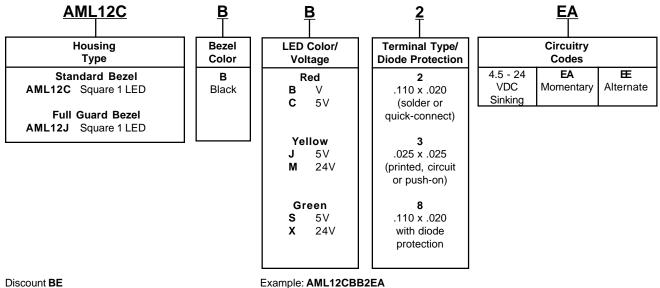


Schedule Qty.: **25** pieces/listing Unclass.

Example: **AML11BBA2EA** Square, pushbutton switch housing, non-lighted; black bezel; .110 x .020 termination; momentary action; current-sinking output for use with 5-volt supply.

AML12 Solid state pushbutton switches

AML12 LED DISPLAY ORDER GUIDE

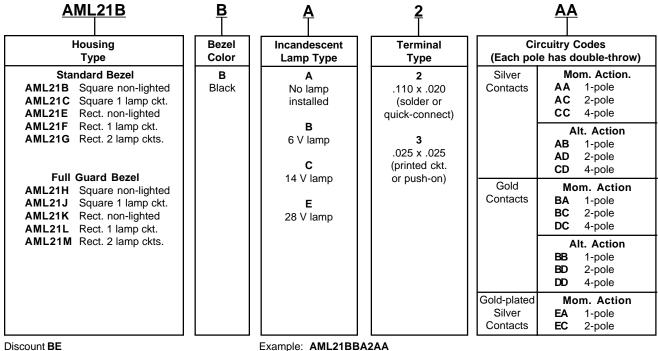


Discount **BE** Schedule Qty.: **25** pieces/listing Unclass.

Square, pushbutton switch housing; black bezel; red LED; .110 x .020 termination; current-sinking output for use with 5-volt supply; momentary action.

AML21 Electronic control pushbutton switches

AML21 INCANDESCENT OR NON-LIGHTED DISPLAY ORDER GUIDE



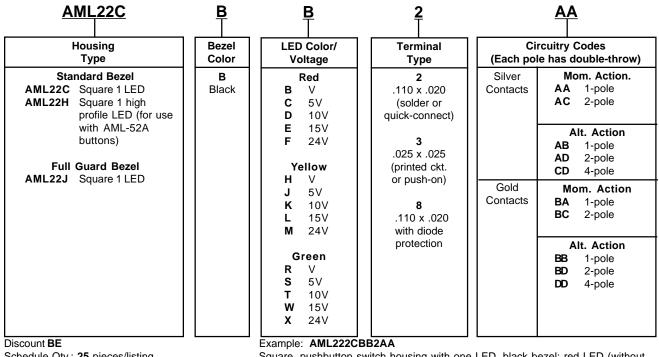
Schedule Qty.: 25 pieces/listing Unclass.

Example: AML21BBA2AA

Square, pushbutton switch housing, non-lighted; black bezel; .110 x .020 termination; 1-pole, double throw; silver contacts.

AML22 Electronic control pushbutton switches

AML22 LED DISPLAY ORDER GUIDE



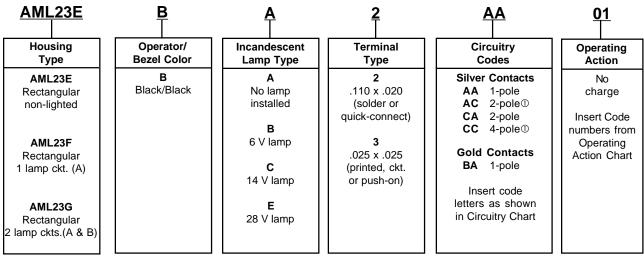
Schedule Qty.: 25 pieces/listing Unclass.

Square, pushbutton switch housing with one LED, black bezel; red LED (without resistor); .110 x .020 termination; momentary action; 1-pole, double throw; silver contacts.

Availability of options is subject to change without notice

AML23 Solid state pushbutton switches

AML23 INCANDESCENT OR NON-LIGHTED DISPLAY ORDER GUIDE



Discount **BE** Schedule Qty.: **25** pieces/listing Unclass. Example: AML23EBA2AA01

Rectangular, non-lighted paddle switch housing; black paddle and bezel; .110 x .020 terminals; with one circuit ON and one circuit OFF in each extreme operator position (maintained).

① for non-illuminated switches only.

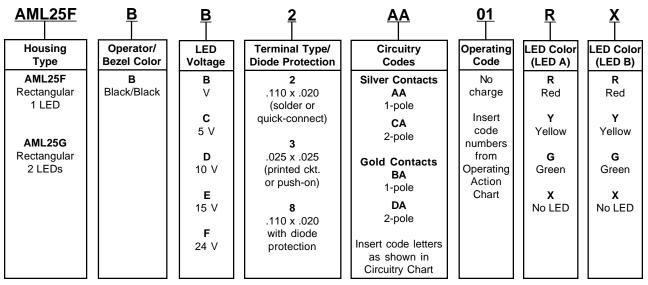
CIRCUITI Silver	RY Gold	2-Po	sition		3-Position		
Contacts	Contacts	-				_	
AA	BA	3 2 I	3 2 1	• 3 2 1	3 2 1	3 2 1	3: 2: 18
	BC iminated es only)	3 2 1 6 5 4	3 2 I 6 5 4	3 2 1 6 5 4	3 2 1 6 5 4	3 2 I 6 5 4	
CA	DA	• 2 1 • 5 4	3 2 I 6 5 4	• 2 • 4 • 5 • 5	3 2 I 6 5 4	3 2 I 6 5 4	6 0 4 m N -
	CC minated es only)	3 2 1 6 5 4 9 8 7 12 11 10	3 2 1 6 5 4 9 8 7 12 11 10	3 2 1 6 5 4 9 8 7 12 11 10	3 2 1 6 5 4 9 8 7 12 11 10	3 2 1 6 5 4 9 8 7 12 11 10	-12 6 -11 5 -10 4 -9 3

OPERATING ACTION

1					
	2-Position				
Maint.	01 None 02	Maint.			
Mom.	None	Maint.			
Maint.	03 None	Mom.			
	3-Position				
Maint.	04 Maint. 05	Maint.			
Mom.	Maint.	Mom.			
Maint.	06 Maint. 07	Mom.			
Mom.	Maint.	Maint.			

AML25 Electronic control paddle switches

AML25 LED DISPLAY ORDER GUIDE



Discount BE

Schedule Qty.: **25** pieces/listing Unclass.

Example: AML25FBB2AA01RX

Rectangular paddle switch; illuminated with one red LED, this device has a black paddle and bezel, and .110 x .020 terminals; with one circuit ON and one circuit OFF in each extreme operator position (maintained).

CIRCUITRY

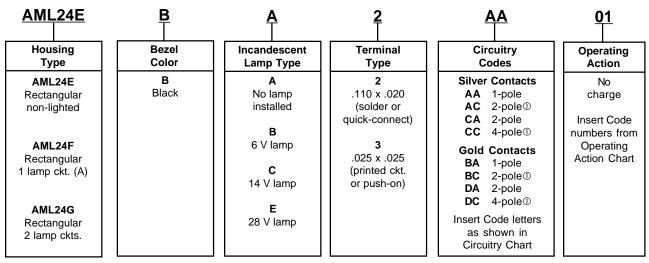
Silver	Gold	2-Po	sition		3-Position		
Contacts	Contacts	-11					3:
AA	BA	3 2 I	3 2 1	• 3 2 1	3 2 1	3 2 1	2: 15
	BC iminated es only)	• 2 • 2 • 6 5 4	3 2 I 6 5 4	3 2 1 6 5 4	3 2 1 6 5 4	$\begin{array}{c} \bullet \bullet \bullet \\ 3 & 2 \\ \bullet \bullet \bullet \bullet \\ 6 & 5 \\ 4 \end{array}$	16 31 15 21 14 14
СА	DA	3 2 1 6 5 4	3 2 I 6 5 4	3 2 1 6 5 4	3 2 I 6 5 4	3 2 I 6 5 4	
CC (Non-illu switche	CC minated es only)	2 i 6 5 4 9 8 7 12 11 10	3 2 1 6 5 4 9 8 7 12 11 10	3 2 1 6 5 4 9 8 7 12 11 10	3 2 1 6 5 4 9 8 7 12 11 10	3 2 1 6 5 4 9 8 7 12 11 10	

OPERATING ACTION

1		
	2-Position	
Maint.	01 None 02	Maint.
Mom.	None	Maint.
Maint.	03 None	Mom.
	3-Position	
Maint.	04 Maint. 05	Maint.
Mom.	Maint.	Mom.
Maint.	06 Maint. 07	Mom.
Mom.	Maint.	Maint.

AML24 Electronic control rocker switches

AML24 INCANDESCENT OR NON-LIGHTED DISPLAY ORDER GUIDE



Discount BE

Schedule Qty.: **25** pieces/listing Unclass.

① for non-illuminated switches only.

Example: AML24EBA2AA01

Rectangular, non-lighted rocker switch housing; black bezel; 110 x .020 terminals; .with one circuit ON and one circuit OFF in each extreme operator position (maintained).

CIRCUITRY 3-Position 2-Position Silver Gold **Contacts Contacts** T 3:4 AA BA 2: 15 3 2 1 3 2 1 3 2 1 3 2 1 3 2 1 AC BC 3 2 1 3 2 1 3 2 1 3 2 1 3 2 1 :6 3: (Non-illuminated [5]4 2: 11 6 5 4 6 5 6 5 4 6 5 4 6 5 4 4 switches only) CA DA 0 0 4 m n 1 3 2 1 3 2 1 3 2 1 3 2 1 3 2 1 6 5 4 6 5 4 6 5 4 6 5 4 6 5 4 СС DC -12 6--11 5--10 4--9 3---8 2---7 1 3 2 1 3 2 1 3 2 1 3 2 1 3 2 1 (Non-illuminated 6 5 4 6 5 4 6 5 4 6 5 4 6 5 4 switches only) 9 8 7 9 8 7 9 8 7 9 8 7 9 8 7 12 11 10 12 11 10 12 11 10 12 11 10 12 11 10

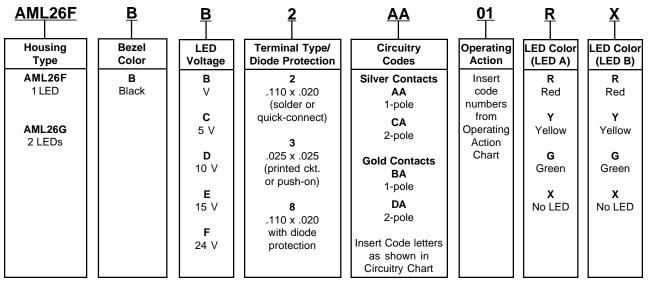
OPERATING ACTION

	0-4				
	2-Position				
Maint.	01 None 02	Maint.			
Mom.	None 03	Maint.			
Maint.	None	Mom.			
	3-Position				
Maint.	04 Maint. 05	Maint.			
Mom.	Maint. 06	Mom.			
Maint.	Maint. 07	Mom.			
Mom.	Maint.	Maint.			

CP-5 Honeywell • Sensing and Control

AML26 Electronic control rocker switches**

AML26 LED DISPLAY ORDER GUIDE



Discount **BE** Schedule Qty.: **25** pieces/listing Unclass. Example: AML26FBB2AA01RX

Rectangular rocker switch; illuminated with one LED, this device has a black bezel, .110 x .020 terminals; with one circuit ON and one circuit OFF in each extreme operator position (maintained).

** NOTE: Contact Customer Service for minimum quantity required to establish or reinstate a catalog listing.

CIRCUIT	RY						
Silver Contacts	Gold Contacts	2-Pos	sition		3-Position	4	3:
AA	BA	• 3 2 1	3 2 1	• 3 2 1	3 2 1	3 2 1	2:
	BC iminated es only)	3 2 1 6 5 4	3 2 6 5 4	3 2 1 6 5 4	3 2 1 6 5 4	3 2 I 6 5 4	.6 31 15 21 14 11
CA	DA	• 2 1 • 5 4		• 2 • 4 • 5 • 4	3 2 I 6 5 4	3 2 I 6 5 4	6111;1; 65432
	DC Iminated es only)		3 2 1 6 5 4 9 8 7 12 11 10	3 2 1 6 5 4 9 8 7 12 11 10	3 2 1 6 5 4 9 8 7 12 11 10	3 2 1 6 5 4 9 8 7 12 11 10	1 1 1 1 1 1 1 1 1 1 1 1 1 1

OPERATING ACTION

	0-1	
	2-Position	
Maint.	01 None	Maint.
Mom.	02 None 03	Maint.
Maint.	None	Mom.
	3-Position	
Maint.	04 Maint. 05	Maint.
Mom.	Maint. 06	Mom.
Maint.	Maint. 07	Mom.
Mom.	Maint.	Maint.

AML27 Electronic control keylock switches ****

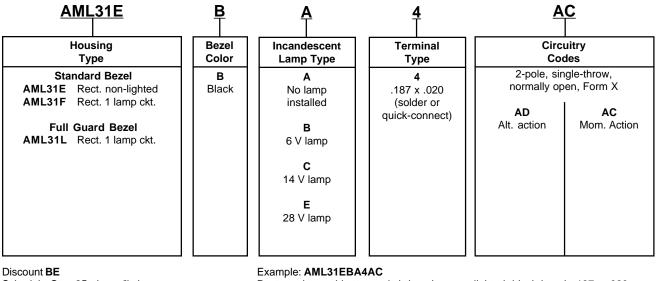
AML27 NON-LIGHTED ORDER GUIDE

AML2	<u>7A</u>	B	K	<u>2</u>			<u>21</u>		E	<u>BA</u>
Housin Type AML27		Bezel Color B	Button Color K	Terminal Type 2	Circuitry Codes (each pole has double throw)	(key ou	Deration Acti t in center p ept where no	osition,	Key Com- binatio	
/	^	Black	Black	.110 x .020	Silver Contacts	ccw	Center	CW	(Two	keys
Squar housin				(solder or quick-connect)	AA 1-pole	None	21 Maint.	Maint.		shed) BB
non-ligh	ted			3 .025 x .025 (printed circuit	AC 2-pole	None	22* Maint. 23	Maint.	BK BL BE	BC BD BS
				"or push-on)		None	Maint.	Mom.	BF	BW
					Gold Contacts BA 1-pole	Maint.	24 Maint. 25	Maint.		
						Mom.	Maint.	Mom.		
					BC 2-pole	Maint.	26 ** Maint.	Maint.		
Discount I		5 pieces/list	ina			Mom.	27*** Maint. 28***	Maint.		
Unclass.		pieces/list	ing			Maint.	Maint.	Maint.		
REPLAC		KEVS				Maint.	29† Maint.	Maint.		
One key p	oer listir	ng	uantity for ke	2//5		Maint.	30† Maint.	Mom.		
Key	Key	Catalog		,,,,,,,,,,,,,,,,,,,,,,,,,,,,,,,,,,,,,,,		Maint.	31†† Maint.	Mom.		
Combi- nation BA	Code 110	Listing 30PA101-	0.041			** Key out in	both positions all three positi	ons	J	
BB	109	30PA102-	AML			† Key out in	center and CV			
BD BE	107 106	30PA104- 30PA105-				†† Key out in	CCW only			
BS	117	30PA103-								
BT	118	30PA118-								
BV BW	119	30PA119-		•						
DVV	120	30PA120-	AIVIL	\wedge						
Note: Thes in the Orde		t the 5-bit key	locks S	pecify different key	combinations to acqui	ire different k	keys, i.e.:			
					and AML27ABK2AA2 and AML27ABK3BC2				æys.	
	28 and 29 operating actions should be used with key combinations BA or BB.									
	Example: AML27ABK2AA21BA Square housing; black bezel and button; .110 x .020 terminals; 2-pole double-throw; silver contacts; 3-position maintained and key code "BB".					minals;				
**** NOTE	E: Cont	act Custom	er Service fo	or minimum quantity	required to establish o	or reinstate a	catalog listing].		

CP-7 Honeywell • Sensing and Control

AML31 Power duty pushbutton switches*

AML31 INCANDESCENT OR NON-LIGHTED DISPLAY ORDER GUIDE



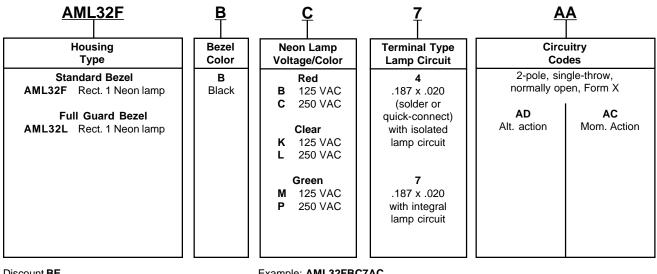
Schedule Qty.: 25 pieces/listing Unclass.

Rectangular pushbutton switch housing, non-lighted; black bezel; .187 x .020 terminals; momentary action; 2-pole, single-throw, normally open, Form X

* NOTE: Contact Customer Service for a minimum quantity required to establish or reinstate a catalog listing.

AML32 Power duty pushbutton switches*

AML32 NEON DISPLAY ORDER GUIDE



Discount BE Schedule Qty.: 25 pieces/listing Unclass.

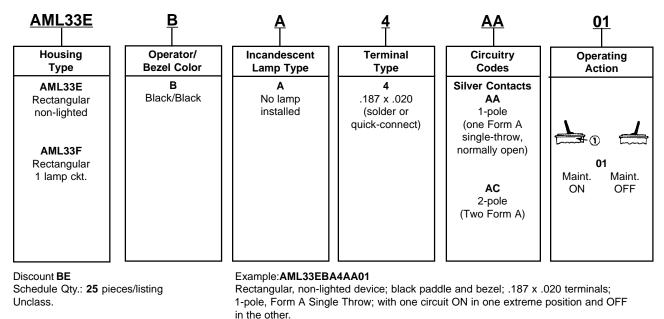
Example: AML32FBC7AC

Rectangular pushbutton switch housing; black bezel; 250 volt, red neon lamp; .187 x .020 terminals with integral lamp circuit; momentary action; 2-pole, singlethrow, normally open, Form X

* NOTE: Contact Customer Service for minimum quantity required to establish or reinstate a catalog listing.

AML33 Power duty paddle switches*

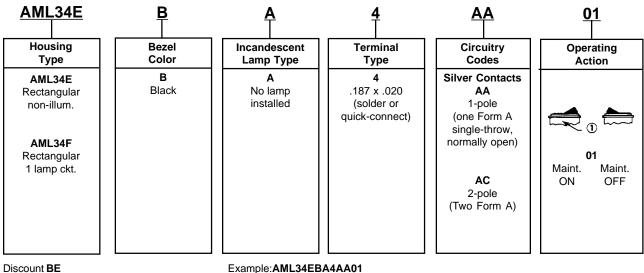
AML33 INCANDESCENT OR NON-LIGHTED DISPLAY ORDER GUIDE



* NOTE: Contact Customer Service for a minimum quantity required to establish or reinstate a catalog listing.

AML34 Power duty rocker switches*

AML34 INCANDESCENT OR NON-LIGHTED DISPLAY ORDER GUIDE



Schedule Qty.: 25 pieces/listing Unclass.

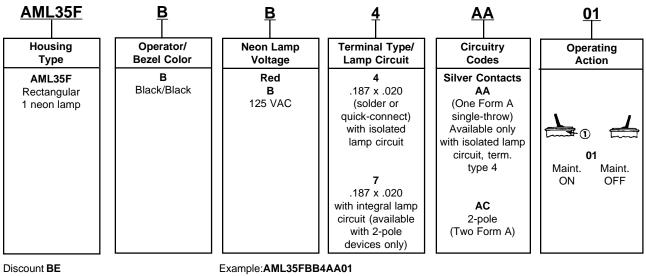
Example: AML34EBA4AA01

Rectangular, non-illuminated device; black paddle and bezel; .187 x .020 terminals; 1-pole, Form A single throw, with one circuit ON in one extreme position and OFF in the other.

* NOTE: Contact Customer Service for a minimum quantity required to establish or reinstate a catalog listing.

AML35 Power duty paddle switches*

AML35 NEON DISPLAY ORDER GUIDE



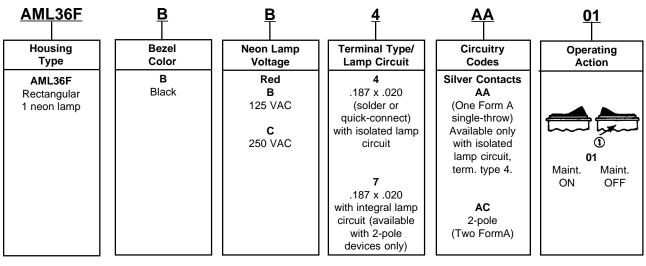
Schedule Qty.: 25 pieces/listing Unclass.

Rectangular paddle switch housing; black paddle and bezel; 125 VAC neon lamp; .187 x .020 terminals with isolated lamp circuit; 1-pole, Form A single throw; with circuit ON in one extreme position and OFF in the other (maintained).

* NOTE: Contact Customer Service for a minimum quantity required to establish or reinstate a catalog listing.

AML36 Power duty rocker switches*

AML36 NEON DISPLAY ORDER GUIDE



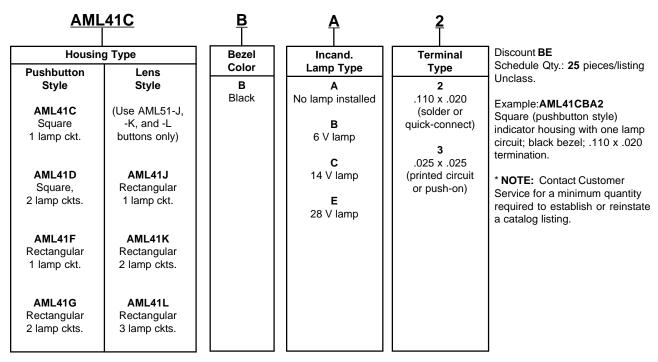
Discount **BE** Schedule Qty.: **25** pieces/listing Unclass. Example:AML36FBB4AA01

Rectangular rocker switch housing; black bezel; 125 VAC neon lamp; .187 x .020 terminals with isolated lamp circuit; 1-pole Form A single throw; with circuit ON in one extreme position and OFF in the other.

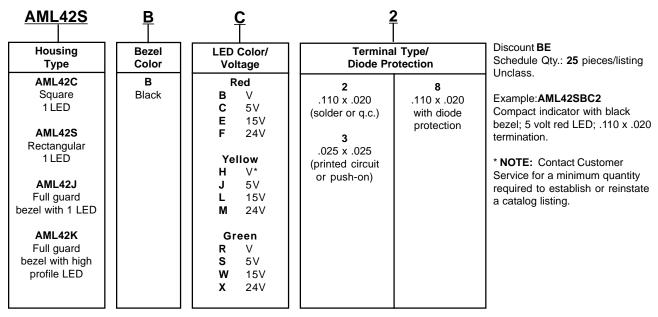
* NOTE: Contact Customer Service for a minimum quantity required to establish or reinstate a catalog listing.

AML41/42 Lighted indicators*

AML41 INCANDESCENT DISPLAY INDICATORS ORDER GUIDE

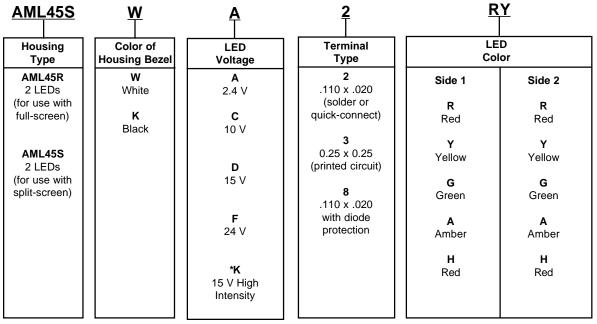


AML42 LED DISPLAY INDICATORS ORDER GUIDE



AML45 Solid state LED annunciators*

AML45 ORDER GUIDE



Discount **BE** Schedule Qty.: **25** pieces/listing Unclass. Example: AML45SWA2RY

Split-screen type housing with white bezel, 2.4 V LEDs, .110 x .020 termination; red LED in side 1 and yellow LED in side 2

*K must have two LEDs - uses A or H LEDs only

SPACERS: 30PA1-AML (package of 10) - unclassified

* NOTE: Contact Customer Service for a minimum quantity required to establish or reinstate a catalog listing.

AML51 Button Parts

Catalog Listing	Description
Full Filter – Square Tra	Inslucent
AML51- Z1	Red
-Z2	Yellow
-Z3	Green
-Z5	White
Full Filter – Rectangula	ar Translucent 🔺
AML51- Z6	Red
-Z7	Yellow
-Z8	Green
Split Filter – Rectangul	ar Translucent 🔺
Catalog listing includ	es two splits
AML51- Z16	Red
-Z20	White
Split Filter – Rectangul	ar Translucent
Catalog listing includ	es two splits
AML51- Z42	Red
-Z43	Yellow
-Z44	Green
-Z46	Clear

Discount **BE** Schedule Qty.: **25** pieces/listing Unclass.

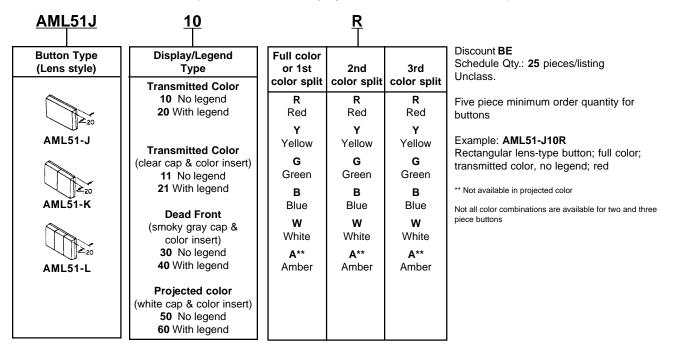
Five piece minimum order quantity

- For use with Clear Cap and Dead Front Buttons
- For use with Projected Color Buttons

NOTE: Projected color buttons are the AML51-C10W and AML51-F10W

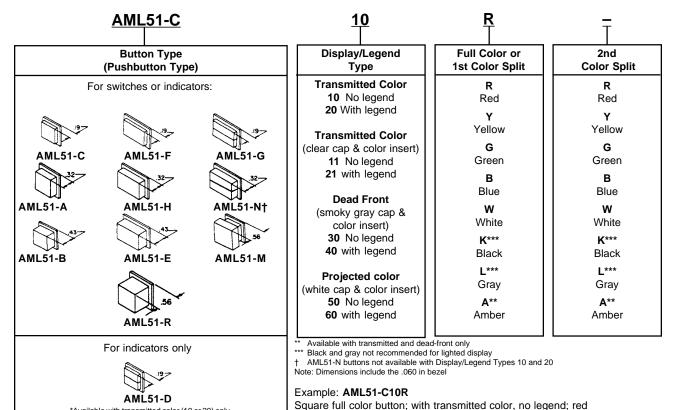
AML51/52 Lens/Buttons

AML51 LENS ORDER GUIDE (for incandescent display AML41J, K and L indicators)



AML51 Buttons for switches and indicators

AML51 PUSH BUTTON ORDER GUIDE



*Available with transmitted color (10 or 20) only NOTE: AML51 has a \$6.00 net each recurring set-up charge per legend. A one-time charge of \$70.00 applies to establish a new graphic legend.

CP-13 Honeywell • Sensing and Control

AML52 Buttons

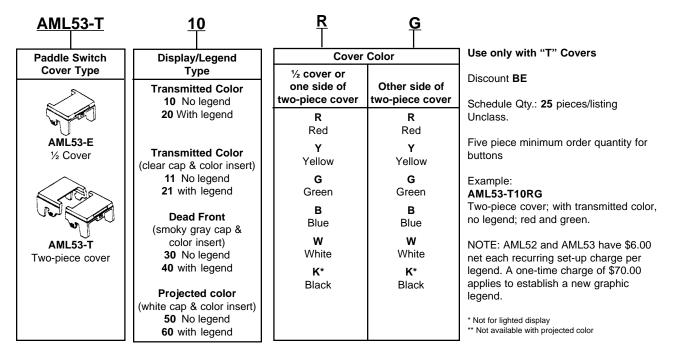
<u>R</u> AML52-N <u>10</u> Discount BE Button **Display/Legend** Button Schedule Qty.: 25 pieces/listing Color Туре Type (see note) Unclass. For LED Devices R **Transmitted Color** AML52-A Red Five piece minimum order quantity for buttons 10 Υ No legend Example: Yellow AML52-N10R G 20 Rectangular full screen; for use on neon power Green AML52-C switch with transmitted color, no legend; red button. with legend в Blue NOTE: w AML52 and AML53 have White \$6.00 net each recurring For Neon Devices set-up charge per legend. κ AML52-N A one-time charge of Black \$70.00 applies to L establish a new graphic Gray legend.

AML52 BUTTON ORDER GUIDE (for LED/Neon display)

* Not available for lighted display

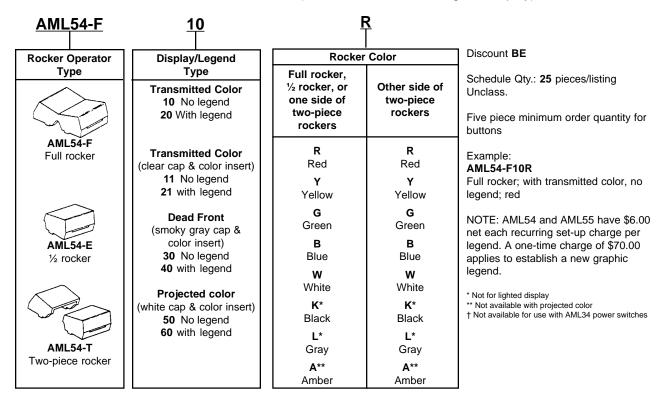
AML53 Covers for paddle switches

AML53 PADDLE SWITCH COVER ORDER GUIDE (for incandescent or non-lighted display)



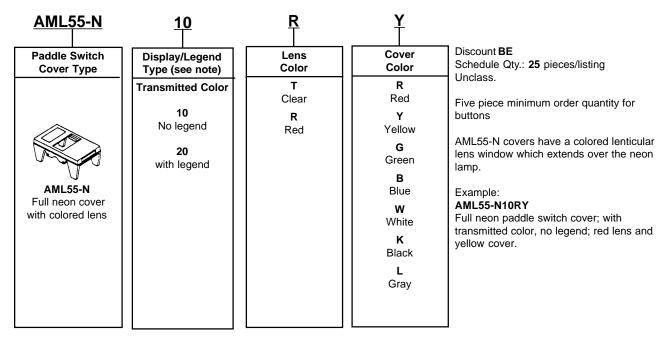
AML54 Rocker switch operators

AML54 ROCKER OPERATOR ORDER GUIDE (for incandescent or non-lighted display)



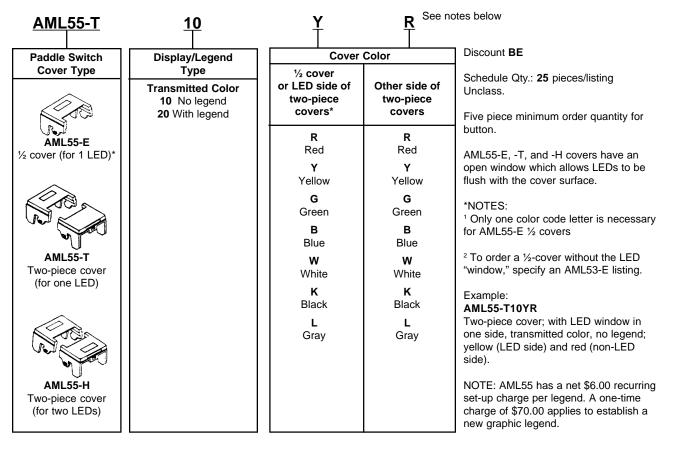
AML55 Covers for paddle switches

AML55 PADDLE SWITCH COVER ORDER GUIDE (for neon display)



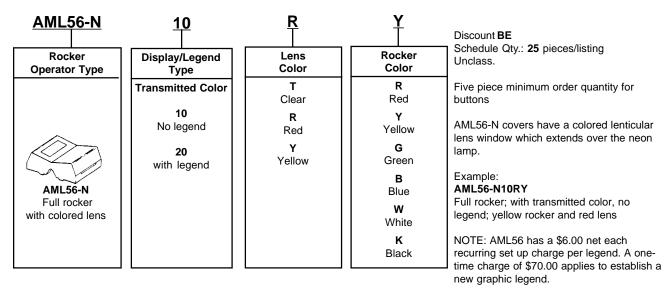
AML55 Covers for paddle switches

AML55 PADDLE SWITCH COVER ORDER GUIDE (for LED display)



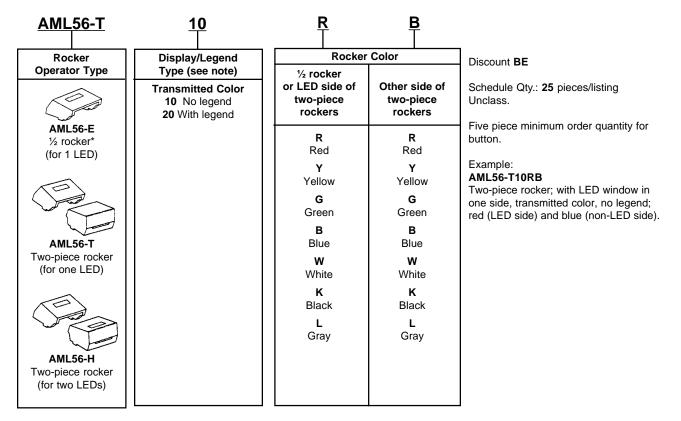
AML56 Rocker switch operators

AML56 ROCKER OPERATOR ORDER GUIDE (for neon display)



AML56 Rocker switch operators

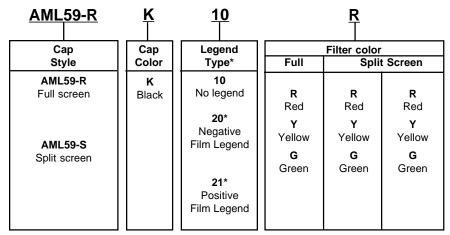
AML56 ORDER GUIDE (for LED display)



CP-17 Honeywell • Sensing and Control

AML59 Solid state LED annunciators*

AML59 ORDER GUIDE



Discount **BE** Schedule Qty.: **25** pieces/listing Unclass

Five piece minimum order quantity for buttons

Examples: AML59-RK10R

Full-screen style, black cap, no legend and red filter

AML59-SK20RY

Split-screen style, black cap, negative film legend, red and yellow color filters

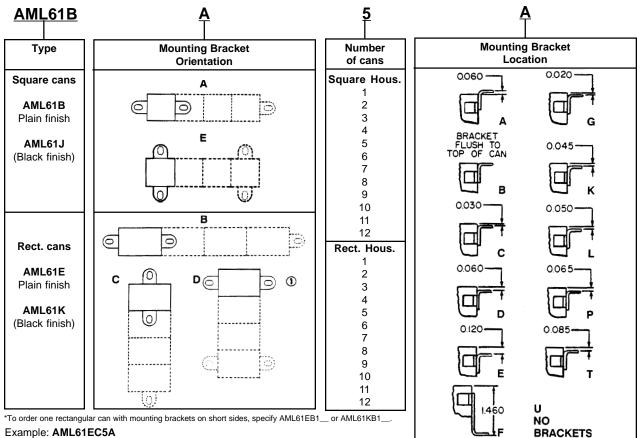
*AML59 has a \$6.00 net each recurring set-up charge per legend. A one-time charge of \$70.00 applies to establish a new graphic legend.

* **NOTE:** Contact Customer Service for minimum quantity required to establish or reinstate a catalog listing

AML61 Mounting Hardware*

Discount **BE** Schedule Qty.: **25** pieces/listing Unclass.

AML61 MOUNTING HARDWARE ORDER GUIDE (for standard strip-mount assemblies)



Five rectangular cans, plain finish (unpainted), long sides abutting; type A mounting

brackets on long sides, located flush with switch or indicator bezel. (Type **T** bracket brings top of annunciator bezel flush with top of .160 in./4,1 mm panel).

* NOTE: Contact Customer Service for minimum quantity required to establish or reinstate a catalog listing

Availability of options is subject to change without notice

AML71/75/76/78/79 Accessories *

AML71 BARRIER ORDER GUIDE

(Barriers shown in order guide are black)

Barrier Length	Туре	Catalog Listing	Discount Schedule
Short (For use with square devices and	Center	AML71SCB	Unclass.
short-side of rectangular devices)	End	AML71SEB	Notes: N Not for u
Long (For use with long side of rectangular	Center	AML71LCB	tors; or /
devices)	End	AML71LEB	

viscount **BE** ichedule Qty.: **25** pieces/listing

Notes: Not for use with AML61 mounting hardware Not for use with AML41J, K, or L lens-type indicators; or AML45 annunciators

AML75 PANEL SEAL ORDER GUIDE

	For use with:				
Description	Square 19" high pushbuttons	Rectangular 19" high pushbuttons	Rockers		
Base & Seal	AML75ABC	AML75BBC	AML75RBC		

Discount **BE** Schedule Qty.: **25** pieces/listing Unclass.

Notes: Multiple units should not be mounted in a single slot, since this would create an unsealed space between each unit. AML75 seals are not for use with barriers, full-guard bezels, AML61 mounting hardware, AML45 annunciators, or AML41J, K or L lens-type indicators.

AML76 SWITCH ORDER GUIDE

Guard Type	Catalog Listing
Square	AML76C10T01P
Rectangular	AML76F10T01P

AML78 PANEL PLUGS

Description	Catalog Listing
Square	AML78CB
Rectangular	AML78FB

DUMMY HOUSING ORDER GUIDE

Description	Catalog Listing
Rectangular (pushbutton)	AML78F100
Rectangular (lens indicator)	AML78J100

* Order AML51 buttons/lenses for use with dummy housings

AML79 CONNECTOR BLOCK

This connector block can be used with square 1 and 2 pole AML21 and AML22 switches with .110 x .020 terminals to enable plug-in wiring. **AML79CC**

* NOTE: Contact Customer Service for minimum quantity required to establish or reinstate a catalog listing

AML91/92 Lamps/LEDs**

AML91 LAMP ORDER GUIDE

Lamp Type	Industry Lamp No.	Voltage	Catalog Listing	Discount BE Schedule Qty.: 25 pieces/listing Unclass.		
Incandescent	86	6.3	AML91LA86	Unclass.		
T-1-¾ wedge base	73	14.0	AML91LA73	Ten piece minimum order quantity for lamps and		
	85	28.0	AML91LA85	LEDs.		

AML92 LED ORDER Guide

LED Color	Quad Chip	Six Chip
Red	AML92ERY	AML92ERL
Green	AML92EGY	AML92EGL
Yellow	AML92EYY	AML92EYL
White	-	AML92EWL*

* For use with white or yellow buttons

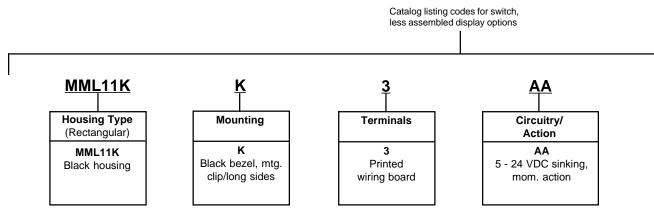
** NOTE: Contact Customer Service for minimum quantity required to establish or reinstate a catalog listing

MML11 Solid state pushbutton switches*

Example: MML11KK3AAK

Solid state pushbutton housing (black), no bezel; PWB terminals; momentary action; 5 VDC, current sinking output, black plunger Example: **MML11KK3AAKRSDR** As above, except furnished with black bezel; mounting clips (long sides); red LED, and red lens installed Discount **BE** Schedule Qty.: **25** pieces/listing Unclass.

MML11 LED, INCANDESCENT, OR NON-LIGHTED DISPLAY ORDER GUIDE



MML21 Electronic control pushbutton switches*

Example: MML21KK3AAK

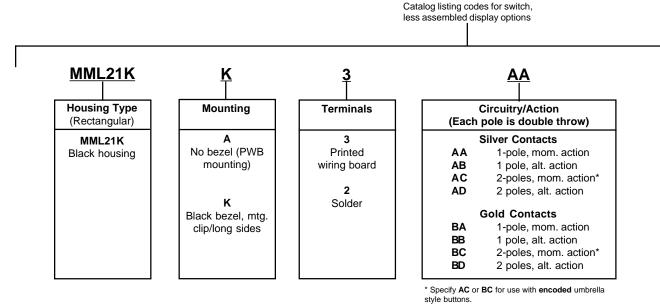
Electronic control pushbutton switch; rectangular housing (black); bezel (black); mounting clips on long sides, PWB terminals; 1-pole momentary action, silver contacts, black plunger

Example: MML21KK3AAKRSDR

As above, except furnished with red LED and red lens installed

Discount **BE** Schedule Qty.: **25** pieces/listing Unclass.

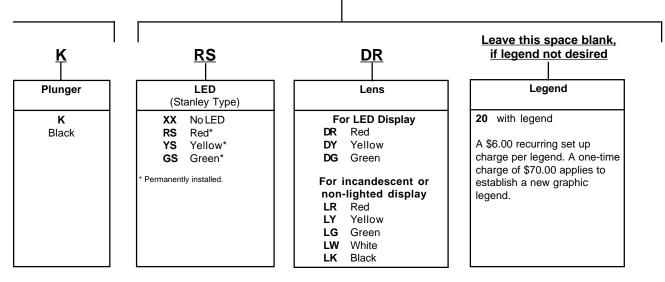
MML21 (RECTANGULAR) LED, INCANDESCENT, OR NON-LIGHTED DISPLAY ORDER GUIDE



* NOTE: Contact Customer Service for minimum quantity required to establish or reinstate a catalog listing


CP-21 Honeywell • Sensing and Control

Downloaded from Elcodis.com electronic components distributor



Order MML11 display options assembled to switch by adding codes below.

Order MML21 display options assembled to switch by adding codes below.



Availability of options is subject to change without notice

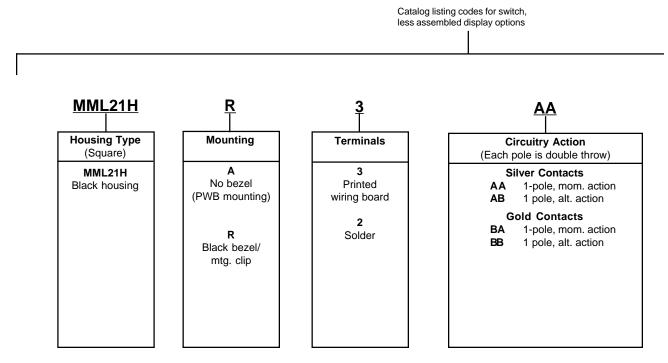
MML21 Electronic control pushbutton switches*

Example: MML21HR3AAKXXDR

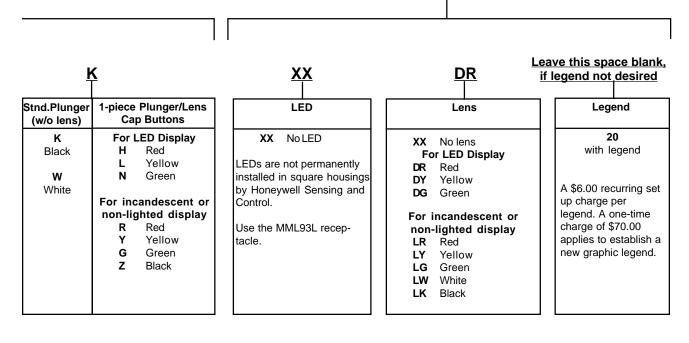
Electronic control pushbutton switch; square housing (black); bezel (black) and mounting clips; PWB terminals; 1-pole momentary action, silver contacts; black plunger, with red lens installed.

Discount **BE** Schedulet Qty.: **25** pieces/listing Unclass.

MML21 (SQUARE) LED, INCANDESCENT, OR NON-LIGHTED DISPLAY ORDER GUIDE



* NOTE: Contact Customer Service for minimum quantity required to establish or reinstate a catalog listing



Order MML21 display options assembled to switch by adding codes below.

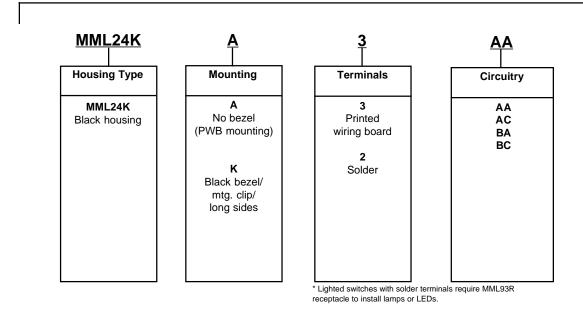
MML24 Electronic control rocker switches**

Example: MML24KA3AA01HDRXX

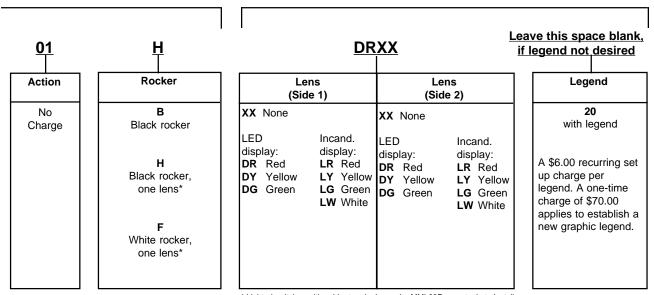
Electronic control rocker switch with black housing, printed wiring board terminals; one-pole, silver contacts; 2-position, maintained action; one-circuit ON in each position; black rocker, red lens for LED display in Side 1 and no lens in Side 2.

Discount **BE** Schedule Qty.: **25** pieces/listing Unclass.

MML24 LED, INCANDESCENT, OR NON-LIGHTED DISPLAY ORDER GUIDE



** NOTE: Contact Customer Service for minimum quantity required to establish or reinstate a catalog listing



* Lighted switches with solder terminals require MML93R receptacle to install lamps or LEDs.

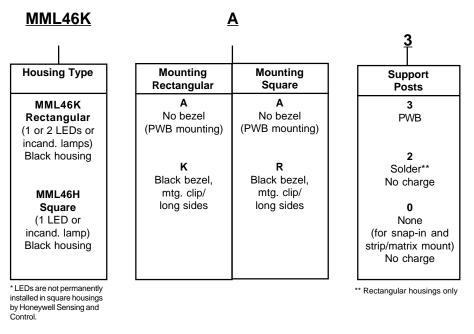
MML46 Indicators/flush mount**

Example:MML46KA3

Indicator housing, rectangular (black); no bezel; support terminals

Example: **MML46KA3RSXXDR20**) As above, except furnished with red LED and red lens, with legend Discount **BE** Schedule Qty.: **25** pieces/listing Unclass.

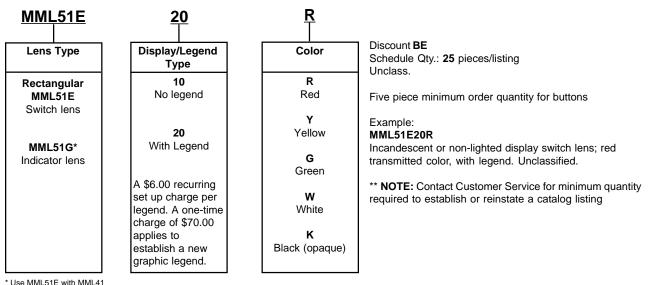
MML46 LED OR INCANDESCENT DISPLAY ORDER GUIDE



** NOTE: Contact Customer Service for minimum quantity required to establish or reinstate a catalog listing

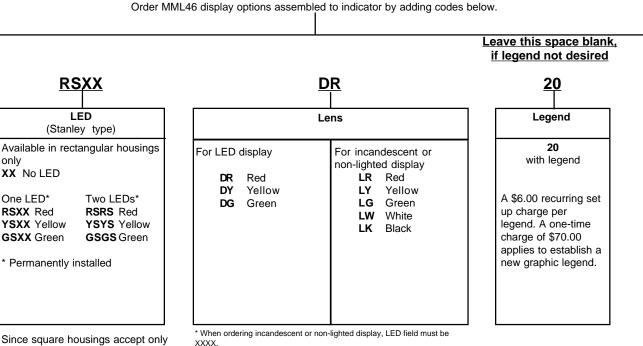
MML51 Button lenses/incandescent or non-lighted display**

MML51 ORDER GUIDE



[^] Use MML51E with MML41 rectangular pushbutton style

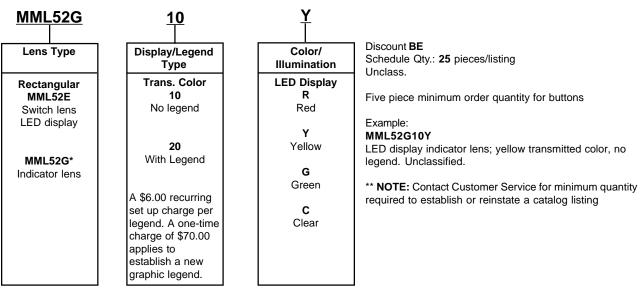
indicators



Since square housings accept only one LED, only a two-character LED code is necessary. For example: MML46HR0**XX**DY or MML46HR0**RS**DY

MML52 Button lenses/LED**

MML52 ORDER GUIDE



* Use MML52E with MML41 rectangular pushbutton style indicators

MML72 Bezels/mounting clips*

Discount **BE** Schedule Qty.: **25** pieces/listing Unclass.

Ten piece minimum order quantity

Example: MML72EEK

Black switch bezel, mounting clips on long sides.

* NOTE: Contact Customer Service for minimum quantity required to establish or reinstate a catalog listing

MML92 LEDs***

MML92 ORDER GUIDE

LEDs should be the same color as the lenses they illuminate. They are packed 10 per listing, including stand-off spacers for use when solder terminating to a printed wiring board.

Discount BE

Unclass.

Schedule Qty.: 25 pieces/listing

LED Type	Use to Illuminate	Catalog Listing	LED Color	Forward Characteristics Typ. @ 20mA	Max.	LED Manufacturers' Part Numbers		
T-1-3/4	Rectangular				Stanley:			
	button lens	MML92ERS	Red	1.7V	2.0V	ESBR5633		
		MML92EGS	Green	2.1V	2.5V	ESBG5633		
		MML92EYS	Yellow	2.1V	2.5V	ESAY5633		
T-1	Square				Stanley:			
	button lens and MML24 rocker lens**	MML92HGS	Green	2.1V	2.5V	ESPY3901		
				Hewlett Packard:				
		MML92HRH	Red	2.2V*	3.0V	HLMP-1340		
		MML92HGH	Green	2.3V*	3.0V	HLMP-1540		

Long lead: Anode (+), Short lead: Cathode (-).

* @ 25 mA.

** Also rectangular button lens, when used with MML93J solder terminal receptacle.

*** NOTE: Contact Customer Service for minimum quantity required to establish or reinstate a catalog listing

MML93 LED/Incandescent lamp receptacles* Discount BE Schedule Qty.: 25 pieces/listing

Unclass.

MML93 RECEPTACLE ORDER GUIDE

These receptacles do not include LEDs or lamps.

Receptacle Type	Catalog Listing	Mates With	Use to Illuminate
Printed Wiring	MML93K	T-1 3/4 LED	Rectangular button lens or umbrella button lens
Board	MML93G	T-1 LED or bi-pin lamp	Square button lens or MML24 rocker lens
Solder Terminal	MML93J	T-1 LED or bi-pin lamp	Rectangular button lens
Solder	MML93L	T-1 LED or unbased T-1 lamp	Square button lens
	MML93R	T-1 LED or unbased T-1 lamp	MML24 rocker lens

* NOTE: Contact Customer Service for minimum quantity required to establish or reinstate a catalog listing