

Micro Commercial Components

Micro Commercial Components 20736 Marilla Street Chatsworth CA 91311

Phone: (818) 701-4933 Fax: (818) 701-4939

MB12S THRU MB110S

Features

- High Temperature Soldering Guaranteed:260℃/10 Second
- Saves Space On Printed Circuit Board

Mechanical Data

- Lead Free Finish/RoHS Compliant (NOTE 1)("P" Suffix designates RoHS Compliant. See ordering information)
 Case Material:Molded Plastic. UL Flammability
- Case Material:Molded Plastic. UL Flammability Classification Rating 94V-0 and MSL Rating 1
- Teminals: Plated leads Solderable per MIL-STD-750, Method 2026
- Moisture Sensitiviy:Level 1 per J-STD-020C

MCC Part Number	Device Marking	Maximum Recurrent Peak Reverse Voltage	Maximum RMS Voltage	Maximum DC Blocking Voltage
MB12S	MB12S	20V	14V	20V
MB14S	MB14S	40V	28V	40V
MB16S	MB16S	60V	42V	60V
MB18S	MB18S	80V	56V	80V
MB110S	MB110S	100V	70V	100V

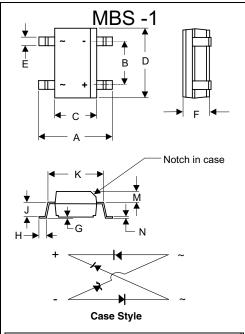
Electrical Characteristics @ 25°C Unless Otherwise Specified

Average Forward	$I_{F(AV)}$	1A	
Current			
Peak Forward Surge	I_{FSM}	30A	8.3ms, half sine
Current	<u> </u>	<u> </u> !	
Maximum	1		
Instantaneous	1		
Forward Voltage	i '		
MB12S~MB14S	V_{F}	0.50V	$I_{FM} = 1A;$
MB16S MB18S~MB110S	1	0.70V 0.85V	$T_A = 25^{\circ}C$
	 '	0.657	
Maximum DC	l		_
Reverse Current At	I_R	0.5mA	$T_A = 25^{\circ}C$
Rated DC Blocking	1	20mA	T _A = 100 °C
Voltage		<u> </u>	
Typical Thermal	i		per leg
Resistance	R_{thJA}	88°C/W ⁽²⁾	
	R _{thJL}	28°C/W ⁽²⁾	
Operating Junction	Tı	-55 to+150	
and Storage		°C	
	T _{STG}	ا در ا	
Temperature Range	1 '		

Notes: 1. High Temperature Solder Exemption Applied, see EU Directive Annex Notes 7

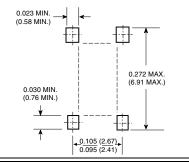
 Thermal resistance form junction to ambient and from junction to lead P.C.B. mounted on 0.2*0.2"(5.0*5.0mm) copper pad areas.


1 Amp Surface Mount Schottky Bridge Rectifier 20 to 100 Volts



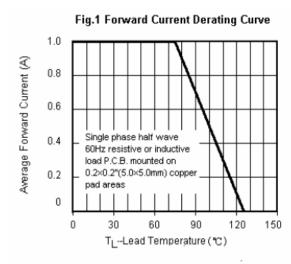
DIMENSIONS					
	INC HES		ММ		
DIM	MIN	MAX	MIN	MAX	NOTE
Α	.252	.275	6.40	7.00	
В	.095	.106	2.41	2.70	
С	.150	.165	3.80	4.20	
D	.179	.195	4.55	4.95	
E	.019	.031	0.50	0.80	
F	.090	.106	2.30	2.70	
G	.004	.008	0.10	0.20	
Н	.027	.043	0.70	1.10	
J	.058	.062	1.47	1.57	
K	.195	.205	4.95	5.21	
M	.039	.049	0.99	1.24	
N	.006	.016	0.15	0.41	

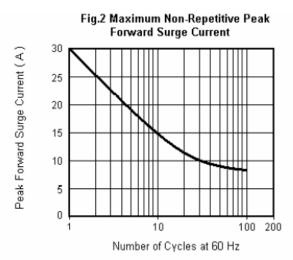
Mounting Pad Layout

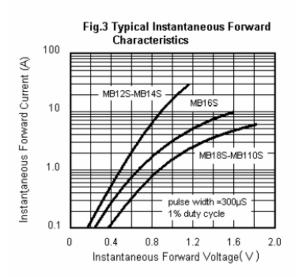


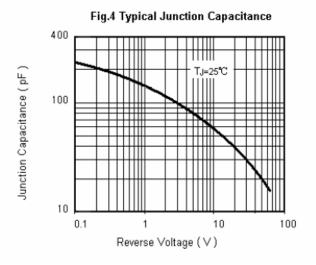














Ordering Information

Device	Packing
(Part Number)-TP	Tape&Reel3Kpcs/Reel

IMPORTANT NOTICE

Micro Commercial Components Corp. reserves the right to make changes without further notice to any product herein to make corrections, modifications, enhancements, improvements, or other changes.
Micro Commercial Components Corp. does not assume any liability arising out of the application or use of any product described herein; neither does it convey any license under its patent rights, nor the rights of others. The user of products in such applications shall assume all risks of such use and will agree to hold Micro Commercial Components Corp. and all the companies whose products are represented on our website, harmless against all damages.

APPLICATIONS DISCLAIMER

Products offer by *Micro Commercial Components Corp* . are not intended for use in Medical,

Aerospace or Military Applications.