Vertical Cavity Surface Emitting Laser in Pill Package



OPV222

Features

- 850nm VCSEL Technology
- High thermal stability
- Low drive current/high output intensity
- Pill Package with Dome Lens
- Well collimated beam profile

Technical Data



Description

The OPV222 is a high performance 850nm VCSEL packaged for sensing applications. This product's combination of features including high speed, high output power and concentric and narrow beam angle make it an ideal transmitter for integration into many types of position sensing equipment.

Applications include:

- Photoelectric Sensors
- ♦ Light Curtains
- Position Sensors

Absolute Maximum Ratings (T_A = 25° C unless otherwise noted)

Э (тд = = =	• • • • • • • • • • • • • • • • • • • •
Maximum Forward Peak Current	30 mA
Maximum Reverse Voltage	5 Volts
Storage Temperature	-40 to +125℃
Operating Temperature	-40 to +85° C
Soldering Lead Temperature	260°C for 10 Seconds
Max. Continuous Optical Power at 70 ℃	1.1 mW



Additional laser safety information can be found on the Optek website. See application #221. Classification is not marked on the device due to space limitations. See package outline for centerline of optical radiance. Operating devices beyond maximum rating may result in hazardous radiation exposure.

September 2003 Issue 3.1

OPV222 Technical Data



Electrical/Optical Characteristics (at 25 °C unless otherwise specified)

SYMBOL	PARAMETER	MIN	TYP	MAX	UNITS	TEST CONDITION
P _{OT}	Total Power Out	1.4		4.5	mW	I _F = 12 mA
I _{TH}	Threshold Current	2.0		5.5	mA	Note 1
V _F	Forward Voltage			2.15	V	I _F = 12 mA
I _R	Reverse Current			30	nA	V _R = 5 V
Rs	Series Resistance	14		45	ohms	Note 2
η	Slope Efficiency	0.17			mW/mA	Note 3
λ	Wavelength	830		860	nm	
Δλ	Optical Bandwidth			0.85	nm	
Δη/ΔΤ	Temp Coefficient of Slope Efficiency		-0.40		%/℃	
θ	Beam Divergence		4		Degree	
Δλ/ΔΤ	Temp Coefficient of Wavelength		0.06		nm/℃	(0°-70°C)
$\Delta I_{TH}/\Delta T$	Temp Coefficient of Threshold Current		±1.5		mA	(0°-70°C)
N _{ri}	Relative Intensity Noise		-123		dB/Hz	
$\Delta V_F/\Delta T$	Temperature Coefficient for V _F		-2.5		mV/℃	

NOTES:

Page 2 of 4

⁽¹⁾ Threshold Current is based on the two line intersection method specified in Telcordia GR-468-Core. Line 1 from 6 mA to 8 mA. Line 2 from 0 mA to 2 mA.

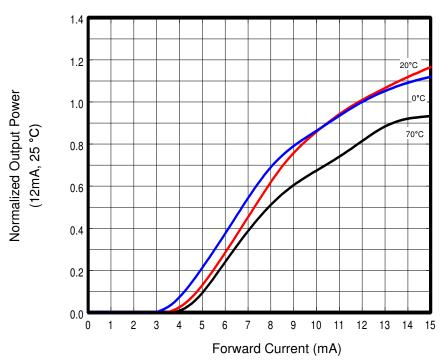
⁽²⁾ Series Resistance is the slope of the Voltage-Current line from 8 to 12 mA.

⁽³⁾ Slope efficiency, is the slope of the best fit LI line from 8 mA to 12 mA.

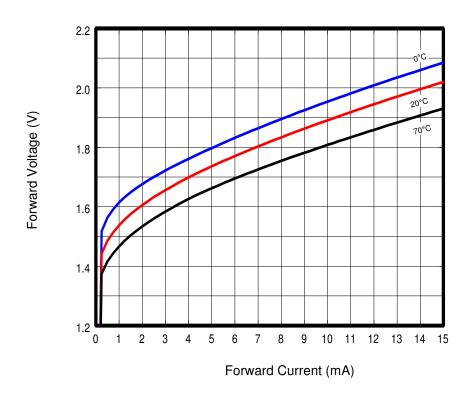
OPV222 Technical Data



Output Power vs. Forward Current



Forward Voltage vs. Forward Current



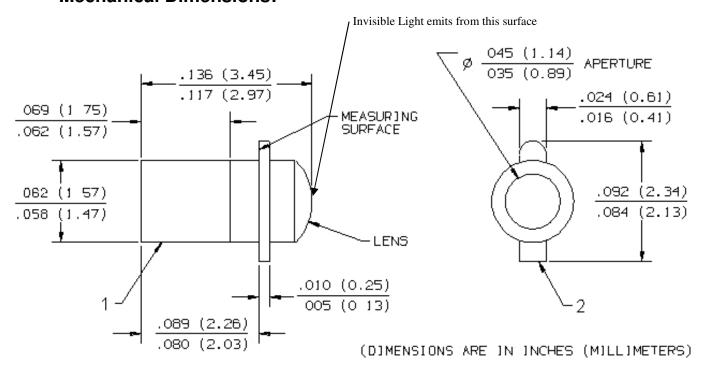
September 2003 Issue 3.1

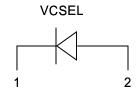
Page 3 of 4

OPV222 Technical Data



Mechanical Dimensions:





September 2003 Issue 3.1