Installation Instructions for the APMS-10G Series Wash Process Sensor

ISSUE 2 PK 80023

GENERAL SPECIFICATIONS

| Parameter | Min. | Тур. | Max. | Units |
|----------------------|------|------|------|--------|
| Supply Voltage | 8 | 24 | 30 | volts |
| Supply Current | | 16 | 40 | mA |
| Output Voltage | | | | |
| Sensor Transmit Low | 0 | | 1.1 | volts* |
| Sensor Transmit High | 4 | 5 | 5.25 | volts* |
| Sensor Receive Low | 0 | | 1.7 | volts* |
| Sensor Receive High | 3.3 | | 5.25 | volts* |
| Storage Temperature | -20 | | +70 | °C |

^{*} Assumes a sinking output current of 3 mA maximum.

TURBIDITY SPECIFICATIONS

| Characteristic | Min. | Тур. | Max. | Units |
|----------------|------|------|------|---------|
| Range | 0 | | 4000 | NTU |
| Ratio Range | 0.03 | | 10 | units |
| Response Time | | | 1.3 | seconds |

CONDUCTIVITY SPECIFICATIONS

| Characteristic | Min. | Тур. | Max. | Units |
|----------------|--------|------|------|---------|
| Range | .00010 | | 15 | mSiemen |
| Range | 4 | | 255 | units |
| Response Time | | | 0.85 | seconds |

TEMPERATURE SPECIFICATIONS

| Characteristic | Min. | Тур. | Max. | Units |
|--------------------|------|------|------|---------|
| Range | 68 | | 140 | °F |
| Accuracy | -4 | | +4 | °F |
| Response Time | | | .03 | second |
| Stabilization Time | 3 | | 5 | minutes |

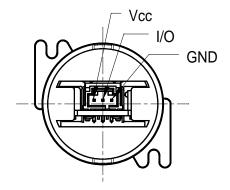
MATING CONNECTOR

Molex 70400, 70430, or 70066 (G Version) type or equivalent (2.54/.100 pitch, 3-pin).

MOUNTING

Mounting holes accept #4 self-tapping screws, 6.4 mm/.250 inch minimum length. Surface finish on mating sealing surface is not to exceed 32 microinches. The AS-568A-02A O-ring seal is provided assembled to the sensor.

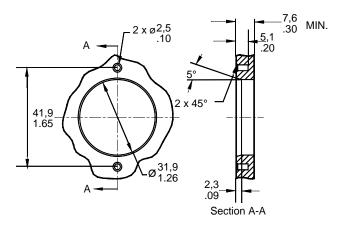
CONNECTION DIAGRAM



NOTICE

- APMS-10G Series sensors do not have reverse voltage protection. Permanent damage may occur if the sensors are powered with reverse polarity.
- The back of the sensor is not environmentally sealed.
 Permanent damage may occur if fluids enter through the connector area. Do not submerge or wash down the connector area of the sensor.
- The sensor's optical face should be kept wet at all times in the application. Repeated wet/dry cycles may cause filming from detergents and mineral deposits.
- The sensor contains Class 1 static-sensitive components.
 Avoide making contact with the connector terminals without static protection.

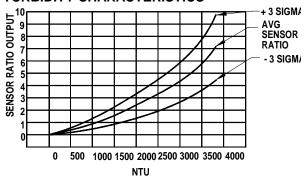
MOUNTING DETAIL



APMS-10G SERIES DESCRIPTION


| Catalog Listing | Sensor Included | Flow-through Cap Installed |
|-----------------|--------------------|-------------------------------|
| APMS-10GRCF | Yes | No |
| APMS-10GRCF-50 | Yes | .50 in. OD |
| APMS-10GRCF-18 | Yes | 18 mm OD |
| APMS-10GRCF-KIT | Yes | Both, not installed |

TURBIDITY CHARACTERISTICS

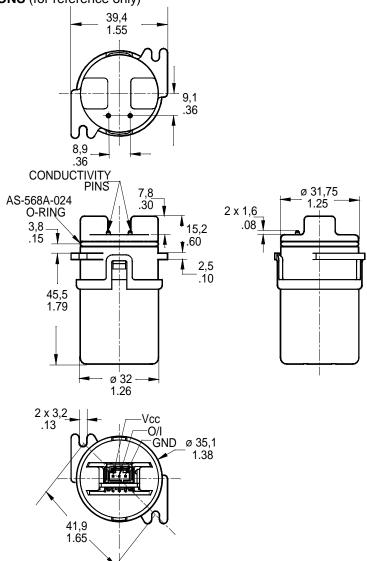


This graph is based on testing using formazin as the medium at room temperature. Characteristics may change when sensor is subjected to media other than formazin.

CONDUCTIVITY ACCURACY



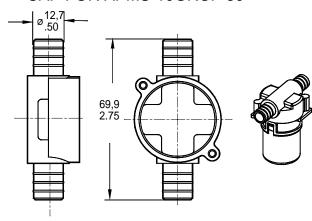
MOUNTING DIMENSIONS (for reference only)



CAP FOR APMS-10GRCF-18

17,9 Ø .71 69,9 2.75

CAP FOR APMS-10GRCF-50



WARRANTY/REMEDY

Honeywell warrants goods of its manufacture as being free of defective materials and faulty workmanship. Contact your local sales office for warranty information. If warranted goods are returned to Honeywell during the period of coverage, Honeywell will repair or replace without charge those items it finds defective. The foregoing is Buyer's sole remedy and is in lieu of all other warranties, expressed or implied, including those of merchantability and fitness for a particular purpose.

For application assistance, current specifications, pricing or name of the nearest Authorized Distributor, contact a nearby sales office. Or call:

1-800-537-6945 USA

1-800-737-3360 Canada

1-815-235-6847 International

FAX

1-815-235-6545 USA

INTERNET

http://www.sensing.honeywell.com info.sc@honeywell.com

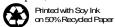
Specifications may change without notice. The information we supply is believed to be accurate and reliable as of this printing. However, we assume no responsibility for its use.

While we provide application assistance, personally and through our literature, it is up to the customer to determine the suitability of the product in the application.

Honeywell

Sensing and Control

Honeywell Inc. 11 West Spring Street Freeport, Illinois 61032



PK 80023-2-EN IL50 GLO 0303 Printed in USA