# SERIES 44L High Current, 5 Amp

# ROHS

#### **LOCK FEATURES**

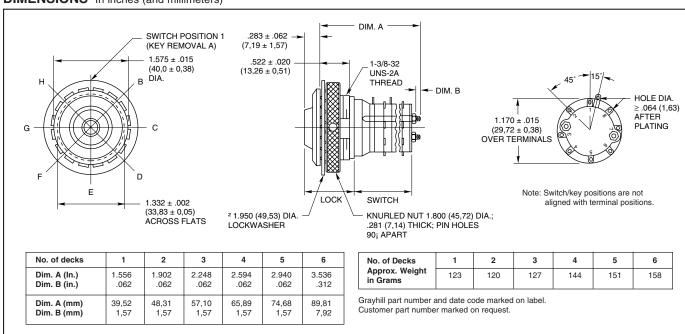
- 8-Pin, Round Key Security
- Options for Flat Keys, Special Keying, and Key Removals



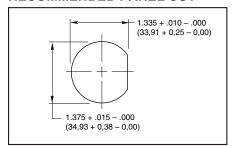
- High, 5 Amp Current Switching
- 45°, Up to 8 Poles Per Switch
- 25,000 Cycles of Operation
- RoHS Compliant

# **DIMENSIONS** In inches (and millimeters)





### **RECOMMENDED PANEL CUT**



# LOCK SPECIFICATIONS

**Keying:** Each lock is keyed differently **Key Removal:** All positions (45°, etc) **Special Options:** Flat key with 90° or 180° increment key removals; 7 thru 12 decks

#### **LOCK MATERIALS AND FINISHES**

Bushing and Knurled Spanner Nut:
Aluminum, black anodized
Keying Washer, Cover Support Plate,
Shaft Extension: 302 Stainless steel
Internal and External Lockwashers: Brass,
tin/zinc-plated or stainless steel.
Keys, Cylindrical: Stainless steel; 2 supplied

# **CHOICES AND LIMITATIONS**

Style	Description	Angle of Throw	No. Of Decks	Poles/ Deck	Positions Per Pole	Shorting or Non-Shrtg.
Series 44 Switches						
L	Standard, Solder Lugs	45°	01 to 06 01 to 03 01 or 02 01 or 02	1 2 3 4	02 to 08 02 to 04 01 or 02 01 or 02	N or S N or S N



#### SWITCH SPECIFICATIONS

# Electrical Characteristics Industrial Grade Switch

#### **Switching Current and Life**

The load-life values indicate the number of cycles of operation expected for the voltage, current and type of load. End of life is defined using the resistance and breakdown failure criteria listed below.

5A at 115 Vac, resistive
1A at 6 to 28 Vdc, resistive
2A at 115 Vac, inductive

Cycle of Operation: 360° rotation plus a 360° return

**Test Conditions:** 25°C, 68% relative humidity, atmospheric pressure

Life Expectancy:

With loads above: 25,000 cycles Without load: 100,000 cycles

**Contact Resistance:** 

End of life: less than 20 m $\Omega$ 

Insulation Resistance:

(Between mutually insulated parts) Initially:  $50,000 \text{ M}\Omega$ 

#### Breakdown Voltage:

(Between mutually insulated parts) Initially: 1,000 Vac End of life: 500 Vac

Carry Current: 10A; maximum temperature rise 20°C

#### Mechanical Characteristics Switching Mode:

 $45^{\circ},\,1$  or 2 poles: Shorting or non-shorting  $45^{\circ},\,3$  or 4 poles: Non-shorting

Type of Contact: Wiping contacts
Contact Force: greater than 150g

Number of Terminals: Switches are provided with only the number of terminals needed Stop Strength: greater than 15 in-lbs (1.70

**Switching Torque:** 8-115 in-ozs (28 to 230 mNm), depending on the number of poles, number of decks, and angle of throw

#### **Additional Characteristics**

Switches of 6 or more decks have longer studs with extra mounting nuts for recommended double end mount

#### Materials and Finishes: Switch

Switch Bases: Melamine per MIL-M-14, 4 Switch Bases:

Industrial Grade: Melamine per MIL-M-14

Military: Diallyl per MIL-M-14

Cover, Deck Separators, End Plate, and Rotor Mounting Plate: Phenolic per

MIL-M-14 Shaft, Shaft Extension, Stop Arm, Stop Washers, Rear Support Plate, Cover Plate, Retaining Ring, Studs, Nuts:

Stainless steel

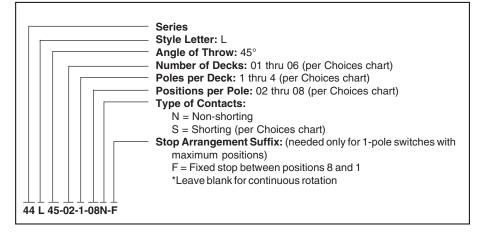
Detent Balls: Steel, nickel-plated

**Detent Springs:** Tinned music wire **Rotor Contact, and Stator (Base)** 

Contacts: Silver alloy

Common Plate, and Common Terminal: Brass, 300µ inch, (7.6 µm) silver plate Base Terminals: Brass, tin plated

#### ORDERING INFORMATION



Available from your local Grayhill Distributor. For prices and discounts, contact a local Sales Office, an authorized local Distributor or Grayhill.