Vishay Dale

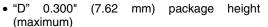


Thick Film Capacitor Networks, Single-In-Line, Conformal Coated SIP



FEATURES

- Isolated and bussed schematics available
- X7R and C0G capacitors available
- · Multiple isolated capacitors
- Multiple capacitors, common ground
- Custom design capability





• Compliant to RoHS directive 2002/95/EC

• Halogen-free according to IEC 61249-2-21 definition

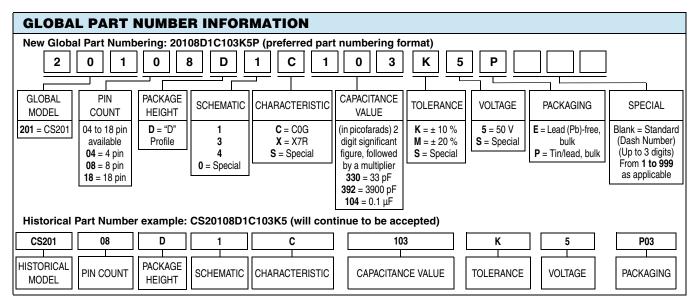
				•	•			
STANDARD ELECTRICAL SPECIFICATIONS								
VISHAY DALE	PROFILE	SCHEMATIC	CAPACITANCE RANGE		CAPACITANCE TOLERANCE	CAPACITANCE VOLTAGE		
MODEL			C0G ⁽¹⁾	X7R	(- 55 °C to + 125 °C) ± %	at 85 °C V _{DC}		
CS201	D	1	33 pF to 3900 pF	470 pF to 0.1 μF	10, 20	50		
CS201	D	3	33 pF to 3900 pF	470 pF to 0.1 μF	10, 20	50		
CS201	D	4	33 pF to 3900 pF	470 pF to 0.1 μF	10, 20	50		

Note

⁽¹⁾ C0G capacitors may be substituted for X7R capacitors

TECHNICAL SPECIFICATIONS						
PARAMETER	UNIT	CS201				
PANAMETEN	UNIT	COG	X7R			
Temperature Coefficient (- 55 °C to +125 °C)	ppm/°C or %	± 30 ppm/°C	± 15 %			
Dissipation Factor (Maximum)	± %	0.15	2.5			

MECHANICAL SPECIFICATIONS						
Marking Resistance to Solvents	Permanency testing per MIL-STD-202, method 215					
Solderability	Per MIL-STD-202, method 208E					
Body	High alumina, epoxy coated (flammability UL 94 V-0)					
Terminals	Phosphorus-bronze, solder plated					
Marking	Pin #1 identifier, DALE or D, part numbe (abbreviated as space allows), date cod					



^{*} Pb containing terminations are not RoHS compliant, exemptions may apply

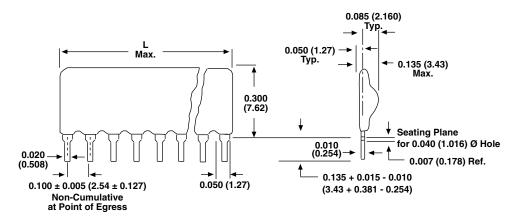
Document Number: 31522 Revision: 14-Jan-10



Thick Film Capacitor Networks, Single-In-Line, Conformal Coated SIP

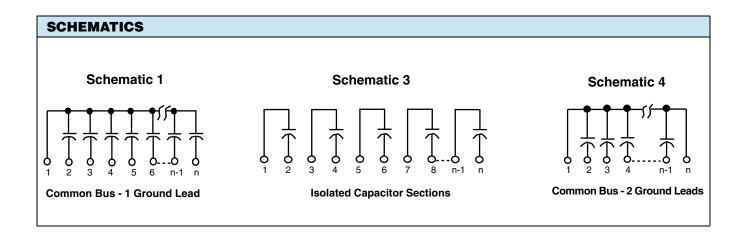
Vishay Dale

DIMENSIONS in inches (millimeters)



Pin #1 is extreme left-hand terminal on side with marking.

NUMBER OF PINS	L MAXIMUM	NUMBER OF PINS	L MAXIMUM	NUMBER OF PINS	L MAXIMUM
4 pin	0.400 (10.16)	9 pin	0.900 (22.86)	14 pin	1.400 (35.56)
5 pin	0.500 (12.70)	10 pin	1.000 (25.40)	15 pin	1.500 (38.10)
6 pin	0.600 (15.24)	11 pin	1.100 (27.94)	16 pin	1.600 (40.64)
7 pin	0.700 (17.78)	12 pin	1.200 (30.48)	17 pin	1.700 (43.18)
8 pin	0.800 (20.32)	13 pin	1.300 (33.02)	18 pin	1.800 (45.72)



Legal Disclaimer Notice



Vishay

Disclaimer

ALL PRODUCT, PRODUCT SPECIFICATIONS AND DATA ARE SUBJECT TO CHANGE WITHOUT NOTICE TO IMPROVE RELIABILITY, FUNCTION OR DESIGN OR OTHERWISE.

Vishay Intertechnology, Inc., its affiliates, agents, and employees, and all persons acting on its or their behalf (collectively, "Vishay"), disclaim any and all liability for any errors, inaccuracies or incompleteness contained in any datasheet or in any other disclosure relating to any product.

Vishay makes no warranty, representation or guarantee regarding the suitability of the products for any particular purpose or the continuing production of any product. To the maximum extent permitted by applicable law, Vishay disclaims (i) any and all liability arising out of the application or use of any product, (ii) any and all liability, including without limitation special, consequential or incidental damages, and (iii) any and all implied warranties, including warranties of fitness for particular purpose, non-infringement and merchantability.

Statements regarding the suitability of products for certain types of applications are based on Vishay's knowledge of typical requirements that are often placed on Vishay products in generic applications. Such statements are not binding statements about the suitability of products for a particular application. It is the customer's responsibility to validate that a particular product with the properties described in the product specification is suitable for use in a particular application. Parameters provided in datasheets and/or specifications may vary in different applications and performance may vary over time. All operating parameters, including typical parameters, must be validated for each customer application by the customer's technical experts. Product specifications do not expand or otherwise modify Vishay's terms and conditions of purchase, including but not limited to the warranty expressed therein.

Except as expressly indicated in writing, Vishay products are not designed for use in medical, life-saving, or life-sustaining applications or for any other application in which the failure of the Vishay product could result in personal injury or death. Customers using or selling Vishay products not expressly indicated for use in such applications do so at their own risk and agree to fully indemnify and hold Vishay and its distributors harmless from and against any and all claims, liabilities, expenses and damages arising or resulting in connection with such use or sale, including attorneys fees, even if such claim alleges that Vishay or its distributor was negligent regarding the design or manufacture of the part. Please contact authorized Vishay personnel to obtain written terms and conditions regarding products designed for such applications.

No license, express or implied, by estoppel or otherwise, to any intellectual property rights is granted by this document or by any conduct of Vishay. Product names and markings noted herein may be trademarks of their respective owners.

Document Number: 91000 www.vishay.com
Revision: 11-Mar-11 1